

City of Austin Financial Forecast

General Fund

DRAFT

May 2011



Today's Presentation

Financial Forecast – General Fund

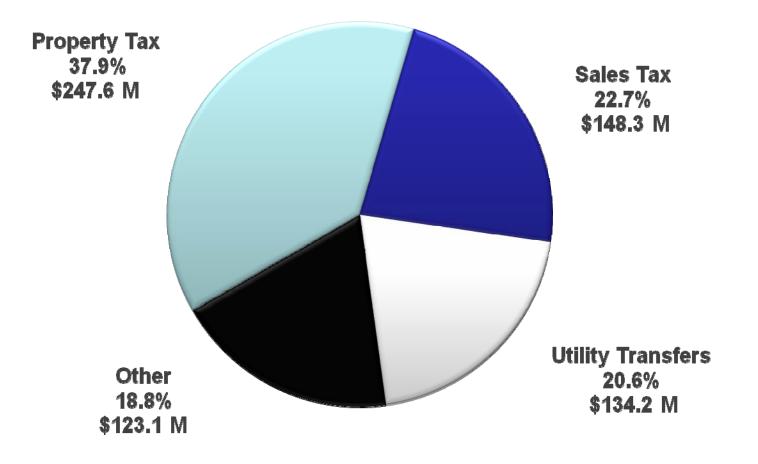
- revenue
- expenditures
- 2012 cost drivers

Other Factors

- revenue uncertainty
- unmet service demands
- > Budget Timeline & Next Steps



FY 2011 Estimated General Fund Revenue \$653.2 Million





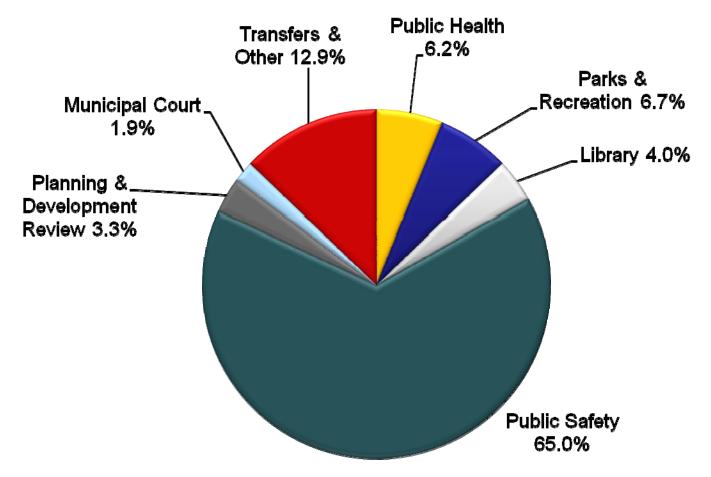
Projected New Revenue

Category	Projected Increase (from 2011 budget)	Growth Rate
Property Tax	23.9 m	9.7%
Sales Tax	4.4 m	3.0%
Utility Transfer	0.6 m	0.5%
Other Revenue	4.9 m	4.0%
Total New Revenue	33.8 m	5.2%

- property tax rate 3 cent increase assumed for FY 2012
- \circ sales tax YTD growth = 3.4%
- utility transfer policies electric 9.1%; water 8.2%
- o other revenue largest increases due to extended hours of downtown parking and higher EMS collections



Fiscal Year 2011 Amended Budget – \$651.6 Million



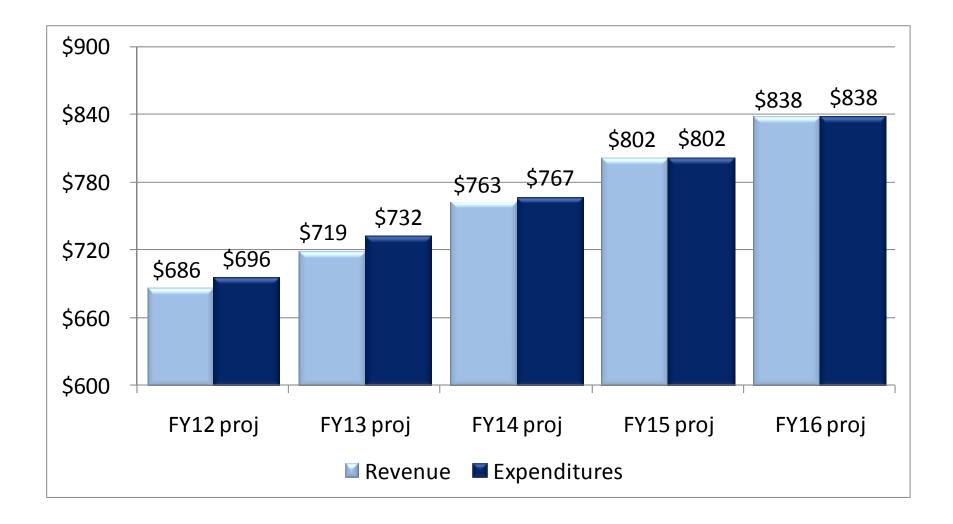


FY 2012 Cost Drivers

<u>Category</u>	<u>Estimated</u> Increases	Justification
Uniformed Personnel	\$22.5	 * police, fire & EMS contracts / provisions * police & fire step / longevity * 2.0 officers per 1000 - police * annualized costs of positions added FY 2011 * health insurance
Non-Uniformed Personnel	\$9.6	 * civilian wage adjustments * supplemental pension funding * implementation of live outcomes/no kill plan * health insurance
Other Departmental Costs	\$4.5	 * outside contract increases * opening of new animal care facility * fleet fuel and maintenance * implementation of dvv project * other miscellaneous commodities
Transfers / Other Requirements	\$7.4	 * support services fund * communication & technology * supplemental retirement * economic incentives * new central library book budget
Totals	\$44.0	



Revenue to Expenditures





S.B. 720 – caps growth in O&M tax rate at 5%

- exceptions for public safety
- potential impact: \$9.2 million
- H.B. 1 reduces cities share of mixed beverage tax
 o estimated impact: \$1.4 million
- State and Federal budget deficits create uncertainty at the local level – potential loss of State and Federal grant funds
 - CDBG FY 2011 allocation = \$8.2 million
 - CSBG FY 2011 allocation = \$0.9 million
 - Loan Star Libraries FY 2011 allocation = \$0.3 million
- Will continue to monitor and report back to Council as more information becomes available



Other Factors – Unmet Service Demands

Department requests total \$15 million and 165 FTEs

Highlights include:

- maintenance of parks and park facilities
- operations of the animal services center
- enhanced security at City parks and libraries
- police department support staffing
- inspections of fire personal protective equipment
- fire prevention activities
- 911 call takers
- emergency medical services downtown demand unit
- staffing needs related to an increasing Municipal Court workload
- staffing of the one stop shop



May 11	Menu of Potential Budget Reductions
May-June	City Council Budget Work Sessions
May-June	Boards and Commissions Budget Meetings schedule at www.austinTexas.gov/finance
May-June	Online Input and Budget Development
July 27	Proposed Budget Presented to City Council
August 17, 24	Budget Work Sessions
August 25/Sept 1	Budget & Tax Rate Hearings
September 12-14	Budget & Tax Rate Adoption



Questions / Comments

more information available at: www.AustinTexas.gov/finance

11