### **City of Austin**

Economic Outlook & Financial Forecast Presentations

Parks and Recreation Department Public Budget Meeting Parks and Recreation Board

May 22, 2012



## FY 2013 Budget Process

# Ongoing commitment to transparency and stakeholder engagement.

Detailed reports published early in the process

- citizen survey October 2011
- horizon issues update March 2012
- annual performance report and city dashboard March 2012
- unmet service demands report April 2012
- menu of potential budget reductions May 2012
- report on outcomes of community engagement June 2012
- proposed budget document August 2012
- all reports available at <u>www.austintexas.gov/finance</u>

> 33-hours scheduled for Council discussion and input

- city council policy retreat Feb 29
- financial forecast work sessions April 18, May 2, 9
- proposed budget work sessions August 1, 15, 22



## FY 2013 Budget Process

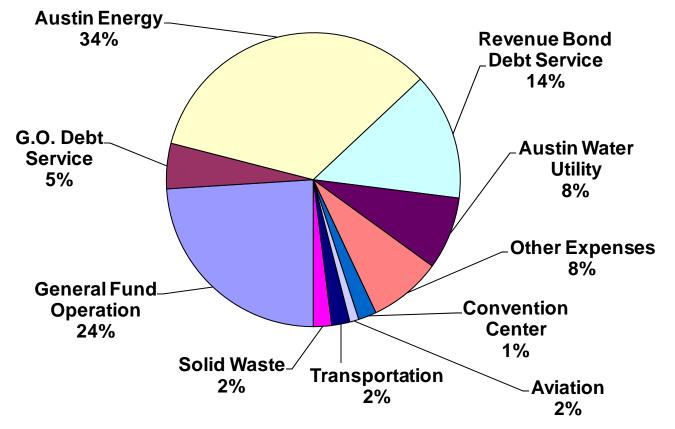
# Ongoing commitment to transparency and stakeholder engagement.

- Multiple opportunities for public involvement
  - 15 public budget meetings May and June
  - public hearings on budget, tax rate, and utility rates August 23, 30
  - online speakupaustin! community forum for ranking of unmet needs and potential cuts
  - <u>new</u> online budget priority setting application
  - <u>new</u> online public question and answer process
  - <u>www.austintexas.gov/finance</u>
- Goal is an inclusive, transparent and data-driven approach to making budget recommendations



### **All Funds Budget**

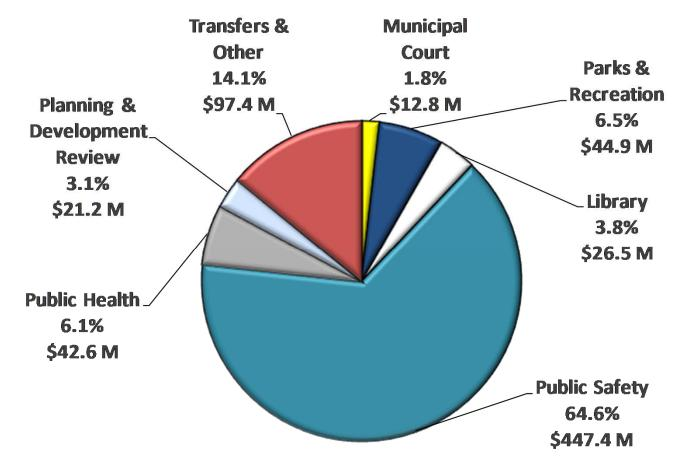






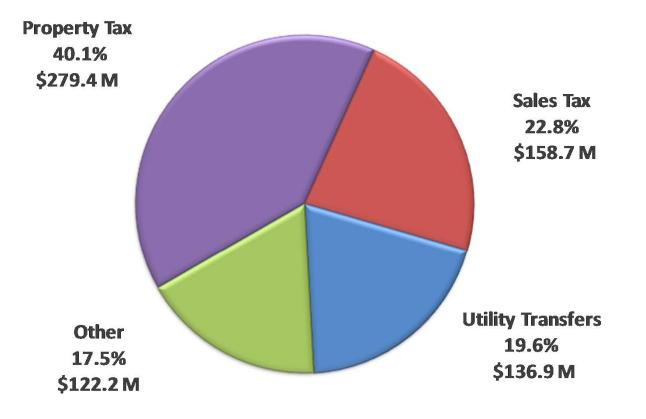
### **General Fund – Uses of Funds**

#### Fiscal Year 2012 Amended Budget – \$692.8 Million





#### FY 2012 Estimated General Fund Revenue \$697.2 Million





### **Projected New Revenue**

Category	FY 2012 Amended Budget	FY 2013 Projected Budget	Change
Property Tax	279.4 m	313.3 m	33.9 m
Sales Tax	152.7 m	163.4 m	10.7 m
Utility Transfer	139.2 m	140.0 m	0.8 m
Other Revenue	121.6 m	121.9 m	0.3 m
Total New Revenue	692.8 m	738.5 m	45.7 m

- property tax rate 1.8 cent increase assumed for FY 2013
- $\circ$  sales tax YTD growth = 7.3%; 3% projected for FY 2013
- utility transfer policies electric 9.1%; water 8.2%
- o ther revenue development revenue, franchise fees, fines, charges for service and interest



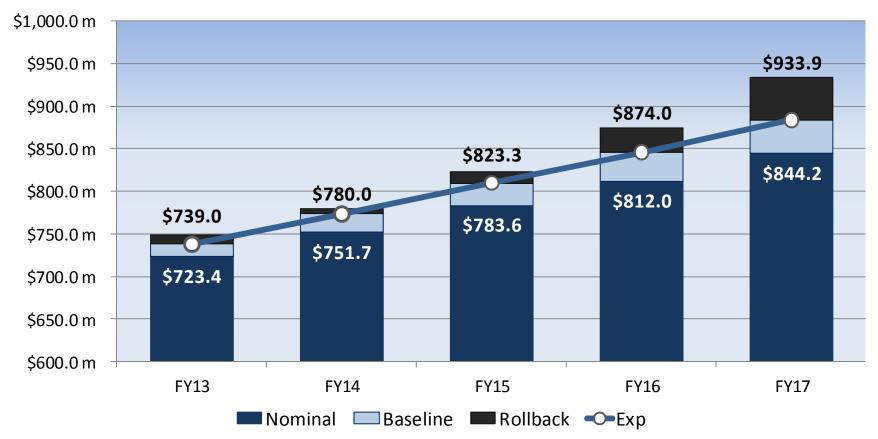
### FY 2013 Cost Drivers

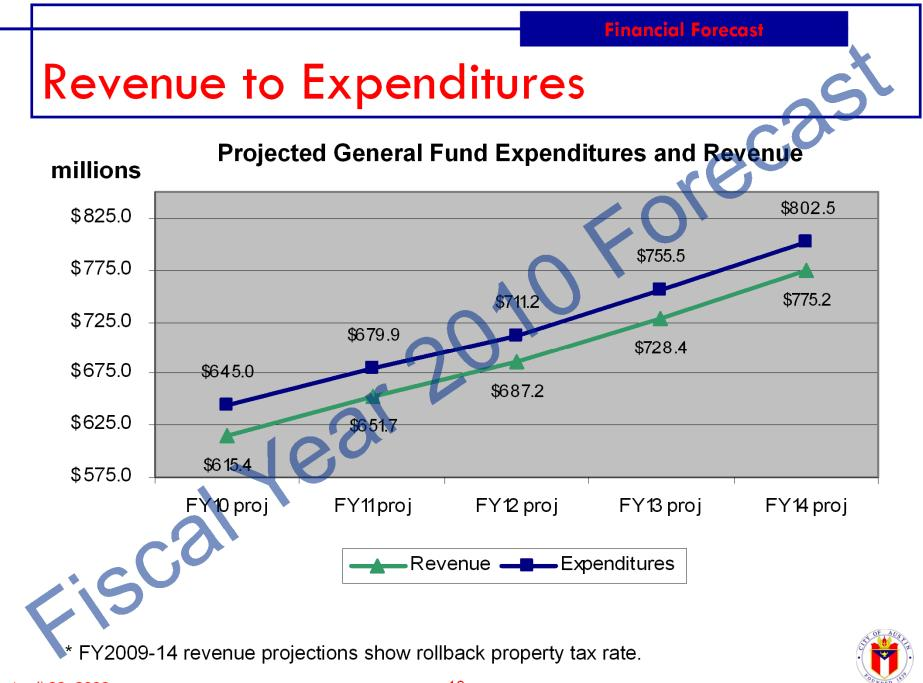
<u>Category</u>	<u>Estimated</u> Increases	Justification
Uniformed Personnel	\$20.4	<ul> <li>* police, fire &amp; EMS contracts / provisions</li> <li>* police &amp; fire step / longevity</li> <li>* 2.0 officers per 1000 - police</li> <li>* 4-person staffing - fire</li> <li>* overtime</li> <li>* annualized costs of positions added in FY 2012</li> <li>* health insurance</li> </ul>
Non-Uniformed Personnel	\$10.7	<ul> <li>* civilian wage adjustments</li> <li>* pension funding</li> <li>* health insurance</li> <li>* positions related to Asian American Resource Center &amp; Genealogy Center at Carver Museum</li> </ul>
Other Departmental Costs	\$3.4	<ul> <li>* outside contract increases</li> <li>* facility openings</li> <li>* ATCIC funding</li> <li>* fleet fuel and maintenance</li> <li>* personal protective equipment inspections - fire</li> </ul>
Transfers / Other Requirements	\$11.2	<ul> <li>* workers compensation, accrued payroll, liability reserve</li> <li>* support services fund</li> <li>* communication &amp; technology management</li> <li>* economic incentive reserve fund</li> <li>* reduced transfer to transportation fund &amp; code compliance</li> </ul>
Totals	\$45.7	



### **Forecast Scenarios**

#### **Projected Baseline Expenditures vs. Revenues**





April 22, 2009



# **Cost Containment Strategies**

### Previous three budget cycles:

- renegotiated labor contracts
- eliminated FY 2010 wage increases and delayed market studies
- eliminated 178 non-essential vacant positions
- implemented a 2<sup>nd</sup> tier (lower cost) pension plan for new hires
- reduced APD overtime budget by \$1 million
- cut or eliminated various non-essential services including library and pool hours, supervised playground sites and the Trail of Lights

### FY 2013 cost containment strategies

- reviewing cost estimates for employee health insurance, pay & benefits and workers' compensation
- \$2.8 million menu of potential budget reductions
- no layoffs
- no impacts to front-line public safety services
- also monitoring revenues particularly sales tax and development



## **Unmet Service Demands**

Department requests total \$24.6 million and 222 positions

### Highlights include:

- funding to offset reduction in CDBG/HOME grants
- funding for expiring grant positions in health & human services
- 911 call takers and additional communications support staff
- additional staffing for the one stop shop
- maintenance of parks and park facilities
- animal services center staffing
- library services staffing
- fire prevention activities
- support services staffing for public safety departments
- emergency medical services demand units



### Major Rate & Fee Changes

# Estimated fiscal impact of proposed rate and fee changes on "typical" residential rate payer:

	2012 Monthly Rate	2013 Projected Rate	Monthly Dollar Change	Typical rate payer defined as:
Austin Energy	\$91.62	\$96.83	\$5.21	Based on average monthly residential customer usage of 1,000 Kwh
Austin Water Utility	\$72.67	\$76.97	\$4.30	The monthly average usage for a residential customer is 7,727 gallons of water and 4,699 gallons of wastewater
Austin Resource Recovery	\$18.75	\$20.52	\$1.77	A typical ARR residential customer uses a 64 gallon cart.
Transportation User Fee	\$7.29	\$8.02	\$0.73	per single-family home
Drainage Utility Fee	\$7.75	\$8.35	\$0.60	per single-family home
Clean Community Fee	\$5.00	\$6.10	\$1.10	per single-family home
Property Tax Bill	\$73.06	\$75.85	\$2.79	median priced home of \$182,228
Total	\$276.14	\$292.64	\$16.50	average projected increase of 6.0%



# **Budget Timeline & Next Steps**

Feb 29	Council Retreat
April 18, May 2, 9	Department Forecast Presentations
May 18	Publication of Revised Menu of Potential Budget Reductions
May - June	Public Engagement and Budget Development
August 1	Proposed Budget Presented to City Council
August 15, 22	Budget Work Sessions
August 23, 30	Budget, Tax Rate and Utility Rate Public Hearings
September 10-12	Adoption of Budget & Tax Rate



### **Questions / Comments**

more information available at: www.austintexas.gov/finance