## R ER 5 P D) R

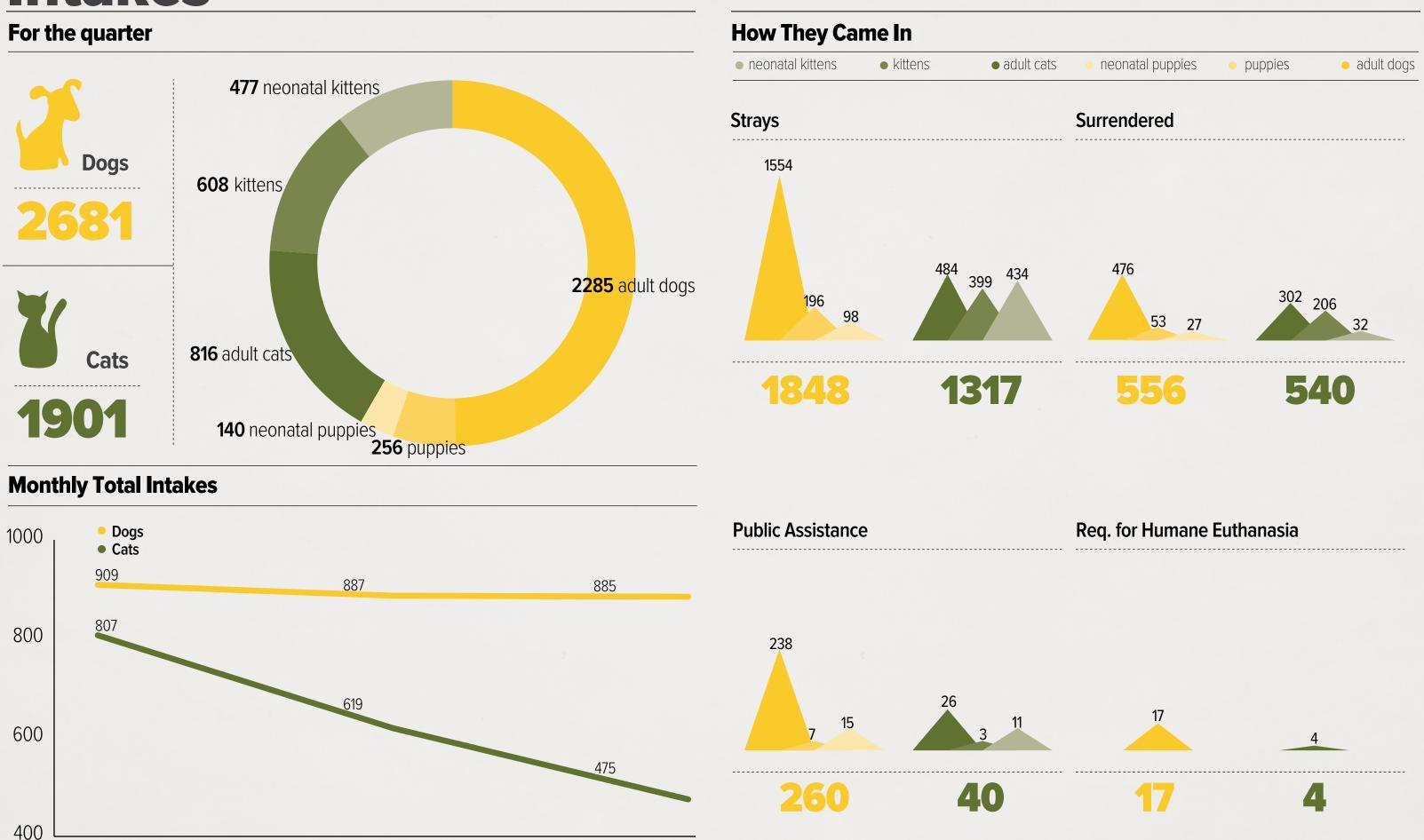
October 2012 - December 2012

# 2 Contents 2 Intakes 4 Live Outcomes

## Total Outcomes Spay/Neuter Achievements

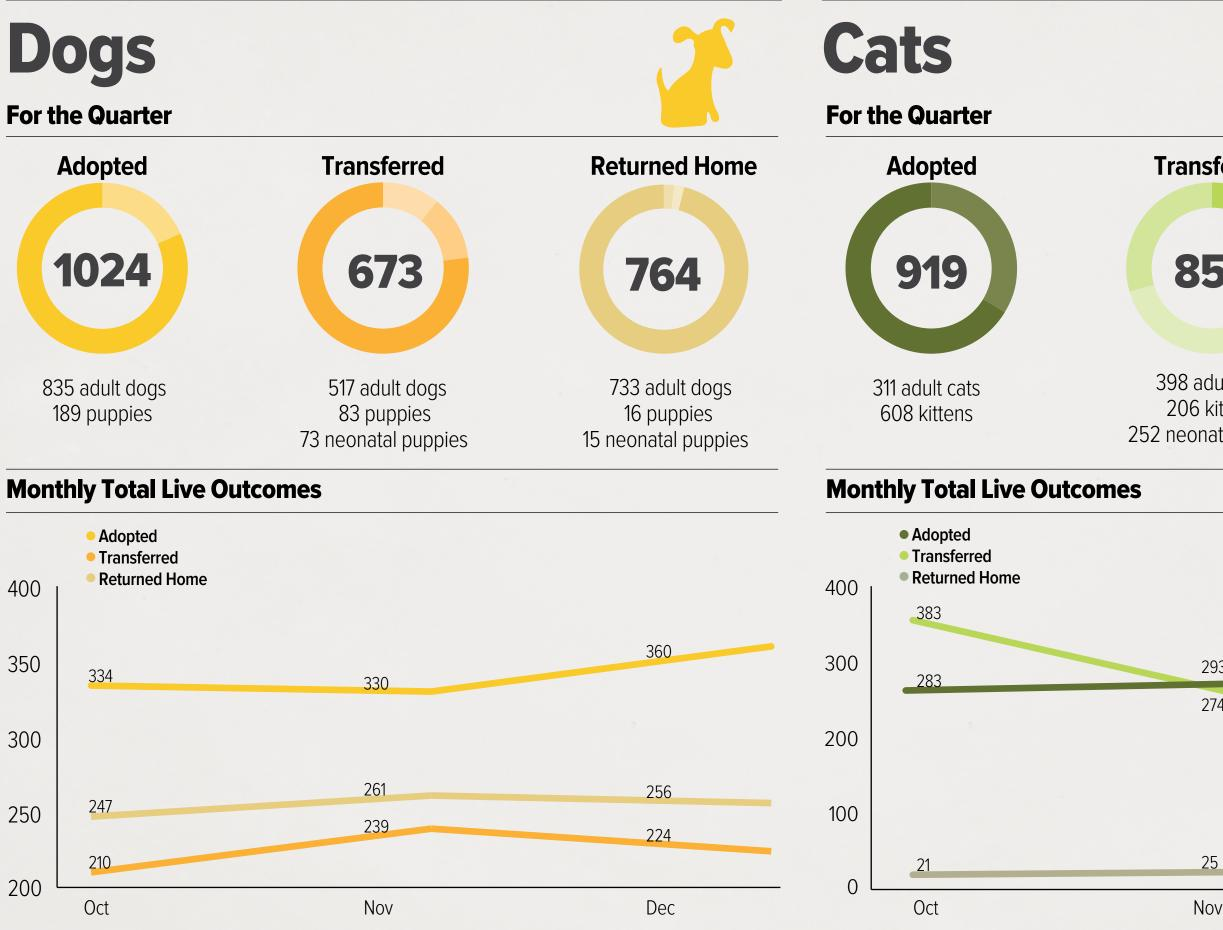
October 2012 - December 2012

### Intakes



Oct Nov Dec

## **Live Outcomes**



	V
ansferred	<b>Returned Home</b>
856	73
8 adult cats 06 kittens eonatal kittens	69 adult cats 3 kittens 1 neonatal kitten
293	343
274	199
25	27
Nov	Dec

#### **Total Outcomes**

FY 2013 Qtr. 1 Outcomes (Oct - Dec 2012)

#### **Total Live Outcome Rate: 91.06%**

Adopted		
Dogs	1024	
Cats	919	
Total		1943
Transferred		
Dogs	673	
Cats	856	
Total		1529
Returned Home		
Dogs	764	
Cats	73	
Total		837
Humanely Euthanized		4309
Dogs	234	
Cats	189	
Total		423
		4732
Passed Away	<b>4309</b> / <b>4732</b> = 9	91.06%
Dogs	13	
Cats	30	
	43	

#### Details

With a precipitous decline in neonatal feline intakes during FY 2013 Qtr. 1, combined with a successful quarter for feline adoptions (919 cats were adopted in FY 2013 Qtr. 1, which is 204 more feline adoptions than FY 2012 Qtr. 1), the Center was able to more easily manage the amount of felines housed at the shelter and in foster homes.

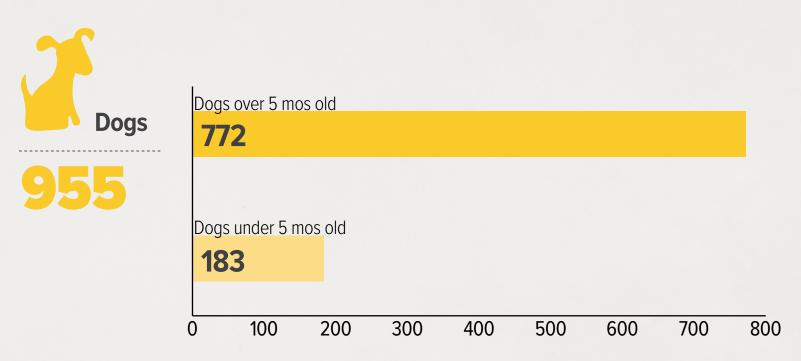
The Center's rescue partners provided significant assistance during the quarter as well: 1,529 companion animals were transferred during the quarter. Canine transfers were higher in Qtr. 1 FY 2013 (673) than in the same quarter last year (538).

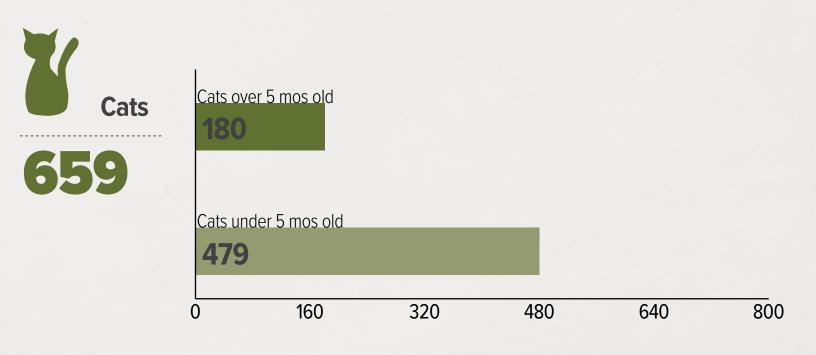
More canines were also returned home in Qtr 1. FY 2013 (764) than in Qtr 1. FY 2012 (716).

Collectively, these measures helped assure a live outcome rate of 91% for the quarter.

## **Spay / Neuter Surgeries**

#### Dogs and Cats Spayed or Neutered Qtr. 1 FY 2013 (Oct - Dec 2012)







FY 2013 Qtr. 1



179 feral/free-roaming cats spay/neutered and returned





web / austinanimalcenter.org facebook / austinanimalservices twitter / @austinanimals email / animal.customerservice @austintexas.gov

