

Demograp	
	RVICES CUSTON
Contact Information Cont Phones: S12-999-8061 (Mobile) be confidential; no messages bioccaralignmilicom do not contact; be confidential; no messages Residence: as of 3/1/2013 701 Vargas Road Austim, ITX 78741 Countyr, Riverside Geog Area/HSDA: 4815-Austin Countyr, Riverside Geog Area/HSDA: 4815-Austin Contact Information	Contact by mail: No Be confidential Mailing Address: 701 Vargas Road Austin, TX 78741 County: Riverside Geog Arca/HSDA: San Diego - Central Emergency: Nobi Jones 7201 Levander Loop Austin, TX 78702 Phone 1: 512-472-111 Phone 2: be confidential; no messages
11 Use of ARIES Data in HIVPC Annual Utilization Reports	July 30, 2013

Demographics	
Demographies	
CAMPLES BLIGBILITY PROGRAMS MEDICAL MEDICATIONS RELY CARE PLAN CASE NOTES SERVICES CUSTOM	
CONTACT DEMOGRAPHIC LIVING ACENCY DHFO DETAIL STUATION SPECIFICS	
Joe N Brown	
Identifiers 🗧 Edit	
Gender: Male Birth date: 9/17/1963 (49 years old) ARIES ID: 100050673	
Demographics 🐔 Edit	
AKA: Jolo SSN: 999-77-2121 Hispanic: No Race: 1) Block 2) 3) Marital Status: Single Sexual Orientation: Heterosexual Education Level: Trade/Technical Veteran: No Primary language: English Secondary Language: Place of Death: Special needs: Notes:	
12 Use of ARIES Data in HIVPC Annual Utilization Reports	July 30, 2013


	Agency	Enrollment	
	COMPOSE CONTACT DEPOSEMENT LITTING ARCHIVE CONTACT DEPOSEMENT LITTING ARCHIVE DOEN Brown Agency Specifics Edit Share Data: Yes Agency Name: Clear View Mission Agency Status: Active as of 3/4/2010 Reason for Status Change: Agency Enrollment Date: 3/4/2010 Referral: Client 101: 1221-A Client 102: 1221-A Client 102: 1221-A Client 102: 1221-A Client 102: 1221-A	CARE PLAN CASE NOTES SERVICES CUSTOM	
	Enrolled at		
	Agency Name Clear View Mission	Agency Status Active as of 3/4/2010	
13	Use of ARIES Data in HIVPC Annual Utilization Re	eports	July 30, 2013

Medical Medical Care: Federally qualified health center/hospital Provider and Last Visit Date: David Powell: Primary Medical Care: Federally qualified health center/hospital Provider and Last Visit Date: David Powell: Primary HTV Care: Federally qualified health center/hospital Provider and Last Visit Date: David Powell: Provider and Last Visit Date: David Powell: CDC Disease Stage: CDC-Defined AIDS, from Medical Record Acuty: Austin TCA Nor-medical, Raw Score 1 Level 1 (Other), dated 6/18/2013 Medically unable to work: Current Weight: Basic Medical Basic Medical Record in Travis TX) Vaer First Tested HIV+1: 2008 Partner Notification Offered:	CASE NOTES SERVICES CUSTOM
DBMC: GRAMMER:         REGISTANT         PROGRAMS         MEDICAL         MEDICAL	
MEDICAL         OBJORN           Joe N Brown         Basic Medical Care: Federally qualified health center/hospital           Primary Medical Care: Federally qualified health center/hospital           Provider and Last Visit Date: David Powell;           Primary HIV Care: Federally qualified health center/hospital           Provider and Last Visit Date: David Powell;           CDC Disease Stage: CDC-Defined AIDS, from Medical Record           Aculty: Austin TGA Non-medical, Raw Score 1 Level 1 (Other), dated 6/18/2013           Medically unable to work:           Current Weight:           Usual weight:           AIDS Diagnosis: 8/4/2007 (per Medical Record in Travis TX)           Year First Tested HIV+: 2000	
MEDICA         Op/CHANNEY           Joe N Brown         Basic Medical Care: Federally qualified health center/hospital           Privary Medical Care: Federally qualified health center/hospital           Provider and Last Visit Date: David Powell;           Privary HIV Care: Federally qualified health center/hospital           Provider and Last Visit Date: David Powell;           CDC Disease Stage: CDC-Defined AIDS, from Medical Record           Acuity: Austin TGA Non-medical, Raw Score 1 Level 1 (Other), dated 6/18/2013           Medically unable to work:           Current Weight:           Jusal weight:           AIDS Diagnosis: 8/4/2007 (per Medical Record in Travis TX)           Year First Tested HIV+1: 2000	
MODEA         Op/Operative           Joe N Brown         Basic Medical Care: Federally qualified health center/hospital           Primary Medical Care: Federally qualified health center/hospital           Provider and Last Visit Date: David Powell;           Primary HIV Care: Federally qualified health center/hospital           Provider and Last Visit Date: David Powell;           OC Disease Stage: CDC-Defined AIDS, from Medical Record           Acuity: Austin TGA Non-medical, Raw Score 1 Level 1 (Other), dated 6/18/2013           Medically unable to work:           Current Weight:           Jusal weight:           AIDS Diagnosis: 8/4/2007 (per Medical Record in Travis TX)           Year First Tested HIV+1: 2000	
Metric         Metric         Op/orthin           Joe N Brown         Basic Medical Edit           Primary Medical Care: Federally qualified health center/hospital           Provider and Last Visit Date: David Powell;           Primary HIV Care: Federally qualified health center/hospital           Provider and Last Visit Date: David Powell;           Objectses Stage: CDC-Defined AIDS, from Medical Record           Acuity: Austin TGA Non-medical, Raw Score 1 Level 1 (Other), dated 6/18/2013           Medically unable to work:           Current Weight:           Jusual weight:           AIDS Diagnosis: 8/4/2007 (per Medical Record in Travis TX)           Year First Tested HIV+: 2000	LOSE ROLES DERVICES DATA
Joe N Brown Basic Medical Care: Federally qualified health center/hospital Primary Medical Care: Federally qualified health center/hospital Provider and Last Visit Date: David Powell; Primary NIV Care: Federally qualified health center/hospital Provider and Last Visit Date: David Powell; CDC Disease Stage: CDC-Defined ALDS, from Medical Record Acuity: Austin TGA Non-medical, Raw Score 1 Level 1 (Other), dated 6/18/2013 Medically unable to work: Current Weight: Usual weight: ALDS Diagnossis: 8/4/2007 (per Medical Record in Travis TX) Year First Fested HIV+: 2000	
Basic Medical Edit         Primary Medical Care: Federally qualified health center/hospital         Provider and Last Visit Date: David Powell;         Primary HV Care: Federally qualified health center/hospital         Provider and Last Visit Date: David Powell;         CDC Disease Stage: CDC-Defined AlDs, from Medical Record         Aculty: Austin TGA Non-medical, Raw Score 1 Level 1 (Other), dated 6/18/2013         Medically unable to work:         Current Weight:         Usual weight:         AISD Diagnosis: 8/4/2007 (per Medical Record in Travis TX)         Year First Tested HIV+: 2000	
Primary Medical Care: Federally qualified health center/hospital Provider and Last Visit Date: David Powell; Primary HIV Care: Federally qualified health center/hospital Provider and Last Visit Date: David Powell; CDC Disease Stage: CDC-Defined AIDS, from Medical Record Acuity: Austin TGA Non-medical, Raw Score 1 Level 1 (Other), dated 6/18/2013 Medically unable to work: Current Weight: Usual weight: AIDS Diagnosis: 8/4/2007 (per Medical Record in Travis TX) Year First Tested HIV+: 2000	
Provider and Last Visit Date: David Powell; Primary HIV Care: Federally qualified health center/hospital Provider and Last Visit Date: David Powell; CDC Disease Stage: CDC-Defined AIDS, from Medical Record Acuity: Austin TGA Non-medical, Raw Score 1 Level 1 (Other), dated 6/18/2013 Medically unable to work: Current Weight: Usual weight: AIDS Diagnosis: 8/4/2007 (per Medical Record in Travis TX) Year First Tested HIV+: 2000	
Provider and Last Visit Date: David Powell; Primary HIV Care: Federally qualified health center/hospital Provider and Last Visit Date: David Powell; CDC Disease Stage: CDC-Defined AIDS, from Medical Record Acuity: Austin TGA Non-medical, Raw Score 1 Level 1 (Other), dated 6/18/2013 Medically unable to work: Current Weight: Usual weight: AIDS Diagnosis: 8/4/2007 (per Medical Record in Travis TX) Year First Tested HIV+: 2000	
Provider and Last Visit Date: David Powell; CDC Disease Stage: CDC-Defined AIDS, from Medical Record Acuity: Austin TGA Non-medical, Raw Score 1 Level 1 (Other), dated 6/18/2013 Medically unable to work: Current Weight: Usual weight: AIDS Diagnosis: 8/4/2007 (per Medical Record in Travis TX) Year First Tested HIV+: 2000	
CDC Disease Stage: CDC-Defined AIDS, from Medical Record Acuity: Austin TGA Non-medical, Raw Score 1 Level 1 (Other), dated 6/18/2013 Medically unable to work: Current Weight: Usual weight: AIDS Diagnosis: 8/4/2007 (per Medical Record in Travis TX) Year First Tested HIV+: 2000	
Acuity: Austin TGA Non-medical, Raw Score 1 Level 1 (Other), dated 6/18/2013 Medically unable to work: Current Weight: Usual weight: AIDS Diagnosis: 8/4/2007 (per Medical Record in Travis TX) Year First Tested HIV+: 2000	
Medically unable to work: Current Weight: Usual weight: AIDS Diagnosis: 8/4/2007 (per Medical Record in Travis TX) Year First Tested HIV+: 2000	
Current Weight: Usual weight: AIDS Diagnosis: 8/4/2007 (per Medical Record in Travis TX) Year First Tested HIV+: 2000	
AIDS Diagnosis: 8/4/2007 (per Medical Record in Travis TX) Year First Tested HIV+: 2000	
Year First Tested HIV+: 2000	
# Partners to be notified by client:	
# Partners to be notified by health dept.:	
Date health dept. notified: Other Chronic Medical Conditions:	
AIDS Condition Diagnosed	nosed
CD4 Count less than 200 or CD4 Percent less than 14 8/24/2007	

DEMO- RAPHICS ELIGIBILITY PROC						
DEMO- RAPHICS ELIGIBILITY PROC						
RAPHICS		ATIONS ASSESSMENTS CARE PLAN CASE	NOTES SERVICES CUSTOM			
		ATTONS ASSESSMENTS CARE PLAN CASE	NOTES SERVICES DATA			
BASIC HEDICAL HEDICAL HISTORY	OB/GYN B PREGNANCY					
Joe N Brown						
dedical History Edit	Flowsheet					
dost recent CD4: 500 as						
owest CD4: 300 as of 1/						
lost recent Viral Load: 1						
lighest Viral Load: 10 as		CR Ultrasensitive				
<b>FB Test Medically Indicat</b>						
	eu: tes 1/1/2013					
TB PPD Skin Test:	eu: tes 1/1/2013					
MDR: No	ed: tes 1/1/2013					
MDR: No IGRA: 1/1/2013, Negative Chest X-Ray:	ed: tes 1/1/2013					
MDR: No GRA: 1/1/2013, Negative	eu: res 1/1/2013					
MDR: No IGRA: 1/1/2013, Negative Chest X-Ray:	Test Date	Diagnosis	Lab Value	Tx Ind?	Treat Date	Outcome
MDR: No (GRA: 1/1/2013, Negative Chest X-Ray: (B Treatment:		Diagnosis Positive diagnostic test	Lab Value	Tx Ind? Yes	<b>Treat Date</b> 3/1/2013	Outcome
MDR: No IGRA: 1/1/2013, Negative Chest X-Ray: IB Treatment: STI/Hep	Test Date	-	Lab Value	12.100.000.0012		Outcome
MDR: No GGRA: 1/1/2013, Negative Chest X-Ray: IB Treatment: STI/Hep Syphilis	Test Date 2/28/2013	Positive diagnostic test	Lab Value	Yes		Outcome
IDR: No IGRA: 1/1/2013, Negative Chest X-Ray: IB Treatment: STI1/Hep Syphilis Syphilis	Test Date 2/28/2013 2/1/2012 2/1/2012	Positive diagnostic test Negative diagnostic test Negative diagnostic test	Lab Value Date Immunized	Yes No		Outcome
MOR: NO IGRA: 1/1/2013, Negative Chest X-Ray: IB Treatment: STI/Hep Syphils Syphils Hepatitis C	Test Date 2/28/2013 2/1/2012 2/1/2012	Positive diagnostic test Negative diagnostic test		Yes No		Outcome
4DR: No GRA: 1/1/2013, Negative Chest X-Ray: IB Treatment: STI/Hep Syphils Syphils Hepatits C Immunization	Test Date 2/28/2013 2/1/2012 2/1/2012 Is not m	Positive diagnostic test Negative diagnostic test Negative diagnostic test	Date Immunized	Yes No		Outcome

DEMO- GRAPHICS ELIGIB	ILITY PROGRAMS MEDICAL	REDICATIONS RISK & CARE PLAN CASE N	OTES SERVICES CUSTON		
Joe N Bro	wn				
Services New		Date 💌 📰	and 🔤 Staff	×	
		Program Secondary	Primary     Subservice	×	Search
Date	Staff	Category	Subservice	UOS	Total
5/1/2013	Cynthia Manor		t (non-medical) > Case Management (non-medical)	033721	1600.00
4/1/2013	Cynthia Manor	Ryan White > Case Managemen Management (non-medical)	t (non-medical) > Case Management (non-medical)	> Case 1.00 15 Minutes @ \$10.00	\$10.0
3/1/2013	Cynthia Manor	Ryan White > Case Managemen Management (non-medical)	t (non-medical) > Case Management (non-medical)	> Case 1.00 15 Minutes () \$10.00	\$10.0

	Services	
Client E	brown, Joe	
Staff * [	Vanor, Cynthia 💌	Site
Date of Service *	5/1/2013	Days to Next Service
Contract Name *		Created Date
Program * [		
	Case Management (non-medical)	
	Case Management (non-medical) 💙	
Agency Subservice * Units of Service *	Case Management (non-medical)  .00  .00  .00  .00  .00  .00  .00  .0	00 Total
Client Payment		lotal
	CARE/HIPP Co-Payment *	
Service Notes		
	<mark>Save</mark> ) Cancel Deactivate	
17 Use of ARIES Data in 1	HIVPC Annual Utilization Reports	July 30, 2013

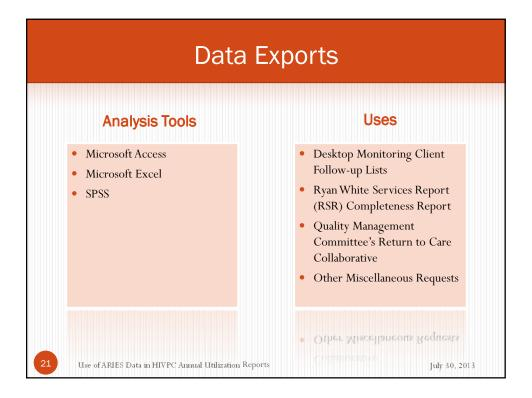


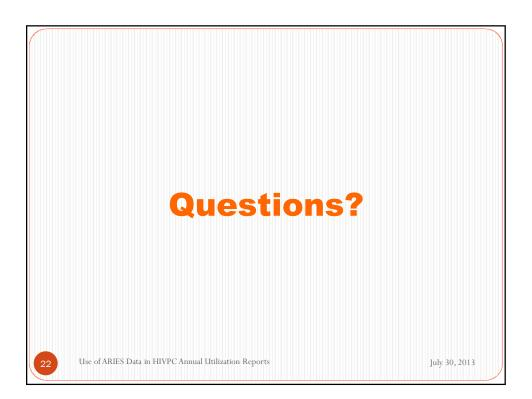
## Utilization by Service Category

	5002 Utilization by Primary Category							
Primary Service Category	Unduplicated Clients	Units	Total Cos					
Case Management (non-medical)	2	15.00	150.00					
Medical Case Management (including Treatment Adherence)	2	8.00	80.00					
Medical Transportation Services	4	16.00	315.00					
Mental Health Services	1	4.00	200.00					
Oral Health Care	1	2.00	400.00					
Outpatient/Ambulatory Medical Care	5	22.00	2,125.00					
Criteria: Service Line Item Service Date BETWEEN 3/1/2013' AND '6/19/2013' AND Funding Sourc	e Name IN ('Ryan White Part A')							
_								

## Utilization by Demographics

		5012 Utilization b	y Age Category		
Age Category	Unduplicated Clients			Units	Total Cost
13-24	2			31.00	1,555.00
25-44	2			20.00	1,030.00
45-64 3 records, generated 6/19/2013 10	1			16.00	685.00
		Expo	at		
	5011 Utilizat	tion by Household Pov	erty Level Category		
Household Poverty Level Category		Unduplicated	Clients	Units	Total Cost
<= Poverty Line		3		43.00	2,185.00
101 - 200%		2		24.00	1,085.00
Criteria: Service Line Item Service Date BEI	WEEN '3/1/2013' AND '6/19/2013' AND Funding Source Name	Export			
Race-Major 1 by Ethnicity-Major Hispar	ic with Service - Contract Name=13-14 Part A				
Race-Major 1	Yes	No	Unknown		UDC
Black	0	1	0		1
Other	1	0	0		1
White	1	2	0		3
UDC	2	3	0		5
ODC					





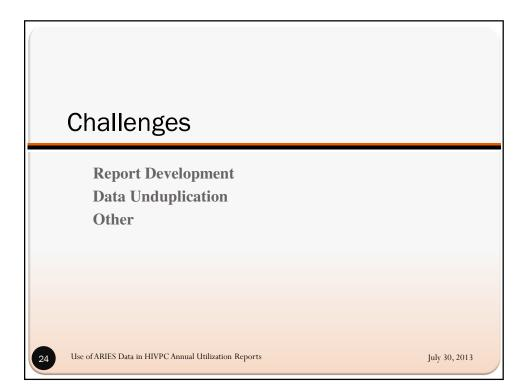
July 30, 2013

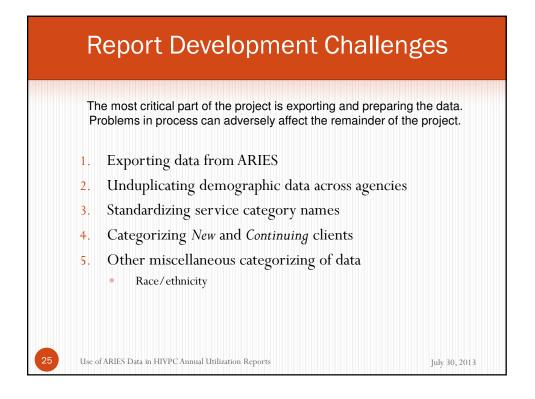
## HIV Planning Council Annual Utilization Reports

From Agency-Level to TGA-Level Reporting

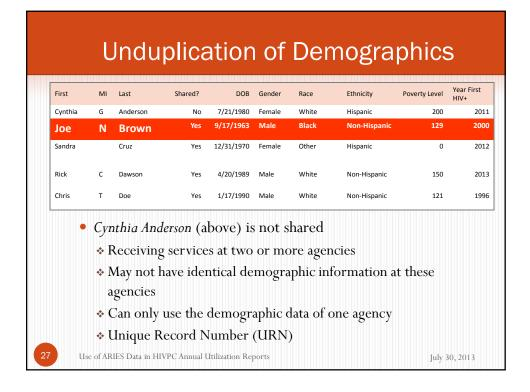
Use of ARIES Data in HIVPC Annual Utilization Reports

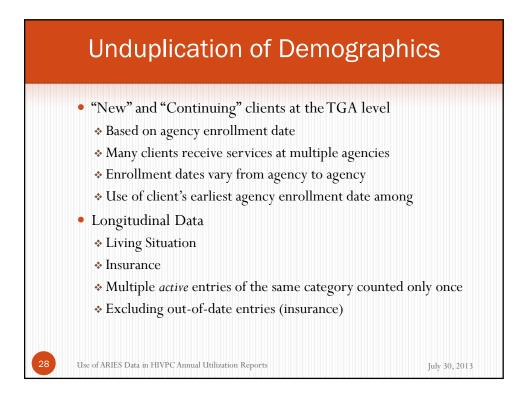
23

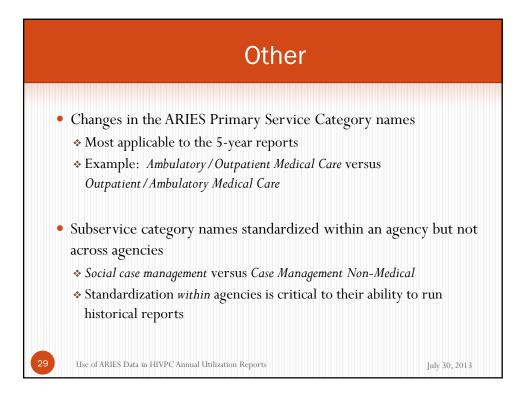


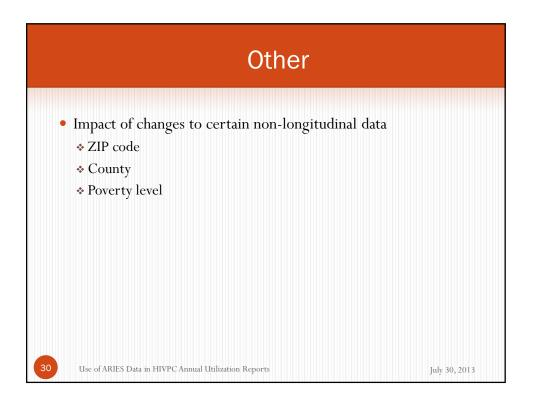









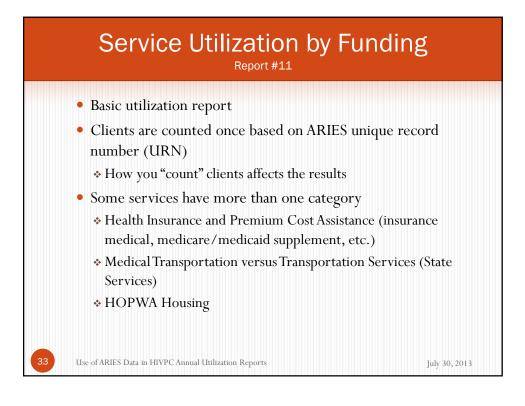




15



	ce				-	-			9	
		Utilizatior	ı by Prima	ry Service	Category GY 201		White Fur	nding Sou	rces for	
	Ryan Whi	te Totals	Part	A	Part	B	Part	c	МА	ı
	Clients	Units	Clients	Units	Clients	Units	Clients	Units	Clients	Units
TOTAL	2,711	76,931	2,539	54,132	1,562	5,906	1,677	9,539	170	7,35
AIDS Pharmaceutical Assistance (local)	1,194	9,605	1,117	8,341	513	1,264				
Case Management (non-medical)	441	18.354	345	10.871			59	2.205	165	5.27
Food Bank/Home-Delivered Meals	367	3,120	367	3,120				2,200		0,27
Health Insurance Assistance - CARE-HIP Copays	48	337	25	160	35	177				
Hospice Services	16	360	16	360						
Insurance-Medical	70	432	52	336	54	96	-		-	
Insurance-Prescription Drugs	16	18	10	10	7	8	-			
Medical Case Management (including Treatment Adherence)	150	11,573	146	9,497	-				10	2,07
Medical Nutrition Therapy	174	3,674	174	3,674					-	
Medicare/Medicaid Supplement	64	305	38	80	44	225	-			
Mental Health Services	335	2,265	314	2,051	22	214			-	
Oral Health Care	1,252	4,612	1,111	3,037	374	469	674	1,106	-	
Outpatient/Ambulatory Medical Care	1,570	14,506	1,388	6,828	1,024	3,202	1,145	4,476	-	
Outreach Services	38	38	38	38						
Psychosocial Support Services	30	870	30	870			-			
Substance Abuse Services - Outpatient	182	1,532	182	1,532	-					
Substance Abuse Services - Residential	16	416	16	416						
Transportation	629	4,914	467	2,911	56	251	149	1,752		



Notice! Please revia	ve Report User Documentation for important information.		1	Franspor GY 2012		
	injormation.	All Fund		Part	A	MAI
Gender	TOTAL	Clients		Clients	Units	Clients
	TOTAL	652 445	5,386 3.493	467 316	2,911 1.997	•
	Male Female	445	3,493	316 141	1,997	
	Transgender	10	90	10	87	
Age	TOTAL	652	5,386	467	2.911	
5.	<2	032	3,380	407	2,911	•
	2 - 12	1	1			-
	13 - 17	1	9			
	18 - 24	23	168	11	37	-
	25 - 44	236	1,595	172	718	
	45 - 64	375	3,474	274	2,089	
	65 +	16	139	10	67	
Race/Ethnicity	TOTAL	652	5,386	467	2,911	
	White (not Hispanic)	195	1,520	124	651	
	Black (not Hispanic)	290	2,517	231	1,614	
	Hispanic	161	1,316	109	638	
	American Indian or Native Alaskan	2	9	1	1	-
	Asian	1	1	1	1	-
	Pacific Islander	2	16			
	Other	1	7	1	6	
Household Poverty Le	101.111	652	5,386	467	2,911	
	<=100 %	525	4,322	386	2,398	
	101 - 133 %	72	677	50	343	
	134 - 200 % 201 - 300 %	40	308 63	22	131	
	201 - 300 %	13	2		23	•
	Over 400 %		14	1	14	
	Unknown	-				

## 17

