


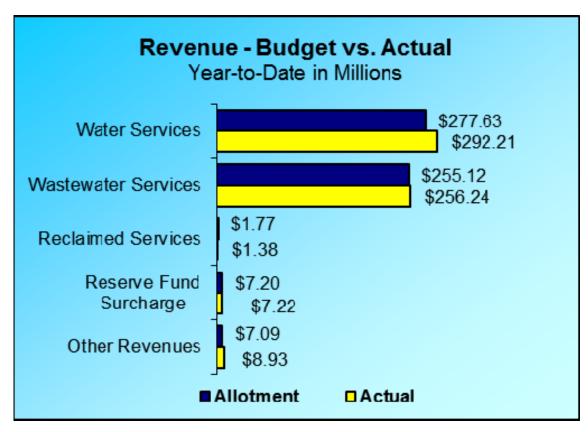
Financial Status Report – September 2016

December 14, 2016
David Anders, Asst. Dir., Business Support Services





Financial Status Report – Sept. 2016 unaudited Revenues



Water Services

- \$14.57M Above Projections
- 5.2% Above Projections

Wastewater Services

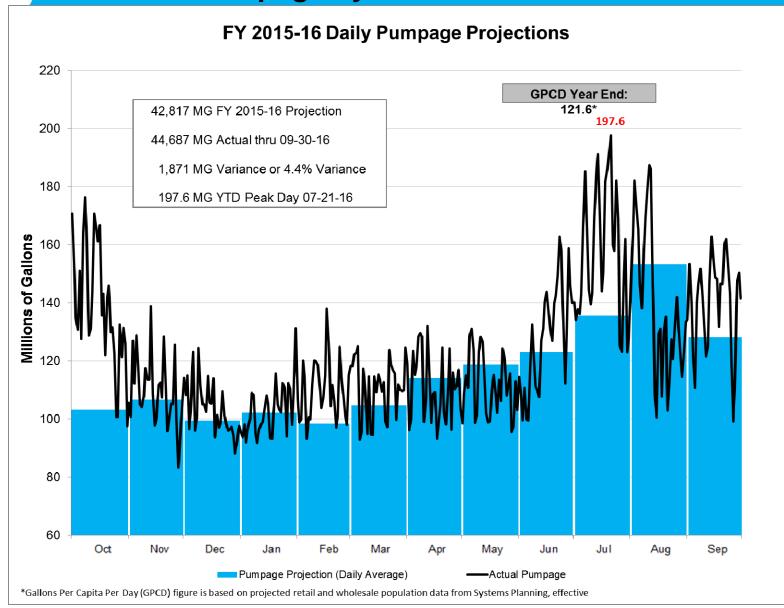
- \$1.12M Above Projections
- 0.4% Above Projections

Total Revenues

- \$587.88M
- \$17.04M Above Projections
- 3.0% Above Projections

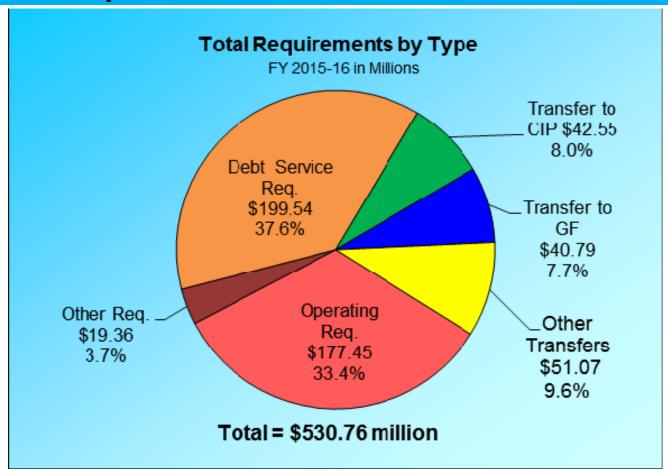


Financial Status Report – Sept. 2016 unaudited Water Pumpage by Month





Financial Status Report – Sept. 2016 unaudited Requirements



- Total YTD Requirements \$5.75M less than budgeted
- YTD Program Operating Requirements \$177.45M or 2.9% less than budgeted
- Debt Service Requirements \$199.54M or 0.2% less than budgeted



Financial Status Report – Sept. 2016 unaudited Fund Summary

	Allotment		Actual		Difference	
Beginning Balance	\$	77.41	\$	81.48	\$	4.07
Water Services	\$	277.63	\$	292.21	\$	14.57
Wastewater Services		255.12		256.24		1.12
Reclaimed Services		1.77		1.38		(0.39)
Reserve Fund Surcharge		7.20		7.22		0.02
Other Revenues		7.09		8.93		1.85
Transfers In		22.03		21.90		(0.13)
Total Revenues & Transfers	\$	570.84	\$	587.88	\$	17.04
Total Program Operating Req.	\$	182.80	\$	177.45	\$	5.34
Total Other Requirements		19.44		19.36		0.08
Total Debt Service		199.88		199.54		0.34
Transfers Out		134.39		134.41	•	(0.01)
Total Revenue Requirements	\$	536.51	\$	530.76	\$	5.75
Ending balance	\$	111.73	\$	138.61	\$	26.87

Note: Numbers may not add due to rounding.



Questions?

