

Update on Bond Program Development

Briefing to Parks and Recreation Board July 25, 2017

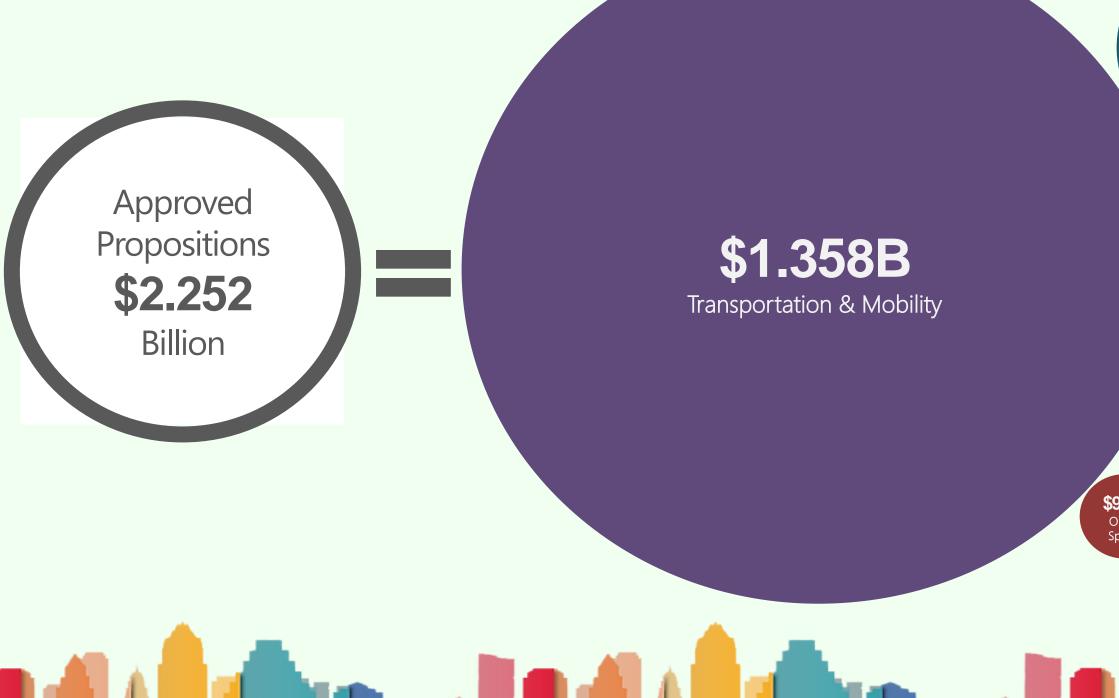




Bond Election History: 1998-2016

City of Austin Bond Election History

GO Bond Elections 1998-2016





2





Parks & Recreation

\$181M

Libraries, Museums & Cultural

\$132M Public Safety

> \$106M Drainage

\$120M Affordable

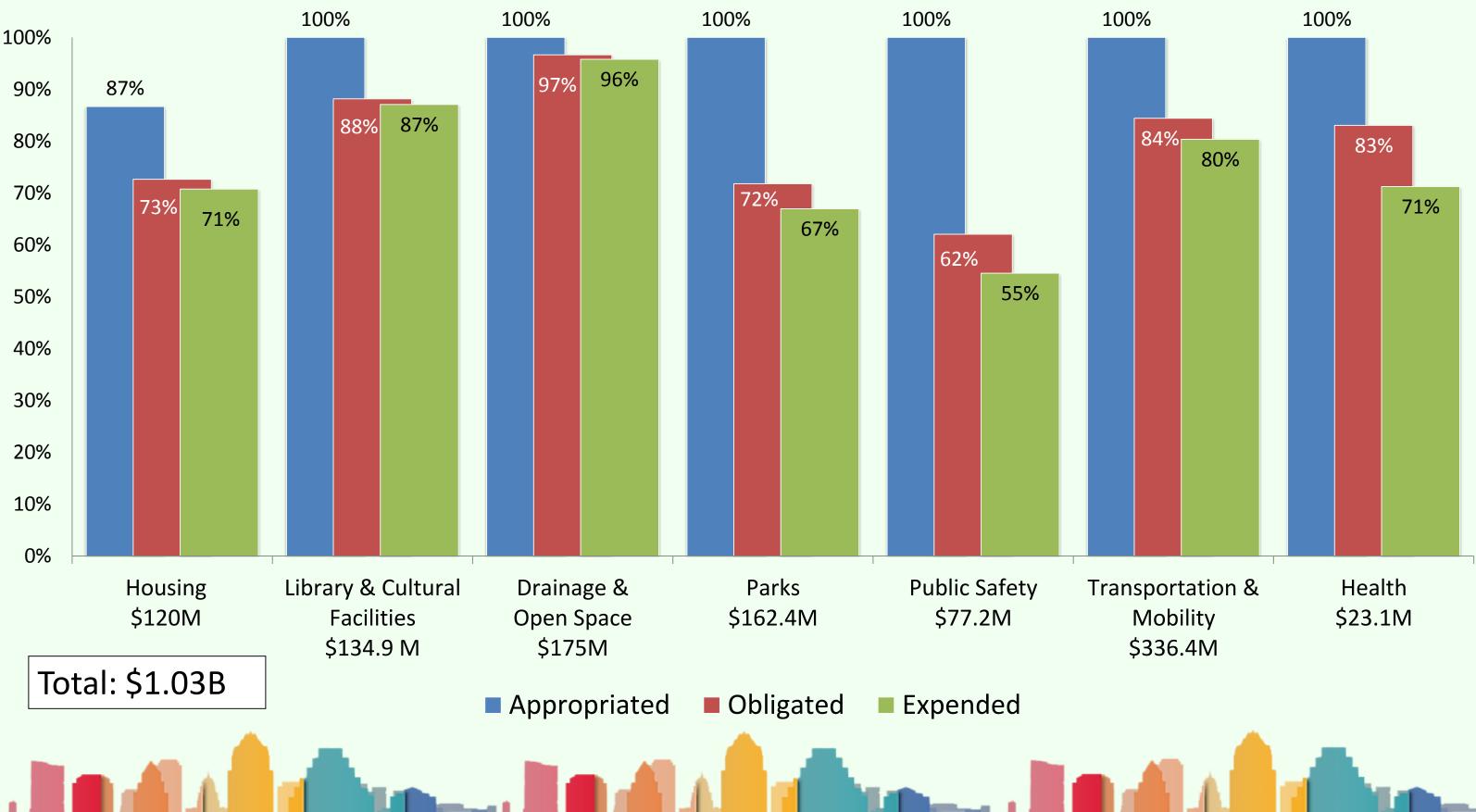
Housing

\$94M Open Space

\$23M

Health & Human Services

Active Bond Program Expenditure: 2006-2013







Bond Program: Categories

Reinvestment in Facilities & Assets

Transportation Infrastructure



Parkland & Open Space

Affordable Housing



Stormwater



REINVESTMENT IN FACILITIES & ASSETS

.




Reinvestment in Facilities & Assets: Summary

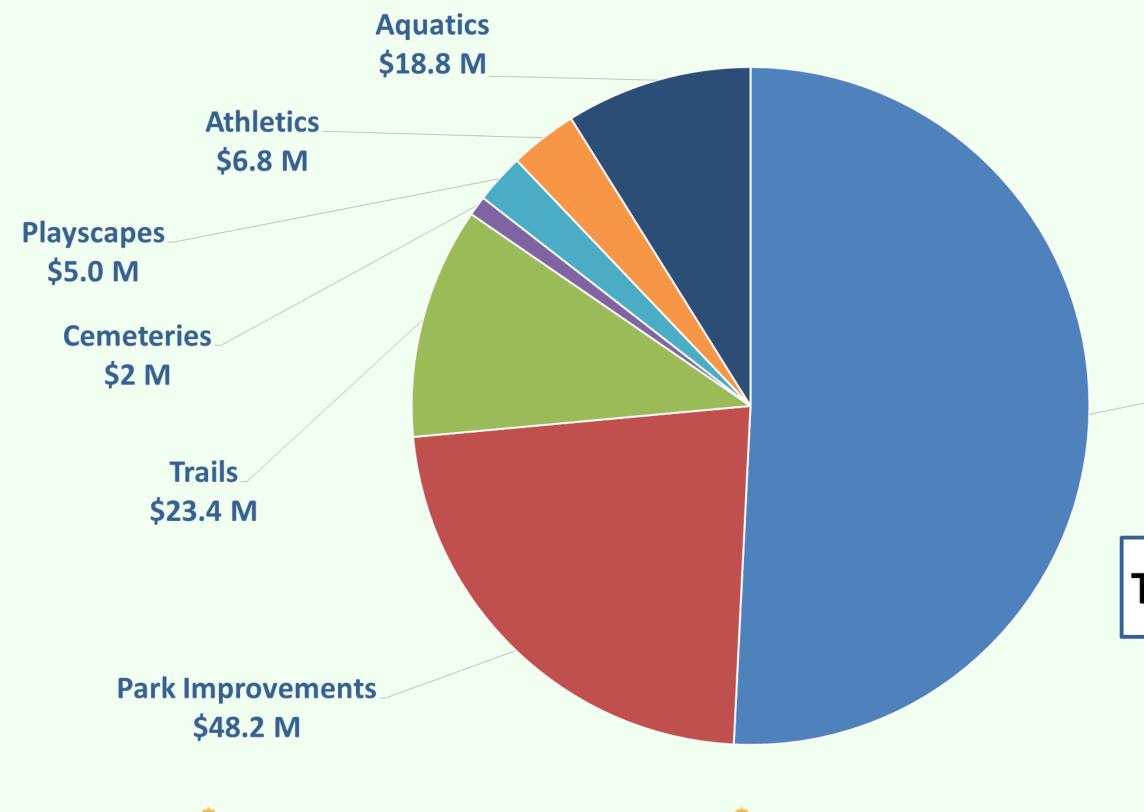
Department	Amount
Parks & Recreation	\$120 Million
Library	\$20 Million
Austin Public Health	\$10 Million
Public Safety	\$90 Million
Total	\$240 Million







Parks & Recreation: 1998-Present Investments








7

Facility Renovations and Improvements \$107.5 M

Total: \$211.6 M

Parks & Recreation: \$120 Million

- Aquatics \$15 million
 - Compliance with regulations
 - Leaks & Shell replacements 0
 - **Failing Decks** 0
- Facility Improvements \$40 million
 - Roofs Ο
 - **HVAC**
 - **ADA Compliance** Ο
 - **Daugherty Arts Center** Ο







Parks & Recreation: \$120 Million

- Infrastructure \$65 million
 - Trails
 - Sports Courts & Facilities
 - Playscapes
 - Parking Lots/Roadways
 - Cemeteries
 - Parkland improvements













Parks & Recreation: Summary

		-
Category	Amount	Reinvestment Plan
Aquatics	\$15 M	Renovation of 1 failed pool. Reinvestment into 46 existing aquiplumbing and filtration systems, chemical controls, pool shell equipment.
Facility Improvements	\$40 M	Renovation of existing building systems at over ~30 sites incluping, elevators, ADA accessibility, and interior renovation existing facilities to meet growing demand.
Infrastructure	\$65 M	
Playscapes	\$4 M	Complete renovation of ~10 playscapes city-wide including ch surfacing. Replacement of non-compliant pea gravel safety su
Trails	\$5 M	Development of ~5 miles of new trail as a continuation of on- of existing trails city-wide including ADA accessibility, trail sta
Parking Lots & Roadways	\$2 M	Resurfacing of worn and obsolete surfaces over approximately
Sports Courts & Facilities	\$8 M	Resurfacing of ~6 sport courts, replacement of failing light pol golf and tennis facilities. Renovation of existing tennis centers Pharr Tennis Center.
Parkland Improvements	\$42 M	Holistic park improvements at all scales (metro, district, neigh destination-scale parks and ~8 neighborhood-scale parks. May development of new parks.
Cemeteries	\$4 M	Preservation and restoration of cultural assets across the 5 cit landscape enhancements, facility upgrades, accessibility, and
Total	\$120M	
-		



quatic features city-wide including II liners, and other non-compliant pool

luding roof, HVAC, mechanical, electrical, ons. May also support expansion of

change-out of equipment and safety surfacing city-wide.

n-going trail networks. Renovation abilization, and trail amenities.

ely 30 sites throughout the City.

oles at ~3 sport fields, and upgrades to rs and greenways. Includes renovation of

hborhood, pocket, special) including ~4 ay include renovation of existing parks or

ity-owned cemeteries including d drainage improvements.

PARKLAND & OPEN SPACE



Parkland & Open Space: 1998-Present Investments

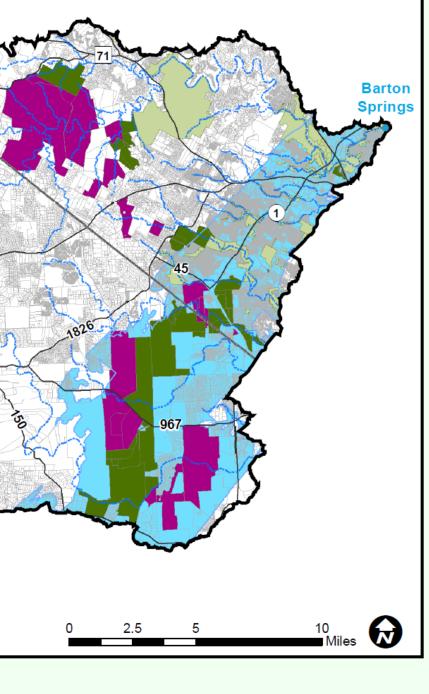
Year	Amount*	Estimated Acreage Acquired	Water Quality Protection Lands**
1998	\$114.5 M	17,700	S 200
2000-2004	\$14.0 M	5,000	A CONTRACTOR OF A CONTRACTOR O
2006	\$82.2 M	7,300	man 2
2012- Present	\$47.7 M	2,600	Water Quality Protection Lands Fee Simple Conservation Easement
Total	\$258.4 M	32,600	Other Open Space & Parkland Parcels Recharge Zone

*Includes all funding sources

**Does not include all parkland







Parkland & Open Space: \$50 Million


- Open Space- Parkland: \$30 million
 - Destination parks
 - Greenways
 - Infill parks
 - Preserves
- Open Space- Water Quality: \$20 million
 - Aligns with the guidance set forth in Imagine Austin for the city's growth and development over the next 30 years
 - Additional purchases are needed to continue successful implementation of program

Category

Open Space- Parkla

Open Space- Water

TOTAL





	Amount
nd	\$30 M
Quality	\$20 M
	\$50 M

Initial Bond Program: Summary

Program	Amount
Reinvestment in Facilities & Assets	\$240.0 M
Transportation Infrastructure	\$190.0 M
Stormwater	\$75.0 M
Parkland & Open Space	\$50.0 M
Affordable Housing	\$85.0 M
TOTAL	\$640.0 M







Next Steps

June 2017 – Nov 2017

BEATF Review

Spring/Summer 2018 Council

Deliberation







- BEATF Organization
- Equity Assessment
- Department Presentations
- Community Input
- Committee Deliberations

Dec 2017

BEATF Final Recommendation to Council



15



2018 ELECTION



Questions?



