CONVENTION CENTER

Presentation to Downtown Commission

Carla Steffen, Deputy Director/CFO, Austin Convention Center

November 15, 2017



History/Background Stakeholder/Community Engagement Impact of Austin Convention Center Overview of Expansion Potential with Expansion Financing / Funding Sources Links

Topics Covered

History/Background



- Previous Council Action
 - March 2014 Started Long-Range Master Plan development with Council approval of consultant selection
 - O Plan finalized May 2015
 - December 2014 Council directed work with Urban Land Institute (ULI)
 - Report finalized Spring 2015
 - November 2015 Council passed 14-pt resolution
 - Responses presented to Council in February 2017
 - August 2016 Council created Visitor Impact Task Force (VITF)
 - VITF met from December 2016 May 2017, presented final report in August 2017
 - February 2017 Council passed resolution regarding downtown investments, incorporating Convention Center
 - September 2017 Council passed 2nd downtown investment resolution

Stakeholder/Community Input



O Master Plan

- Held visioning session and 2 Planning Workshops with over 100 representatives from City, business sector, industry leaders, professional organizations
- Surveyed current and potential customers

O ULI

 Conducted interviews with representatives from City, Hotels, ACC customers, Restaurants, Neighborhoods, Chambers, Capital Metro, Real Estate, Downtown



Stakeholder/Community Input



- Town Hall Meetings
 - Joint District 1 & 3 meeting August 27, 2016
 - Joint District 9 & Travis County February 25, 2017
- O VITF
 - 13 meetings; 41 hours of public meeting time
- Additional Conversations, Meetings,Presentations to Other Groups, including:
 - University of Texas, Downtown Commission, Planning Commission



Impact of Austin Convention Center

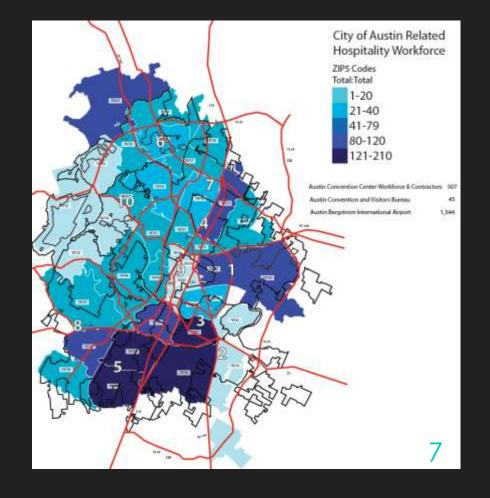


- Estimated Economic Impact of Visitor Industry (from State of Texas Annual Report and City of Austin financial data)
 - O Revenue for hotels, restaurants, bars, local businesses estimated \$6.6B in spending in 2016
 - State & Local Tax revenue estimated \$498M in 2016 (hotel, sales, alcohol taxes, etc)
 - Austin \$88.6M in hotel tax; estimated \$40M in General Fund taxes (sales, alcohol, etc.)
- Purpose of Austin Convention Center (ACC) provide a positive economic impact to Austin
 - Based on 2016 results ROI of Hotel Occupancy Tax (HOT) directed to/for ACC was 275%.
- ACC fills gap in tourism/visitor industry WEEKDAY BUSINESS
 - 70% of 2016 occupied days in ACC were weekdays

Impact of Austin Convention Center



- Profile of Convention Visitor/Attendee
 - Stay longer add days before/after conference/convention
 - Study indicates 60%
 - Bring others with them
 - Study indicates 55%
 - Spend More
 - Study indicates 6% more
- Employment Tourism/Hospitality industry is 4th largest sector in Austin
 - Jobs provide accessible entry into industry, with upward career paths
 - Workforce is spread across Austin all districts benefit as a result of constituents' employment



Overview of Expansion



- Current position in competitive market smallest of competitive set
 - O Austin is 11th largest city; 48th largest convention center in terms of exhibition space
 - Significant portion of lost business due to unavailability or inadequate size
- Master Plan Recommendation
 - Expand to West, using non-contiguous design
- Urban Land Institute Recommendation
 - Agreed with West expansion, including broader view of improvements to Convention Center District








Overview of Expansion



- Visitor Impact Task Force Recommendation
 - O Agreed with West expansion, if:
 - O Utilize financing that provides for funding for other areas
 - O Development/land use that provides for mixed use elements (retail, housing, activated street-level, mobility, etc.)
- Council Resolutions re Downtown Investment
 - Incorporates VITF recommendation into larger downtown vision/discussion



Potential with Expansion

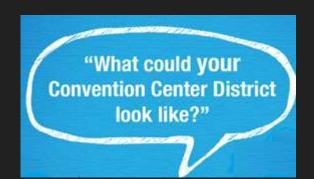


- Become part of urban fabric, vibrant downtown
- Design convention center of future to meet needs of changing convention/meeting industry
 - Need to meet is real adult education is ongoing and done through conventions/conferences
- Retain larger portion of lost business
- Projected incremental economic impact in year of stabilization
 - O Hotel Revenue \$336M
 - O HOT \$30M
 - General Fund (Sales/Alcohol Tax) \$11M
- Return of Displaced Events
- O Host New/Larger Events
 - Technology
 - Medical





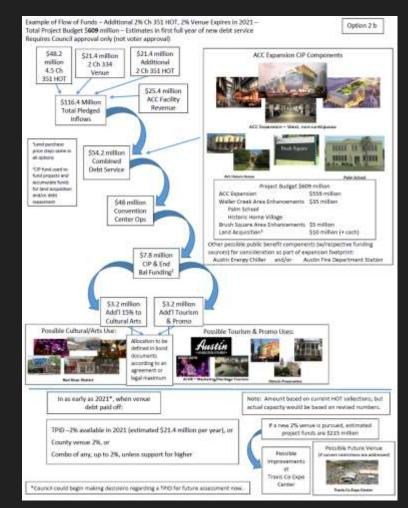




Financing / Funding Sources



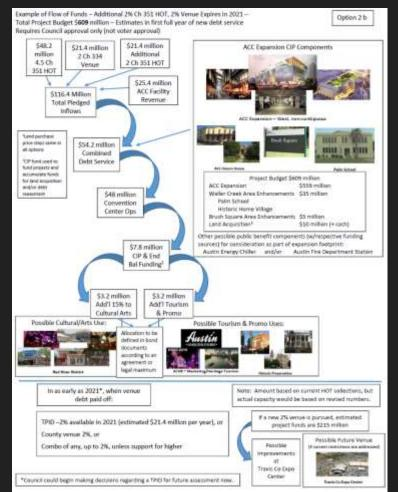
- O Hotel Occupancy Tax
 - Austin eligible for additional 2% tax for expansion
 - Pledge of current allocation of HOT, additional 2%, ACC facility revenue to maximize bonding capacity
- Project/Related Components
 - Bonding capacity created for other allowable area improvements
- Flow of Funds incorporated into bond covenants would include funding for other allowable uses of HOT
 - Promotion of Arts eligible for an additional 15% of the
 2% HOT increase
 - Historic Preservation capacity for funding at 15% maximum



Financing / Funding Sources



- Plan provides for early repayment of current debt
 - Allows for possible new HOT Venue for another voter-approved project
- Tourism Public Improvement District additional funding source available for:
 - Supplemental marketing/event booking activities
 - Additional downtown investment



Links



- Austin Convention Center Long-Range Master Plan
 - O Volume I http://www.austintexas.gov/edims/document.cfm?id=242405
 - O Volume II http://www.austintexas.gov/edims/document.cfm?id=242406
- O ULI Report
 - O http://www.austintexas.gov/edims/document.cfm?id=242407
- 14-point Resolution Response
 - O http://www.austintexas.gov/edims/document.cfm?id=271538
- VITF Report
 - O http://www.austintexas.gov/edims/document.cfm?id=279988
- O Downtown Investment Resolutions
 - O September 28, 2017 http://www.austintexas.gov/edims/document.cfm?id=286207
 - O February 9, 2017 http://www.austintexas.gov/edims/document.cfm?id=271920



Questions?