## **Public Safety** FY2019-20 Budget Forecast







April 1, 2019

City of Austin, TX



#### **Boards and Commissions Participation**



This week, on September 11, 2018, the City Council approved the City's FY 2018-2019 Budget. This newly adopted budget aligns and prioritizes our work for next year with the recently adopted Strategic Direction 2023 plan as our guide (<u>https://austinstrategicplan.bloomfire.com/posts/3301043-austin-strategic-</u> <u>direction-2023-final</u>). This budget was a significant milestone toward reshaping our city government to focus on the shared values and vision and six priority strategic outcomes set forth in Austin's Strategic Direction 2023 plan.

A significant investment in our workforce was approved in this budget including:

- A 2.5% across-the-board increase in base pay implemented in October 2018 for employees that were in a regular position prior to September 30, 2018, hired on or before April 1, 2018, and not covered by contract negotiations or appointed by Council.
- An increase to the City's living wage from \$14.00 to \$15.00 per hour for all regular employees whose salaries are below \$15.00, beginning in October 2018.
- The living wage for temporary employees, including seasonal, will increase from \$13.84 to \$15.0 per hour, beginning in 2019.
- In October, temporary employees will begin to accrue and be able to use sick leave.
- No change in insurance premium costs to employees or for employees covering dependents.

As we approach the start of the new fiscal year, it is important to recognize the role each of you play in helping the City achieve its goals. This year our work will focus on alignment to operationalize the Council's strategic outcome priorities while ensuring we are good stewards of the public's money by continuing to look for ways to improve City operations. We were fortunate to have the available funds to invest in many of the strategic priorities this year, but we cannot count on this in future years. As a result, the City's dedication to continuous improvement, effectiveness, and efficiency becomes even more crucial. I encourage each of you to seek out opportunities to streamline we and identify cost savings without sacrificing our dedication to high levels of customer service.

#### HIGHLIGHTS

- Hold the line on budget increases other than base cost drivers such as wages and benefits
- Improve the efficiency and effectiveness of City services
- Continue to focus on aligning department missions, goals, and programs to SD23
- Target community input on equity-related issues

"We were fortunate to have the available funds to invest in many of the strategic priorities this year, but we cannot count on this in future years. As a result, the City's dedication to continuous improvement, effectiveness, and efficiency become even more crucial. I encourage each of you to seek out opportunities to streamline work and identify cost savings without sacrificing our dedication to high levels of customer service."

# **Austin Police**

#### FY2019-20 Budget Forecast









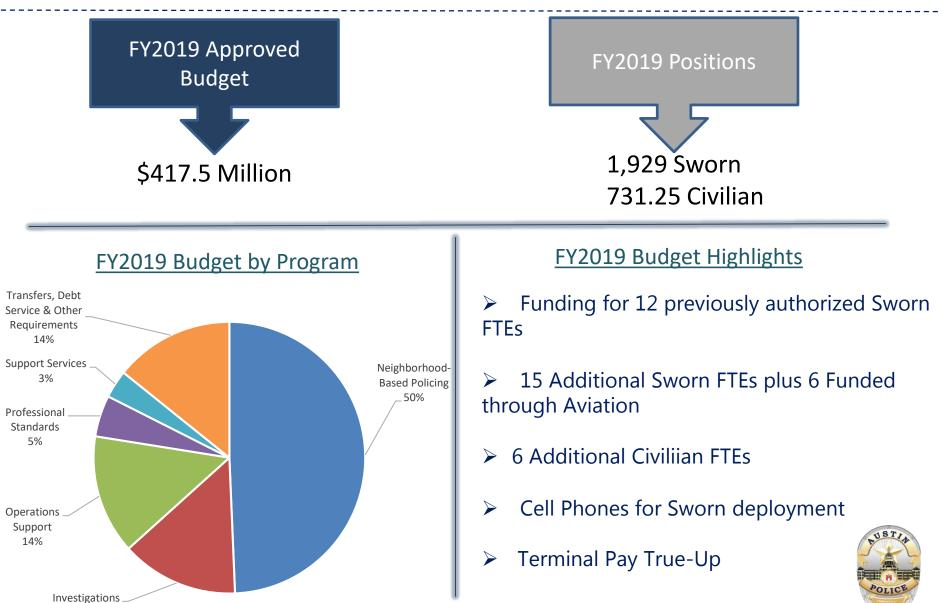




April 1, 2019 City of Austin, TX

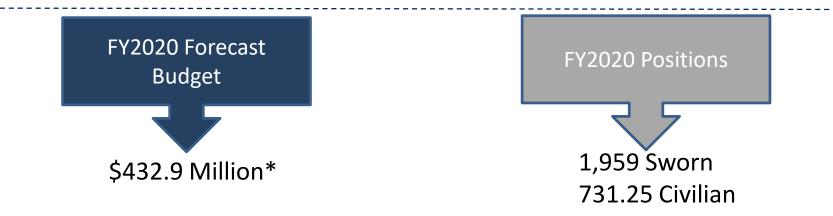


### Police Department Budget Overview FY2019 Totals at a Glance



14%

### Police Department Budget Overview FY2020 Forecast



## Police FY2020 Forecast Highlights

Personnel Cost Drivers	\$10.0M
Interfund Transfers	\$3.7M
Contract Increases	\$2.3M
Operating Increases	\$189K
Non-Capital Replacement Items	\$407K
Remove one-time funding for Council Initiatives	(\$1.3M)

Total

\*Estimate: The FY2020 Budget is still under development, pending City Council approval.



\$15.4M\* or 3.7%

## Council Initiatives & Other Budget Items Under Review

Cadet Salary	\$1.5M
> Overtime	\$1.5M
≻ Total	\$3.0M



## **Austin Fire** FY2019-20 Budget Forecast

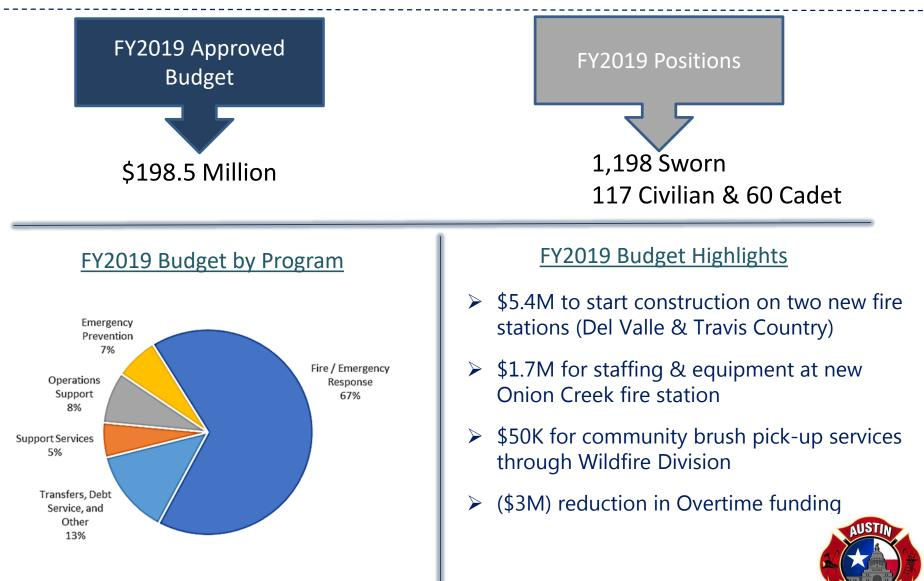




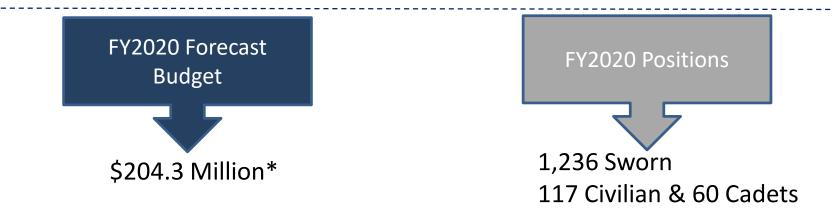
City of Austin, TX



### Fire Department Budget Overview FY2019 Totals at a Glance



### Fire Department Budget Overview FY2020 Forecast



## Fire FY2020 Forecast Highlights

Personnel Cost Drivers	\$1.97M
Interfund Transfers	\$1.70M
Del Valle Station Personnel & Operating (3 mo)	\$1.64M
Contract Increases	\$237K
Non-Capital Replacement & Supply Items	\$196K
Remove one-time funding for Prevention remodel	(\$100K)

Total

\$5.64M\* or 2.8%

\*Estimate: The FY2020 Budget is still under development, pending City Council approval.



## Council Initiatives & Other Budget Items Under Review

1.	Records Management System (RMS) Replacement	\$250K
2.	2 new Civilian FTEs (Purchasing & Air Shops)	\$280K
3.	Bunker Pants/Coats (Decontamination Project)	\$280K
4.	2 Lieutenant FTEs (Investigators in Arson)	\$285K
5.	Consolidation/Renovation of Warehouse Space	\$150K

TOTAL

\$1.98M





#### **Department Review**





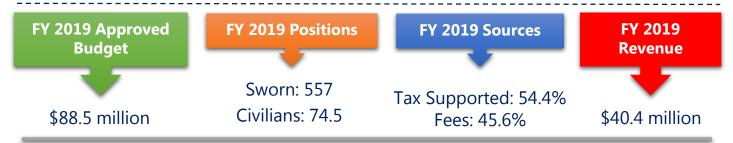
April 1, 2019

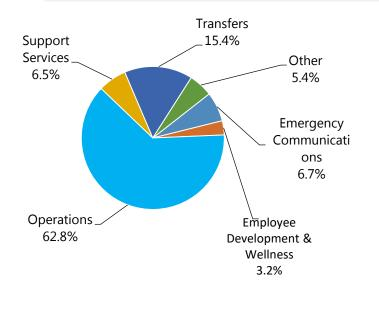
City of Austin, TX



#### **EMS Department Budget Overview**

FY 2019 Totals at a Glance...





#### **Program Budget Highlights**

- 1 Additional Sworn FTE for Homeless Outreach Street Team (HOST)
- 2 Additional Civilian FTEs to support the HOST program





#### **EMS Department Budget Overview**

FY2020 Forecast



#### EMS FY2020 Forecast Highlights

Personnel Cost Drivers	\$2.3M
12 New Sworn FTEs for Del Valle Station	\$465K
Interfund Transfers	\$924K
Contract Increases	\$88K
Operating Increases	\$221K
Remove one-time funding for Council Initiatives	(\$101K)

Total \$3.9M\* or 4.6% \*Estimate: The FY2020 Budget is still under development, pending City Council approval.



#### Council Initiatives & Other Budget Items Under Review

- 1. Stop the Bleed (20190207-033)
- 2. Paramedic Response Unit

TOTAL

\$442K

\$75K

\$517k



#### **City of Austin Budget Timeline**

