

To: Zero Waste Advisory Commission

From: Richard McHale

Interim Director

Austin Resource Recovery Department

Date: May 8, 2019

Subject: Director's Monthly Report to the Zero Waste Advisory Commission

Landfill Criteria Matrix Update

Three responses to Request for Information (RFI) 1500 SLW6002, Landfill Criteria Matrix for Landfill Eligibility, were scored on April 19, 2019 by a panel of City staff. Represented departments and offices included Watershed Protection, Austin Water, Office of Sustainability and Austin Resource Recovery. The next step is for staff to notify respondents on their score and eligibility to receive City-controlled MSW. All respondents will be notified by May 14th, per the procedure outlined in the RFI.



ARR Solicitations Update As of April 10, 2019 ZWAC Meeting May 8, 2019

<u>Upcoming Solicitations Under Development (in alphabetical order):</u>

- Collection, Transportation, Processing, and Disposal of Hazardous Waste: IFB Contractor to collect, transport, process, and dispose of hazardous waste collected at the Recycle and Reuse Drop-off Center (RRDOC), as well as provide emergency response remediation services for hazardous and non-hazardous solid waste spills on City property. Current contract documents:
 https://www.ci.austin.tx.us/financeonline/contract_catalog/OCCViewMA.cfm?cd=MA&dd=1500&id=NA1 20000173
- 2. Design, Development, and Maintenance of a Secure Based Data Collection and Reporting System: CO-OP – Contractors qualified to design, develop, and maintain a secure web-based data collection and reporting system for businesses, properties, and food and construction and demolition ("C&D") permit holders ("Entities") affected by City waste diversion ordinances ("Reporting Platform"). The City also seeks a companion database system to house all of the ordinance affected business, property, and project information since 2011 ("Database"). Current contract documents: https://www.austintexas.gov/financeonline/contract_catalog/OCCViewMA.cfm?cd=MA&dd=1500&id=NA140000044
- Flat Sheet Printing and Direct Mail Services: IFB Contractor to provide a variety of flat sheet printing and related services. Current contract documents: https://www.austintexas.gov/financeonline/contract_catalog/OCCViewMA.cfm?cd=MA&dd=1500&id=NA130000124
- 4. Medical Health and Evaluation Program: RFQS Contractor to provide a medical and health evaluation program for applicants and employees potentially exposed to levels of hazardous materials, respiratory contaminants, noise, and other occupational health related conditions, as well as conduct medical and health evaluations for Commercial Driver's License drivers to determine each driver's physical ability to operate a commercial vehicle. Current Contract, NA140000170, is not available to the public. Current Contract expires on October 12, 2019.
- 5. <u>New Truck Wash Equipment Retrofit: CCO Contractors to provide delivery and installation of new truck wash equipment to include routine monthly inspection, maintenance, and repair. No existing contract.</u>

Definitions:

CCO (Capital Contracting Office): Administers the procurement of professional and construction services.

CO-OP (Cooperative Contract): A contract that has been competitively bid and issued by another government or purchasing alliance with the intention of sharing it with other governmental entities.

IFB (Invitation for Bid): Formal bidding documents inviting suppliers to submit pricing for goods or services.

RFI (Request for Information): Used to obtain industry input, feedback, or reactions from potential suppliers prior to issuing a solicitation.

RFQ (Request for Quotation): Informal request to suppliers to provide quotes on specific goods or services.

RFQS (Request for Qualifications): Formal solicitation used when qualifications are the main criteria for professional services.

- 6. <u>Post-Disaster Debris Removal Services:</u> RFP Contractor to provide emergency debris removal services in accordance with the Federal Emergency Management Administration (FEMA) policies and guidelines. No existing contract.
- Post-Disaster Debris Monitoring Services: RFP Contractor to provide emergency field debris monitoring services to include management and accounting services for monitoring the recovery efforts of the City's Post Disaster Debris Removal Contractor. No existing contract.
- Replacement Brooms for Sweepers: IFB Contractor to provide replacement brooms and accessories for ARR's Schwarze, Tennant, and Tymco sweepers on an as needed basis. Current contract documents: https://www.austintexas.gov/financeonline/contract_catalog/OCCViewMA.cfm?cd=MA&dd=7800&id=GA140000019
- Textiles Curbside Recycling: RFP Contractor to develop and implement an all-encompassing curbside soft textile recyclables collection services program that will not compete with charitable clothing donation centers. Current contract documents: https://www.austintexas.gov/financeonline/contract_catalog/OCCViewMA.cfm?cd=MA&dd=1500&id=N R160000006
- 10. Vehicle Rapid Response Remediation Services: IFB Contractor to provide rapid response remediation services for spills resulting from accidents and equipment malfunctions that occur within ARR's vehicle fleet, to include containerizing and transporting the material from vehicles spills for recycling, waste treatment, and ultimate disposal. Spills associated with these incidents are primarily non-hazardous total petroleum hydrocarbons (TPH) and engine coolant. Current contract documents: https://www.austintexas.gov/financeonline/contract_catalog/OCCViewMA.cfm?cd=MA&dd=1500&id=NA140000103
- 11. <u>Waste Diversion and Characterization Study:</u> RFP Consultant to conduct a community waste diversion and waste characterization study to analyze existing programs, conduct field observations, facilitate composition evaluation, and perform data analysis to track progress towards ARR's Zero Waste goal and identify needs and opportunities for diversion of particular materials. ARR's Master Plan recommended that a waste diversion study be completed and updated every five years. No existing contract.

Definitions:

CCO (Capital Contracting Office): Administers the procurement of professional and construction services.

CO-OP (Cooperative Contract): A contract that has been competitively bid and issued by another government or purchasing alliance with the intention of sharing it with other governmental entities.

 $IFB \ (Invitation \ for \ Bid): Formal \ bidding \ documents \ inviting \ suppliers \ to \ submit \ pricing \ for \ goods \ or \ services.$

RFI (Request for Information): Used to obtain industry input, feedback, or reactions from potential suppliers prior to issuing a solicitation.

RFQ (Request for Quotation): Informal request to suppliers to provide quotes on specific goods or services.

RFQS (Request for Qualifications): Formal solicitation used when qualifications are the main criteria for professional services.

Solicitations to be Posted Within the Next 90 Days:

- <u>Dumpster Collection and Cleaning Services for the Central Business District:</u> IFB Contract to provide trash, recycling, and compost dumpster collection, collection of bulk materials and area litter clean up in the Central Business District of Austin, Texas. Current contract documents:
 <u>https://www.austintexas.gov/financeonline/contract_catalog/OCCViewMA.cfm?cd=MA&dd=1500&id=NA140000089</u>
- 2. <u>Impact Study:</u> RFQ Consultant to conduct a comprehensive, data-driven benchmarking study that measures the economic and tax revenue impacts associated with the recycling sector and related manufacturing industries in the Austin area. No existing contract.
- Organics Processing Services: IFB Contractor to provide complete organics processing, sorting, composting, and marketing services to include detailed data reporting to support the City's expanding residential curbside organic materials collection program. Current contract documents:
 https://www.austintexas.gov/financeonline/contract_catalog/OCCViewMA.cfm?cd=MA&dd=1500&id=N A170000183
- 4. <u>Plastic Film Recycling Services:</u> RFQ Contractor to pick up, transport, and recycle plastic film that ARR collects from customers and from our own operations at the RRDOC. ARR collected approximately 15 tons of plastic film last year. No existing contract.
- Recycling of Expanded Polystyrene and Similar Materials: RFQ Contractor to pick up, transport, and recycle expanded polystyrene that ARR collects at the RRDOC. ARR collected approximately 15 tons of polystyrene last year. No existing contract.
- Residential Trash Dumpster Collection Services: IFB Contractor to collect, transport, process, dispose
 of, and clean-up trash materials generated by ARR residential customers located within the ARR service
 areas of Austin. ARR residential customers include single family, duplex, triplex and fourplex premises.
 Current contract documents:
 https://www.austintexas.gov/financeonline/contract_catalog/OCCViewMA.cfm?cd=MA&dd=1500&id=NA120000143
- 7. Routine Non-Residential (City Facilities) Dumpster Collection Services: RFP Contractor to collect trash, recycling, brush, bulk, and compostable Materials from City of Austin facilities. Scope may also include as-needed special event and emergency service needs. Current contract documents: https://www.austintexas.gov/financeonline/contract_catalog/OCCViewMA.cfm?cd=MA&dd=1500&id=NA110000024

Definitions:

CCO (Capital Contracting Office): Administers the procurement of professional and construction services.

CO-OP (Cooperative Contract): A contract that has been competitively bid and issued by another government or purchasing alliance with the intention of sharing it with other governmental entities.

 $IFB \ (Invitation \ for \ Bid): Formal \ bidding \ documents \ inviting \ suppliers \ to \ submit \ pricing \ for \ goods \ or \ services.$

RFI (Request for Information): Used to obtain industry input, feedback, or reactions from potential suppliers prior to issuing a solicitation.

RFQ (Request for Quotation): Informal request to suppliers to provide quotes on specific goods or services.

RFQS (Request for Qualifications): Formal solicitation used when qualifications are the main criteria for professional services.

Published Solicitations:

No Updates

Summary of Responses on Requests for Information (RFI):

No Updates

Solicitations in Evaluation or Negotiation:

- Austin Resource Recovery Master Plan Update: RFP Consultant to revise and update the current Master Plan centering on the areas of focus as identified by staff and the Zero Waste Advisory Commission. This solicitation was published on February 4, 2019 and closed on March 19, 2019. Current solicitation documents:
 - https://www.austintexas.gov/financeonline/account_services/solicitation/solicitation_details.cfm?sid=12 9632
- Latex Paint Recycling: RFP Contractor to pick up, transport, sort, remanufacture, package, and resale latex paint collected at ARR's Household Hazardous Waste Facility. This solicitation was published on February 11, 2019 and closed on March 26, 2019. Current solicitation documents:
 https://www.austintexas.gov/financeonline/account_services/solicitation/solicitation_details.cfm?sid=12
 9331
- 3. <u>Trash and Recycling Receptacles for Downtown:</u> IFB Contractor to provide trash and recycling containers that match receptacle design in the downtown Austin area, according to Great Streets Master Plan. This solicitation was published on March 4, 2019 and closed on March 21, 2019. Current solicitation documents:
 - https://www.austintexas.gov/financeonline/account_services/solicitation/solicitation_details.cfm?sid=12 9891

Definitions:

CCO (Capital Contracting Office): Administers the procurement of professional and construction services.

CO-OP (Cooperative Contract): A contract that has been competitively bid and issued by another government or purchasing alliance with the intention of sharing it with other governmental entities.

IFB (Invitation for Bid): Formal bidding documents inviting suppliers to submit pricing for goods or services.

RFI (Request for Information): Used to obtain industry input, feedback, or reactions from potential suppliers prior to issuing a solicitation.

RFQ (Request for Quotation): Informal request to suppliers to provide quotes on specific goods or services.

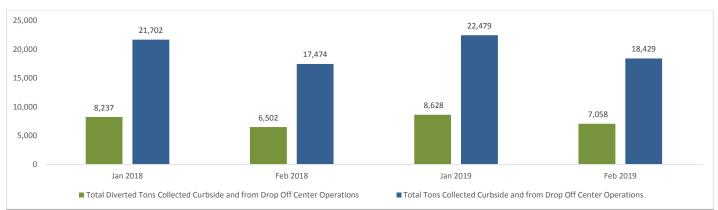
RFQS (Request for Qualifications): Formal solicitation used when qualifications are the main criteria for professional services.

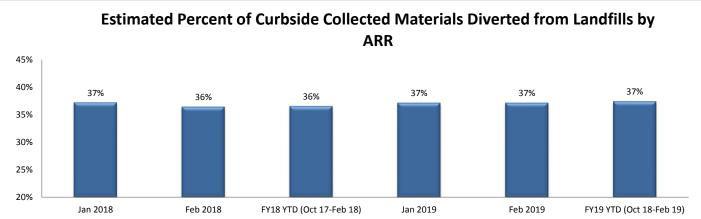
Austin Resource Recovery Curbside Collection and Drop Off Center Operations

| | | • | | LAST FISCAL YEAR | | CURRENT FISCAL YEAR | | | | |
|---------------|---|------------------|-----------------|------------------|---------------|--------------------------------|----------|----------|--------------------------------|-----------------|
| | Description of Services | FY 2017 | FY 2018 | Jan 2018 | Feb 2018 | FY18 YTD (Oct 17-Feb 18) | Jan 2019 | Feb 2019 | FY19 YTD (Oct 18-Feb 19) | FY 2019 Goal |
| | | | | | | | | | | |
| | Tons of curbside Trash | 131,815 | 128,829 | 11,635 | 9,522 | 53,294 | 11,842 | 9,656 | 54,413 | 134,253 |
| p | Tons of Curbside Bulk Disposed | 11,179 | 10,231 | 857 | 685 | 3,693 | 894 | 861 | 4,184 | 11,227 |
| Disposed | HHW Operations Tons Disposed | 471 | 528 | 27 | 30 | 168 | 44 | 43 | 186 | 451 |
| isb | Estimated Tons of Curbside Recycling | | | | | | | | | |
| 0 | Residuals* | 9,471 | 10,642 | 947 | 735 | 4,199 | 1,071 | 811 | 4,984 | 10,670 |
| Tons | Total Disposed Tons Collected Curbside and from Drop Off Center Operations | 152,936 | 150,230 | 13,466 | 10,972 | 61,354 | 13,851 | 11,371 | 63,768 | 156,601 |
| *E | stimated tons of curbside recycling processed b | _ | | | ple route aud | | | | | |
| | Tons of curbside recycling | 49,233 | 48,080 | 4,574 | 3,573 | 20,338 | 4,682 | 3,566 | 20,767 | 51,330 |
| | Tons of Drop Off Center Collections | | | | | | | | | |
| | Recycled/Reused | 3,087 | 3,759 | 267 | 232 | 1,253 | 461 | 369 | 1,981 | 4,453 |
| eq | Tons of Curbside Yard Trimmings | 34,316 | 32,244 | 2,954 | 2,173 | 12,010 | 2,943 | 2,537 | 14,469 | 41,367 |
| /ert | Tons of Curbside Bulk Recycled | 161 | 201 | 24 | 12 | 87 | 27 | 8 | 108 | 165 |
| Ö | Tons of Curbside Brush Collected | 7,367 | 6,292 | 349 | 490 | 2,511 | 452 | 561 | 2,345 | 7,900 |
| Tons Diverted | Tons of Curbside Textiles Collected | 238 | 150 | 11 | 10 | 45 | 13 | 10 | 48 | 157 |
| ř | Tons of Carts Recycled | 197 | 154 | 34 | 0 | 70 | 24 | 0 | 56 | 175 |
| | Total Diverted Tons Collected Curbside and | | | | | | | | | |
| | from Drop Off Center Operations | 94,760 | 91,081 | 8,237 | 6,502 | 36,401 | 8,628 | 7,058 | 39,882 | 105,712 |
| | Tons of Curbside Compost Collected** | 5,069 | 14,414 | 1,162 | 904 | 4,971 | 1,800 | 1,508 | 8,779 | 27,300 |
| **" | Tons of Curbside Compost Collected" is inlcude | d in the "Tons o | of Yard Trimmin | gs Collected" | | | | | | |
| Te | otal Tons Collected Curbside and from Drop Off | | | | | | | | | |
| | Center Operations | 247,696 | 241,311 | 21,702 | 17,474 | 97,755 | 22,479 | 18,429 | 103,650 | 262,313 |
| Es | timated Percent of Curbside Collected Materials Diverted from Landfills by ARR | 37.51% | 36.79% | 37.16% | 36.38% | 36.49% | 37.09% | 37.10% | 37.35% | 39.30% |
| | | | 1 | | | | | | | |
| | Pounds of Trash collected per customer per | | | | | | | | | |
| | pickup | 26.09 | 24.84 | 27.00 | 22.10 | 24.88 | 27.18 | 22.11 | 24.97 | 25.52 |
| | | | | | | | | | | |
| | North and Track and Demokration October | 404.057 | 400 440 | 400.070 | 400.040 | 407.705 | 004.004 | 004.000 | 004.400 | 000 047 |
| - | Number of Trash and Recycling Customers | 194,357 | 199,448 | 198,872 | 198,842 | 197,725 | 201,094 | 201,608 | 201,186 | 202,317 |
| | Pounds of Recycled materials collected per | | | | | | | | | |
| | customer per pickup (every other week) | 19.61 | 18.65 | 21.37 | 16.69 | 19.09 | 21.61 | 16.42 | 19.16 | 19.82 |
| | | | | | | | | | | |
| Po | unds of Yard Trimmings collected per customer | | | | | | | | | |
| <u> </u> | per week | 6.83 | 6.25 | 6.90 | 5.08 | 5.63 | 6.79 | 5.84 | 6.67 | 7.99 |
| | | | | | | | | | | |
| | Number of Yard Trimmings/Organics Customers | 193,110 | 198,325 | 197,598 | 197,609 | 196,738 | 199.986 | 200,497 | 200,119 | 199,199 |
| | 2 | | , | , | , | | 111,000 | | | |
| То | tal tons of Dead Animals Collected from COA rights | . 44 | 36 | 5 | 2 | 18 | 2 | 2 | 14 | 42 |

of-way and the animal shelter

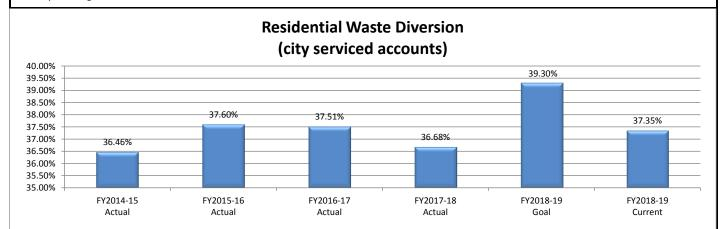
Austin Resource Recovery Curbside Collection and Drop Off Center Operations





| Reporting Status and Diversion Results for All Categories of Waste Generation | | | | | | | |
|---|-----------|-----------|-----------|-----------|-----------|-----------|--|
| Category of Waste Generation | FY2014-15 | FY2015-16 | FY2016-17 | FY2017-18 | FY2018-19 | FY2018-19 | |
| Category of Waste Generation | Actual | Actual | Actual | Actual | Goal | Current | |
| Residential Waste Diversion | 36.46% | 37.60% | 37.51% | 36.68% | 39.30% | 37.35% | |
| (city serviced accounts) | | | | | | | |
| Community Diversion Rate | * | 42.02% | * | * | * | * | |

*As prescribed in the Austin Resource Recovery Master Plan, the Department will conduct a detailed waste assessment study every five years to determine progress toward our Zero Waste goal. The first such study was published in 2015 and is titled Austin's 2015 Community Diversion Study. The study focused on estimating diversion from both ARR-serviced properties and commercial properties. Commercial properties include retail businesses, food service establishments, professional offices, industrial properties, institutional facilities, government facilities, and multifamily properties five units and larger. According to Austin's 2015 Community Diversion Study, Residential Waste Diversion Rate (city serviced accounts) represents approximately 85% of the total citywide wastage.



| Category of Waste Generation | CY 2015 | CY 2016 | CY 2017 | |
|------------------------------|-----------|-----------|-----------|--|
| Commercial Tons Landfilled** | 1,062,012 | 1,152,661 | 1,708,484 | |
| Commercial Tons Recycled** | 550,515 | 360,244 | 722,573 | |
| Commercial Organics Tons** | 556,099 | 206,165 | 97,173 | |

^{**} Numbers reported here are compiled from self-reported data submitted by licensed private waste haulers via semi-annual tonnage reports required under Section 15-6-3 of the City Code on a calendar year basis and as such, ARR does not attest to the accuracy of these amounts. These numbers reflect data from 100-200 licensed haulers (number of haulers varies over time), and include haulers servicing dumpsters, roll-offs, construction and demolition debris, landscaping debris, and metal scrap. These numbers do not reflect all data sources included in Austin's 2015 Community Diversion Study.

Zero Waste Advisory Commission - May 8th, 2019 Single Stream Recycling Statistical Report

FY19: October 18 - March 2019

Texas Disposal Systems (TDS) and Balcones Resources, Inc. (BRI)

| Month and Year | Contractor | Tons Delivered | Con | tractor Paym | ents | Net Value to the City | Landfill Cost Avoidance | |
|-------------------|-------------|----------------------|-----------------------|------------------------|---------------------------|-----------------------------|----------------------------|----------------------|
| | | | Revenue | Processing Cost | Net Amount Due/(Owed) | \$ per ton value | Cost Per Ton | Total |
| October | TDS | 2.292.54 | \$93,700 | \$207,475 | (\$113,775) | (\$49.63) | \$22.52 | \$51,628 |
| 2018 | BRI | 2,907.11 | \$60,090 | \$211,519 | (\$151,430) | (\$52.09) | \$22.52 | \$65,468 |
| 2010 | Total | 5,199.65 | \$153,790 | \$418,994 | (\$265,205) | (ψ32.03) | ΨΖΖ.ΟΣ | \$117,096 |
| November | TDC | 4 000 70 | Ф74.040 | £474.400 | (\$00,000) | (0.50,50) | \$22.52 | £40.570 |
| 2018 | TDS BRI | 1,890.70 | \$71,812 | \$171,108 | (\$99,296) (\$165,951) | (\$52.52) (\$50.96) | \$22.52 | \$42,579 \$73,330 |
| 2016 | Total | 3,256.23 5,146.93 | \$65,141 \$136,953 | \$231,092 \$402,201 | (\$265,247) | (\$50.96) | \$22.52 | \$115,909 |
| | 70107 | 0,1 10.00 | ψ100,000 | Ψ102,201 | (ψ200;211) | - | | ψ110,000 |
| December | TDS | 2,164.25 | \$81,734 | \$195,865 | (\$114,130) | (\$52.73) | \$22.52 | \$48,739 |
| 2018 | BRI | 3,043.88 | \$60,832 | \$219,414 | (\$158,582) | (\$52.10) | \$22.52 | \$68,548 |
| | Total | 5,208.13 | \$142,566 | \$415,278 | (\$272,712) | | | \$117,287 |
| January | TDS | 2,256.70 | \$83,512 | \$204,231 | (\$120,719) | (\$53.49) | \$22.52 | \$50,821 |
| 2019 | BRI | 3,478.81 | \$67,008 | \$243,334 | (\$176,326) | (\$50.69) | \$22.52 | \$78,343 |
| | Total | 5,735.51 | \$150,520 | \$447,566 | (\$297,046) | | | \$129,164 |
| February | TDS | 1,767.72 | \$60,030 | \$159,979 | (\$99,949) | (\$56.54) | \$22.52 | \$39,809 |
| 2019 | BRI | 2,585.31 | \$45,828 | \$192,534 | (\$146,705) | (\$56.75) | \$22.52 | \$58,221 |
| | Total | 4,353.03 | \$105,858 | \$352,512 | (\$246,654) | | | \$98,030 |
| March | TDS | 1,710.00 | \$54,164 | \$154,755 | (\$100,591) | (\$58.83) | \$22.52 | \$38,509 |
| 2019 | BRI | 2,782.95 | \$45,917 | \$204,194 | (\$158,277) | (\$56.87) | \$22.52 | \$62,672 |
| | Total | 4,492.95 | \$100,081 | \$358,949 | (\$258,868) | | | \$101,181 |
| | FY19 Totals | 30.136.20 | \$789.769 | \$2,395,500 | (\$1,605,732) | | | \$678,667 |