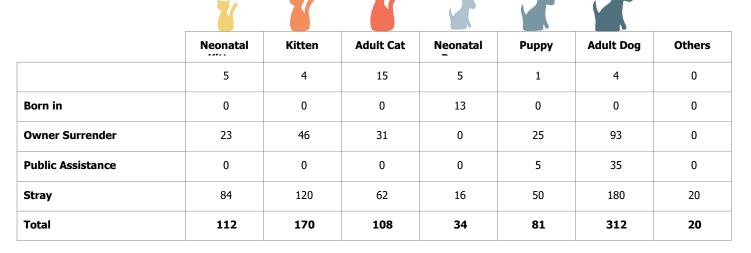
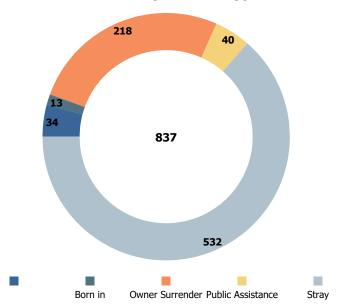
Austin Animal Center Monthly Report October 2020



Austin Animal Center October 2020 Intakes

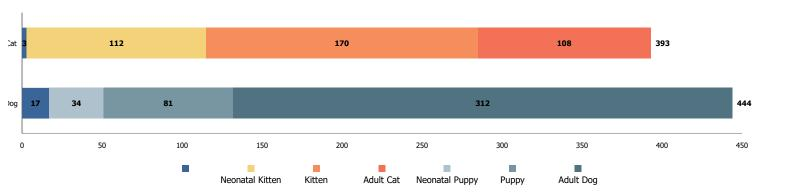


Intakes by Intake Type





Intakes by Age Breakdown

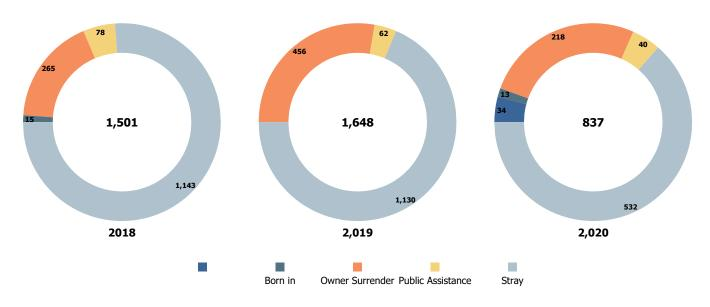




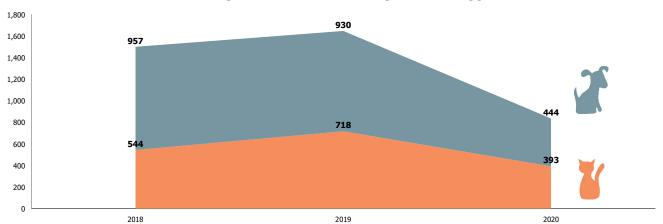
Austin Animal Center October 2018 to 2020 Intakes

Y X	2018			2019			2020		
	Cat	Dog	Total	Cat	Dog	Total	Cat	Dog	Total
	0	0	0	0	0	0	24	10	34
Born in	4	11	15	0	0	0	0	13	13
Owner Surrender	90	175	265	207	249	456	100	118	218
Public Assistance	9	69	78	9	53	62	0	40	40
Stray	441	702	1,143	502	628	1,130	269	263	532
Total	544	957	1,501	718	930	1,648	393	444	837

Yearly October Intakes by Intake Type



Yearly October Intakes by Animal Type

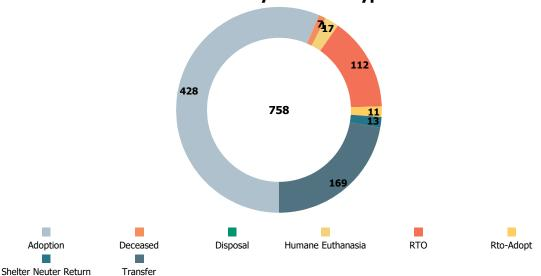




Austin Animal Center October 2020 Outcomes

	Neonatal	Kitten	Adult Cat	Neonatal	Puppy	Adult Dog	Total
Adoption	0	170	49	0	58	151	428
Deceased	4	1	1	1	0	0	7
Disposal	0	1	0	0	0	0	1
Humane Euthanasia	1	2	8	1	1	4	17
RTO	1	2	13	6	8	82	112
Rto-Adopt	0	0	2	0	3	6	11
Shelter Neuter Return	0	3	10	0	0	0	13
Transfer	40	31	18	5	23	52	169
Total	46	210	101	13	93	295	758







Outcomes by Age Breakdown 210 101 357 Cat 93 295 Dog 50 100 150 250 300 350 400 450 200 Neonatal Kitten Kitten Adult Cat Adult Dog

Neonatal Puppy

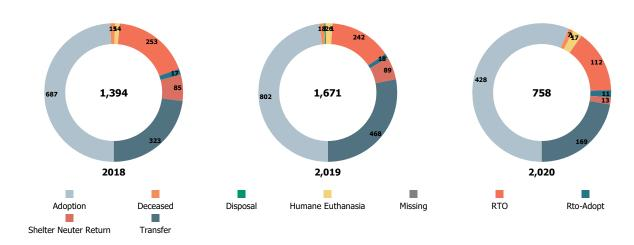
Puppy



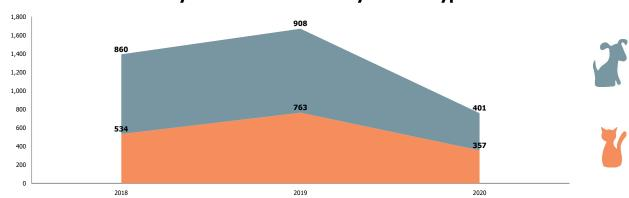
Austin Animal Center October 2018 to 2020 Outcomes

	2018			2019			2020		
	Cat	Dog	Total	Cat	Dog	Total	Cat	Dog	Total
Adoption	274	413	687	362	440	802	219	209	428
Deceased	12	3	15	14	4	18	6	1	7
Disposal	0	0	0	6	1	7	1	0	1
Humane Euthanasia	12	2	14	20	6	26	11	6	17
Missing	0	0	0	0	1	1	0	0	0
RTO	25	228	253	29	213	242	16	96	112
Rto-Adopt	0	17	17	2	16	18	2	9	11
Shelter Neuter Return	85	0	85	89	0	89	13	0	13
Transfer	126	197	323	241	227	468	89	80	169
Total	534	860	1,394	763	908	1,671	357	401	758

Yearly October Outcomes by Outcome Type



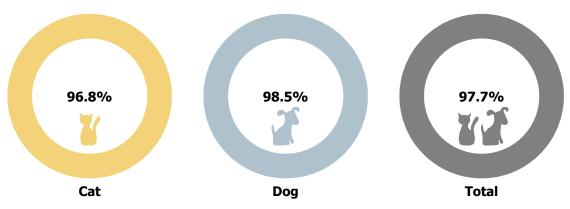
Yearly October Outcomes by Animal Type



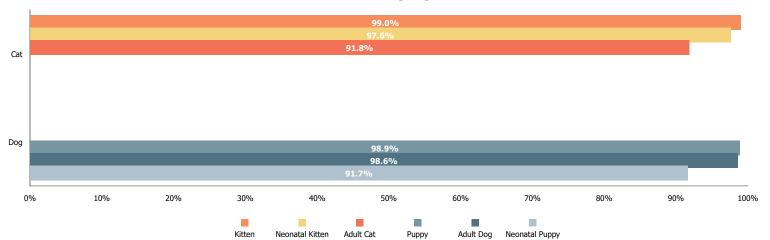


Austin Animal Center October 2020 Live Release Rates





Live Release Rates by Age Breakdown



Yearly October Live Release Rates Compared

