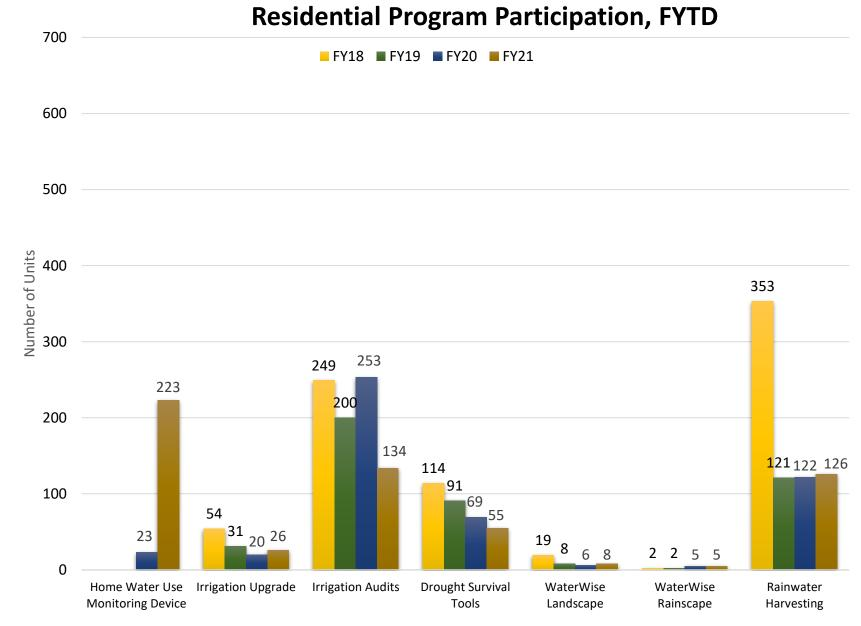


RMC Monthly Report June 2021 FY21

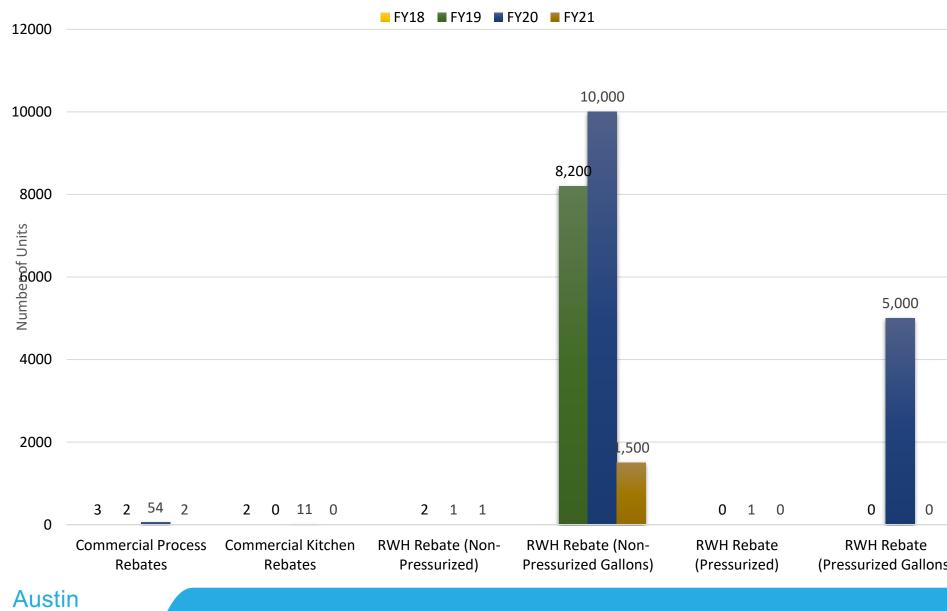
Water Conservation Division City of Austin | Austin Water





Austin

Commercial & Multifamily Program Participation, FYTD

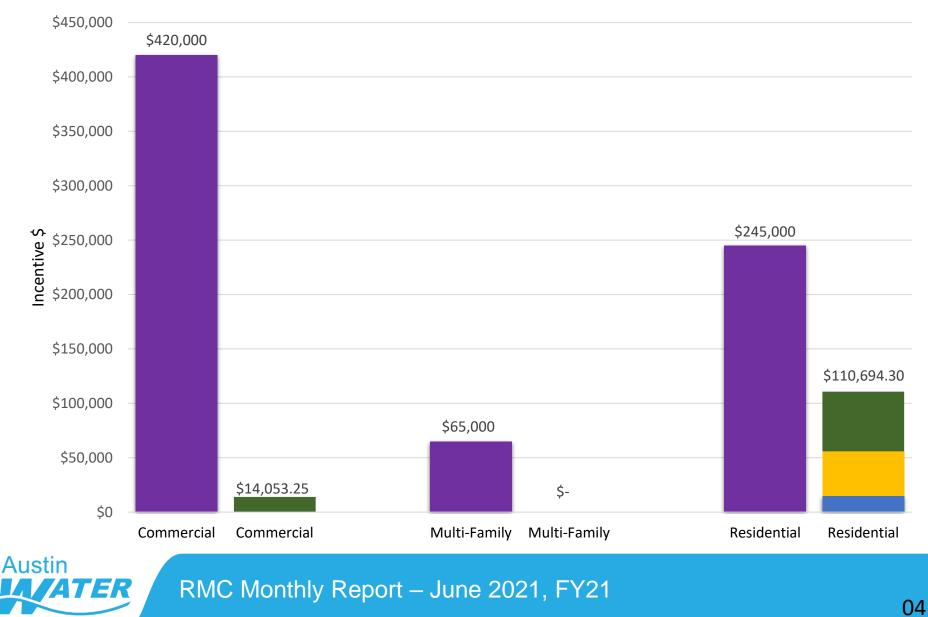


RMC Monthly Report – June 2021, FY21

ER

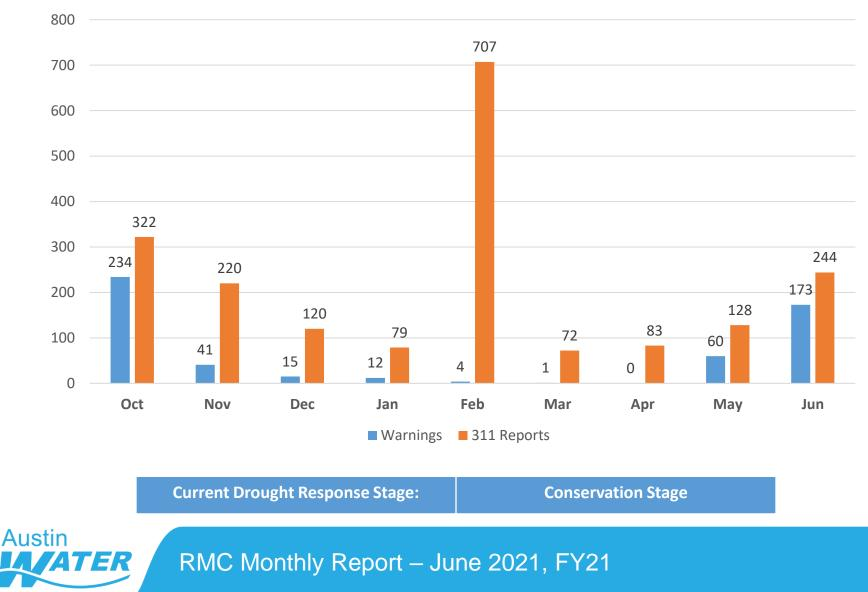
Rebates and Incentives Budget, FYTD

■ FY21 Total Budget ■ Q1 ■ Q2 ■ Q3 ■ Q4

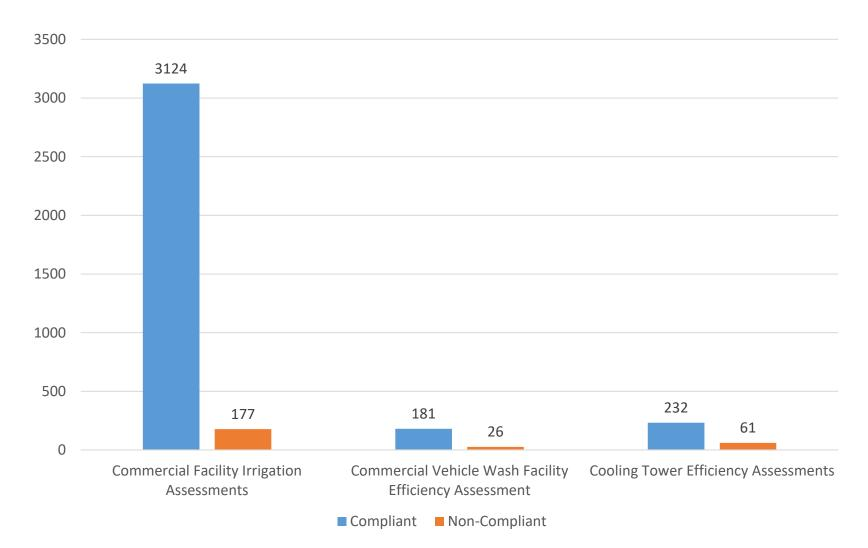


Water Waste/Watering Restrictions Enforcement Activity, FYTD

Warnings Issued and 311 Reports

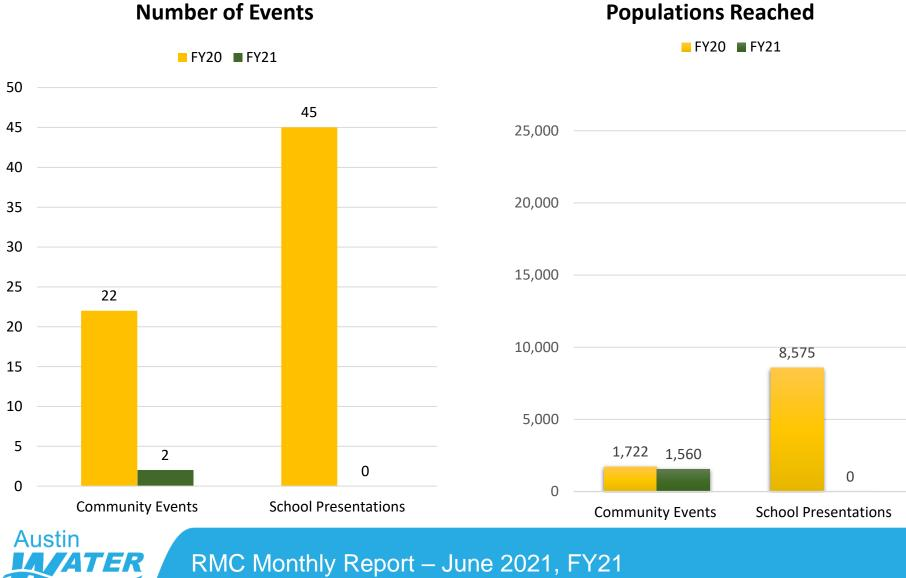


Regulated Compliance Program Activity, April





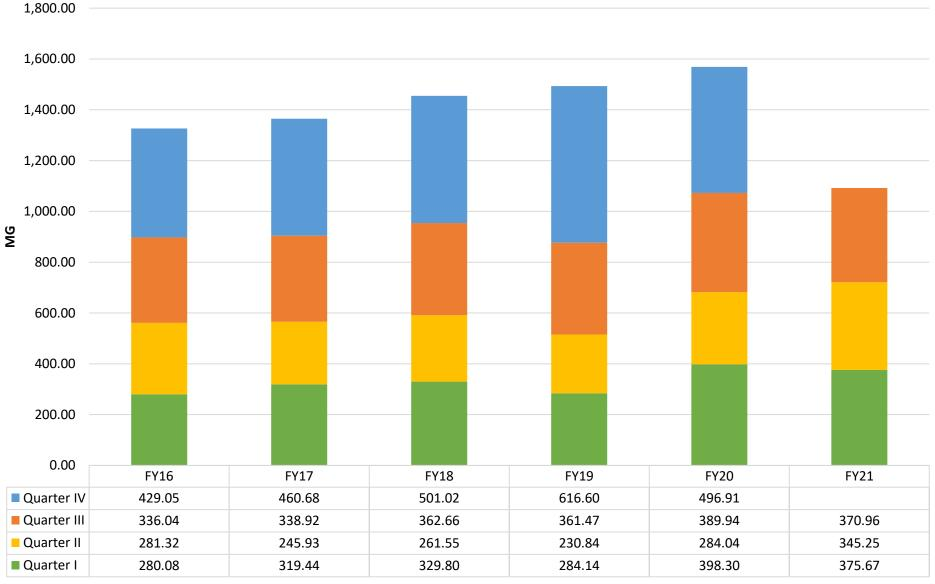
Total Public Outreach Activity, FYTD



Total Social Media Activity, FYTD

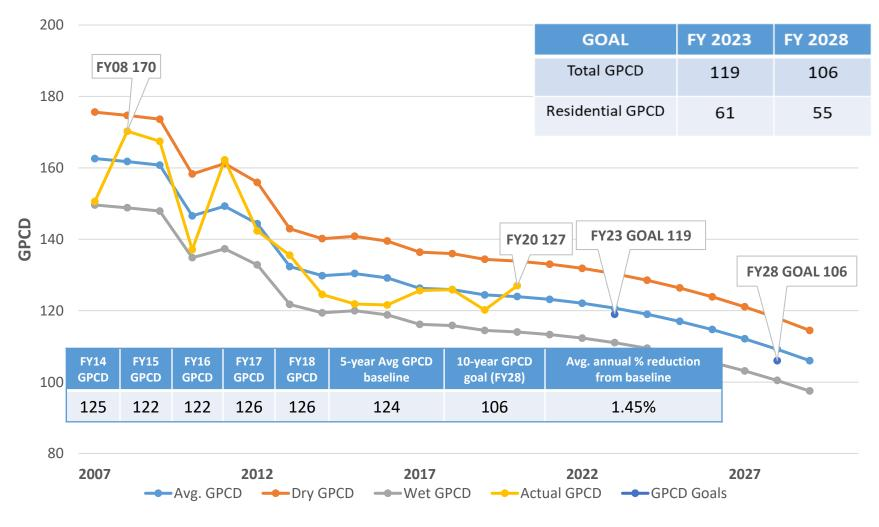
		■ Oct	Nov Dec	Jan 🗖 Feb	Mar Apr	🗖 May 🗖 Jun		
18	3,000,000				-			
16	5,000,000							
14	4,000,000							
	2,000,000							
Number of Interactions	0,000,000				_			
umber of l 	3,000,000							
	6,000,000							
Z	4,000,000							
2	2,000,000							
	0							
		Facebook		Twitter Monthly activity by platform			Instagram	
Austin L/ATER RMC Monthly Report – June 2021, FY21								

Reclaimed Water Usage



Austin

Water Use - Gallons Per Capita Per Day (GPCD)

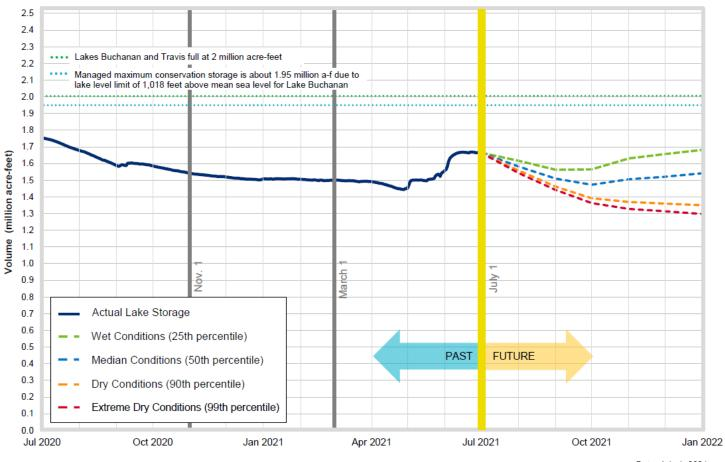




Multi-Year Daily Water Usage -2007 "Wet Year" ----- 2011 "Dry Year" ----- 2021 250.000 200.000 150.000 Usage, MGD 100.000 50.000 0.000 May Sep Feb Mar Apr Jun Jul Aug Oct Nov Dec Jan Month



Lakes Buchanan and Travis Total Combined Storage Projections



Date: July 1, 2021 Note: One acre-foot equals 325,851 gallons

Highland Lakes Storage summary as of June 4, 2021 Combined lake storage: 1.613 million acre feet Combined reservoir total: 80%

Austin

TER

RMC Monthly Report – June 2021, FY21

City of Austin Drought

Conservation Stage:

Contingency Plan

Stage Triggers:

Above 1.4 MAF

Stage I:

1.4 MAF

Stage II:

Stage III:

600.000 AF

Emergency

Catastrophic event

including prolonged

Response

Stage IV:

drought

900,000 AF

Drought Response



Water Conservation Division City of Austin | Austin Water

