Austin Energy Operational Update Q3 FY21

Austin Energy Utility Oversight Committee – August 2021

Sidney Jackson
Chief Operating Officer, Austin Energy





August 2021

Austin Energy Operational Update Discussion Topics





Performance

Carbon Footprint

On-Site Energy Resources

Future State



Austin Energy Operational Update Performance



Commercial Availability & Start Success

Commercial Availability

| Generation Resource | Target Seasonal Commercial % Availability | Commercial Availability Actuals (%) | |
|--------------------------|---|-------------------------------------|----------------|
| | | Q2 FY21 AVG | Q3 FY21 AVG |
| Decker Steam Units | 95 | 91 | 94 |
| Sand Hill Combined Cycle | 95 | 98 | 63.9 |
| Fayette Units | 97 | 100 | 90.2 |
| South Texas Project | 100 | 91 | 87.2 |

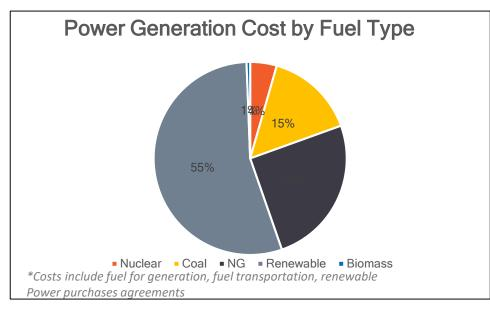
Commercial Availability values reflect maintenance or refueling outages typical for this period

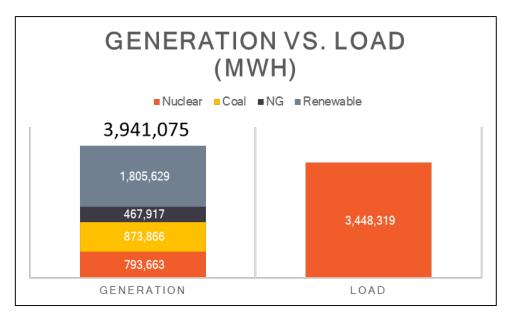
Start Success

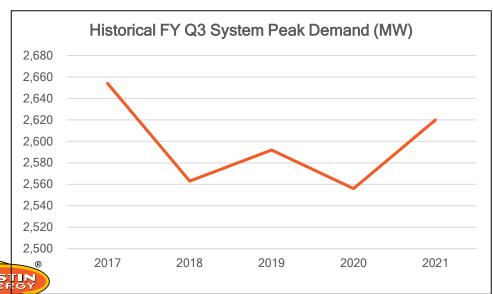
| | | Start Success Actuals (%) | |
|----------------------------|-------------------------|---------------------------|----------------|
| | Start Success Target(%) | Q2 FY21 AVG | Q3 FY21 AVG |
| Simple Cycle Start Success | 99 | | 100 |

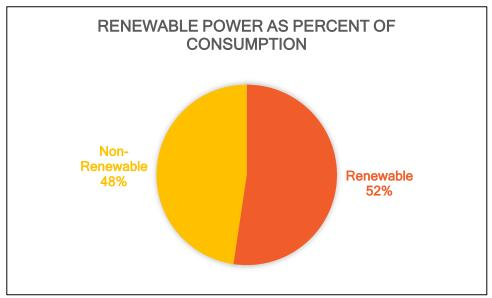


Net Generation and Load Analysis FY 2021 Q3









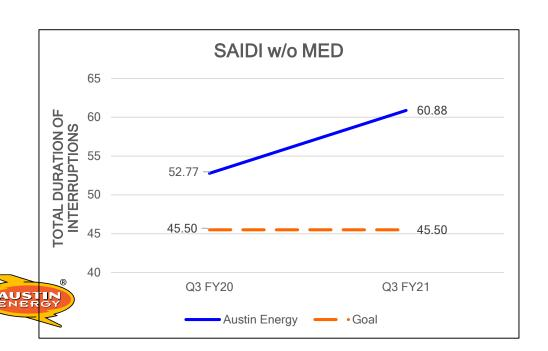
System Reliability

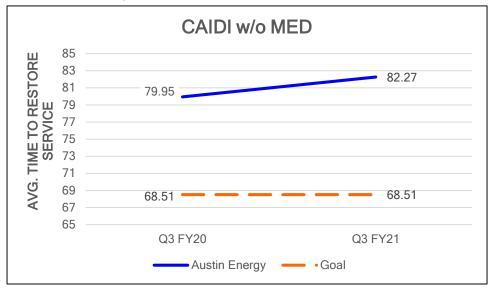
CAIDI = Customer Average Interruption Duration Index *Average time to restore service.*

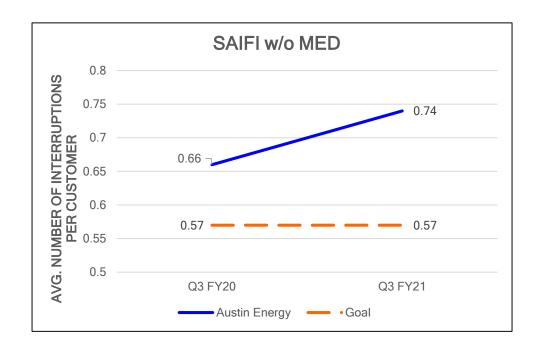
SAIDI = System Average Interruption Duration Index Total duration of interruptions for the average customer, during a period of time.

SAIFI = System Average Interruption Frequency Index How often the average customer experiences a sustain interruption, over a period of time.

MED = Major Event Days



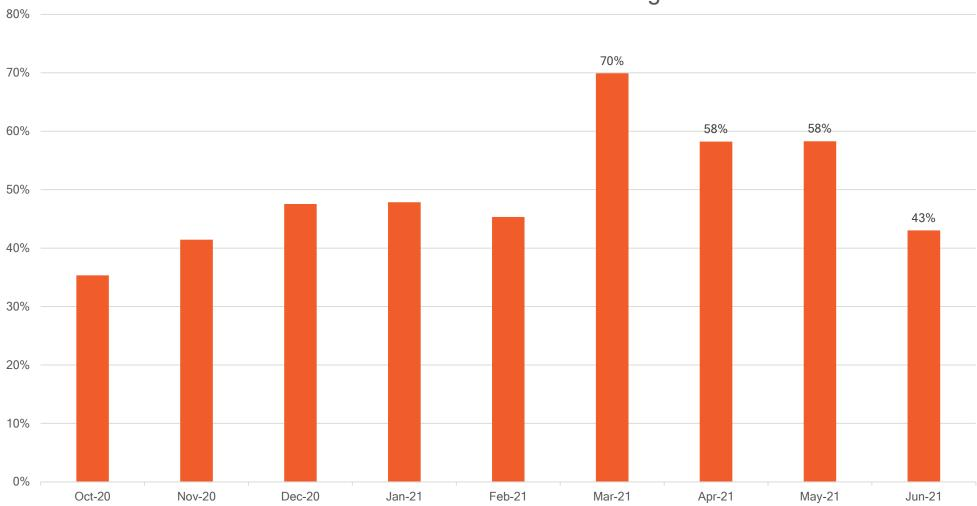




Austin Energy Operational Update Carbon Footprint



Renewable Generation as a Percentage of Load





Environmental Focus Reducing our Carbon Footprint

Key programs and projects designed to:

- Expand Renewable Portfolio
- Integrate Distributed Energy Resources



Austin-Bergstrom Airport Project (ABIA):

- New solar array completed: 1.8MW locally-generated renewable energy
- The equivalent energy to supply 160 homes/year
- Solar panels equal the distance of 2 football fields and sit atop ABIA Blue garage
- Awaiting final administrative step: Certificate of insurance, expected any day
- Project closed out in July 2021 and fully operational.

New Wind and Solar Resources:

- Gulf Wind (170 MWs) original contract went COD on May 12, 2021.
- East Blacklands aka Pflugerville Solar (144 MWs) went COD on July 15, 2021.
- Aragorn Solar (180 MWs) has an expected COD of October 2021
- Pandora Solar (250 MWs) is an outer year PPA with an unchanged expected COD of December 2023



Austin Energy Operational Update District Cooling Projects



Key District Energy & Cooling Activities

District Cooling Plant #3 (Downtown, Crescent Tract)

Constructing 10,000 ton chilled water plant for the Downtown System

- Construction of project is almost complete.
- Working towards obtaining Certificate Of Occupancy and addressing inspection punch-list items
- Turnover to AE Operations anticipated in August 2021

Austin Community College Highland Campus

Constructing a 6,000 ton chilled water plant with Thermal Energy Storage

- Initial phase will be for 4500 tons based upon campus needs.
- Changes initiated by the customer (ACC) to include a well on site
- Cost of this change is approx. \$1 million but will save several million over the lifecycle of the plant
- Final completion of project altered by 4 months
- Beneficial use of the plant will be October 2021
 - On-Target for substantial completion in Q4 2021

Mueller Energy Center #2 (Mueller Redevelopment Zone)

Constructing a 6,000 ton chilled water plant with Thermal Energy Storage

- Project still in the design phase.
- Plant status under evaluation due to budget increase
- Decision how move forward is InProgress.



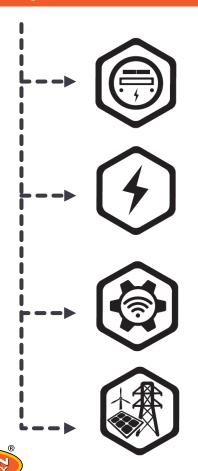
Austin Energy Operational Update Future State



Grid Resilience

AE Strategic Goals 2020-2025





Improve Distribution System Reliability

Identify, Rank, and Address feeder maintenance needs in areas historically beset by outages. Identify, Rank and Address system hardening needs in areas most susceptible to wildfire risk.

Phase I - Top 10 Feeders in both Performance and Wildfire Criticality addressed (CY/2021)

Improve Substation Reliability

Evaluate substation equipment operation and address legacy equipment needs.

Phase I - Fiskville Substation Upgrades (COMPLETE)

Phase II- Slow Breaker Operation - Review, Rank and Schedule Substation Breakers for maint. and remediation

Improve Underground Network Reliability

Starts with enabling greater Visibility to our downtown network through the integration of our network model into our Advanced Distribution Management System

Phase I - Network fully Modeled in ADMS - (Q3/2020) (COMPLETE)

Phase II - Enhance model through GIS/ADMS to increase system mapping and visibility-Primary-(Q2/2021) (COMPLETE)

Phase III - Enhance model to increase system mapping, visibility; support analysis of load and flow (Q1/2022)

Transmission System of the Future

As part of the 2030 generation plan, Austin Energy is commissioning a Transmission system study that will investigate ways to achieve our goals set forth in the plan while compensating for the loss of generation plants.

Phase I - Development of evaluation criteria (Q1/2021) (COMPLETE)

Phase II - Develop SOW for RFP release (Q3/2021) (COMPLETE)

Phase II - Evaluating RFP bid responses (ongoing)

Austin Energy Operational Update Appendix

