

Alternative Gardening and Watering Methods

Grow Green Professional Landscape Training February 24, 2015

Meredith Gray City of Austin Parks and Recreation Department Chris Sanchez City of Austin Parks and Recreation Department



Zilker Botanical Garden Austin Area Garden Center





Vegetable Gardening Methods

- Types of Veggie Garden Beds
- Square Foot Gardening
- Companion Planting
- Double-Dig Method
- Garden Templates
- Hugelkultur
- Ollas
- Wicking Beds

Types of Veggie Garden Beds



In-ground plots using existing soil



Container gardening



Raised beds with wooden frames, 4' x 8'



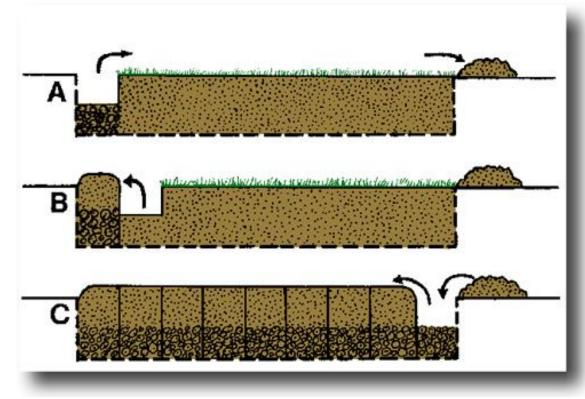
Elevated beds - may be ideal for seniors and ADA access

Square Foot Gardening



• Divide growing area into small square sections to plant intensively with different plants in each square

Double-Dig Method

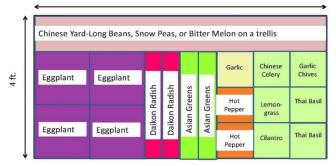


For a well-drained bed with deep, loose soil...

- Remove the topsoil the depth of a spade-head (at least 12 in)
- Set that soil aside and loosen the subsoil with a garden fork
- Return topsoil with any added amendments like compost
- Fill the LAST trench with soil excavated from the first

Garden Templates

- Can help you map out what you want where in advance
- Great for school gardens, church gardens





8 ft.

Compact

Compact

Tomato Plant

Tomato Plant

Compact

Compact

Tomato Plant

4 ft.

Tomato Plant

Bush Zucchini

or Summer

Squash

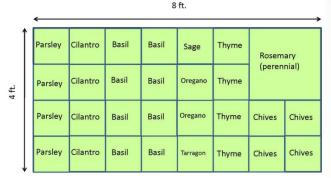
Bush Zucchini

or Summer

Squash

Basil

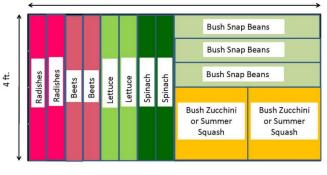
Basil



Culinary Herb Garden

Thyme, Chives, Oregano, Tarragon, Sage, and Rosemary are perennials

8 ft.



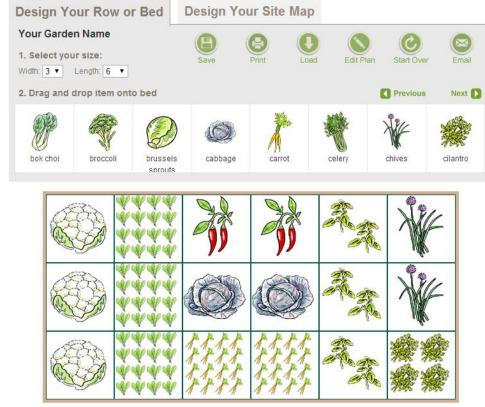
Summer Only Garden

Fall Garden

http://thedemogarden.org/garden-templates/

Garden Templates

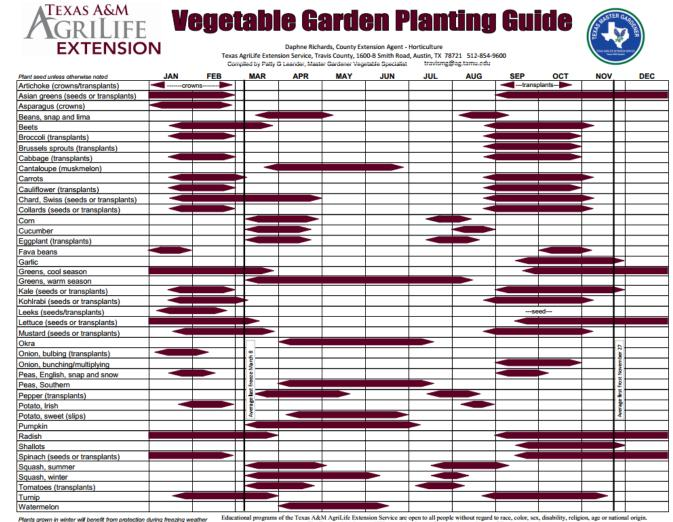




http://www.gardeners.com/on/demandware.store/Sites-Gardeners-Site/default/Page-KGPJS



Garden Resources



Plants grown in winter will benefit from protection during freezing weather Plants grown in late summer will benefit from shade cover during establishment between the summer will benefit from shade cover during establishment between the summer will benefit from shade cover during establishment between the summer will benefit from shade cover during the summer will be summer will

Companion Planting

Compatible pairings:

- Beans with cucumber, peas, and lettuce
- Broccoli with Onion
- Cauliflower with Celery
- Eggplant and spinach
- Leeks with carrots
- Lettuce with strawberries or radishes
- Onions with bell pepper
- Potatoes with sweet corn
- Squash with sweet corn
- Swiss chard with Onions

Incompatible pairings to avoid:

- Asparagus and Garlic
- Beans and Onions
- Beets and Beans
- Broccoli and Beans
- Cabbage and Strawberries
- Carrots and Celery
- Corn and Tomatoes
- Onions and Peas
- Potatoes and Tomatoes



Hugelkultur

- Essentially, making raised garden beds filled with rotting wood
- Use up rotting wood, twigs, branches and even whole trees that would otherwise go to the dump or be burned
- Avoid using cedar, walnut or other tree species deemed allelopathic.



raised garden bed hugelkultur after one month



raised garden bed hugelkultur after one year



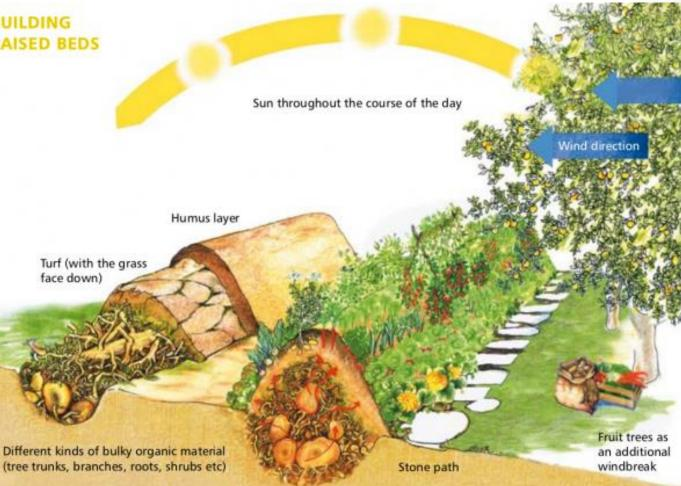
raised garden bed hugelkultur after two years

Credit: Paul Wheaten, http://www.richsoil.com/hugelkultur/



Hugelkultur

BUILDING RAISED BEDS



Hugelkultur Basic Steps

- Select area approx. 6 feet by 3 feet
- Gather material:
 - fallen logs, branches, fallen leaves
 - nitrogen-rich material (kitchen waste/manure)
 - top soil
 - mulching material (such as straw)
- First layer: logs
- Second layer: branches, twigs (roughly til it's 3 feet high)
- Water these layers
- Fill in the space between with leaf litter, manure, kitchen scraps
- Top off the bed with 1-2 inches of top soil and a layer of mulch



Waterwise Gardening Methods



Drought Restrictions: Alternative Compliance for Vegetable Gardening

- Austin City Code now allows an exemption to drought restrictions that permits watering of vegetable gardens using:
 - Hand watering
 - Soaker hoses
 - Drip irrigation

Caveats:

NO sprinklers, no unattended watering



Ollas Are Drought-Friendly



- Unglazed clay pots buried in soil with neck exposed
- Water through top opening, water seeps out naturally at steady rate to ensure constant water source at the roots
- Results in fewer weeds, less evaporation, no soil compaction

Wicking Bed Construction



Location: Zilker Botanical Garden

Wicking Bed Construction



Location: Zilker Botanical Garden



Planting

- Resources for planting assistance
- Resources for planting techniques
- Innovative planting and gardening resources
- Austin Grow Green program support

THANK YOU! Any questions?

Special thanks to: Cullen Finnegan, PARD (wicking bed expert) Liz McVeety, PARD

Please visit the wicking bed at Zilker Botanical Garden, and the hugelkultur beds at Blackshear Community Garden!

Recommended Books:

How to Grow More Vegetables, John Jeavons The New Central Texas Gardener, Cheryl Hazeltine & Barry Love ac