

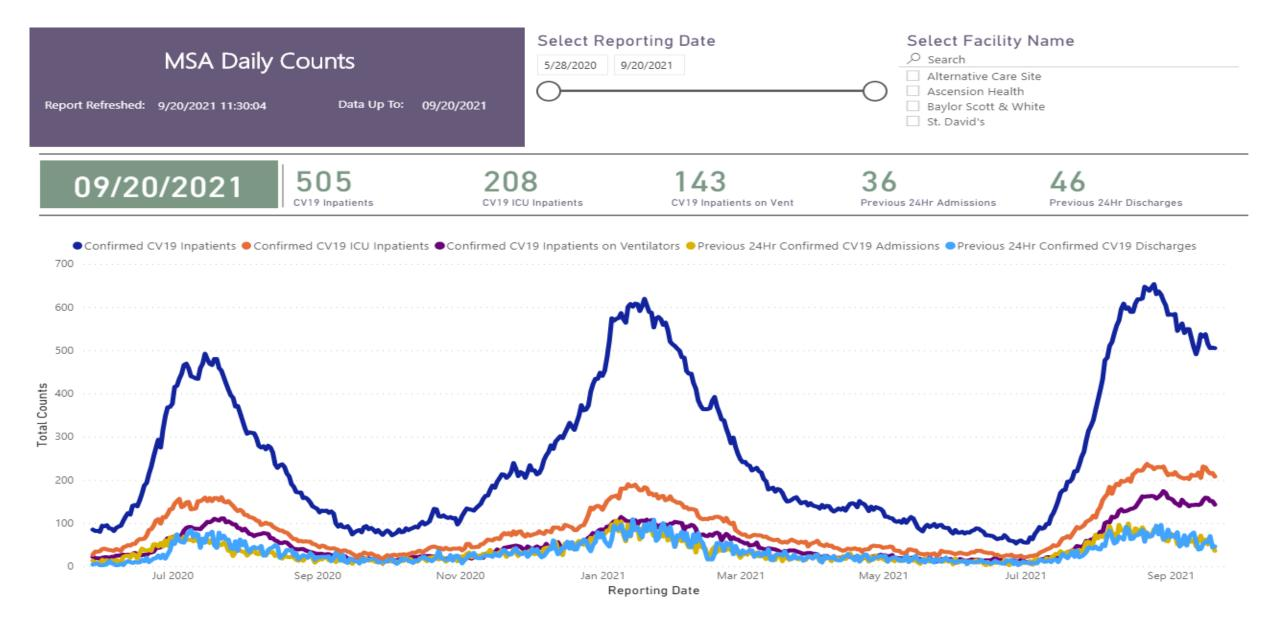
PREVENT. PROMOTE. PROTECT.

# COVID-19 Update September 21, 2021

### DESMAR WALKES MD, HEALTH AUTHORITY/MEDICAL DIRECTOR CITY OF AUSTIN/TRAVIS COUNTY

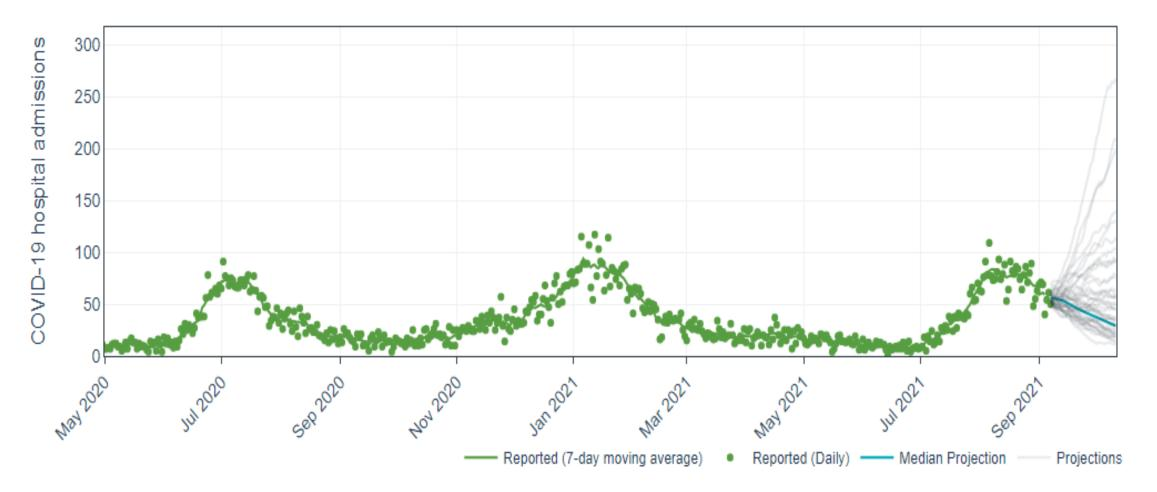








#### Daily COVID-19 Hospital Admissions in the Austin-Round Rock MSA (7 day moving average)



Click and drag on the plot to zoom-in and double-click to zoom-out completely. The icons at the top right of each graph will provide you with additional options.

## SARS-CoV-2 Delta Variant 99%

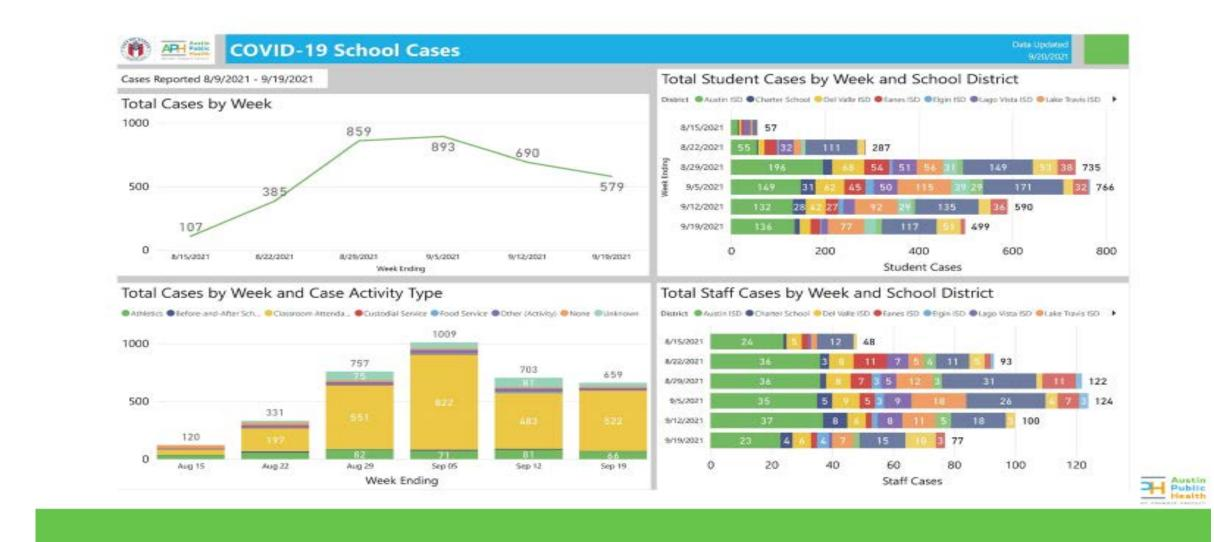
After Delta became the most common variant,\* fully vaccinated people had reduced risk<sup>†</sup> of...

INFECTION	HOSPITALIZATION	death
	accination offers stron tection against COVID bit.ly/MMWR91021	

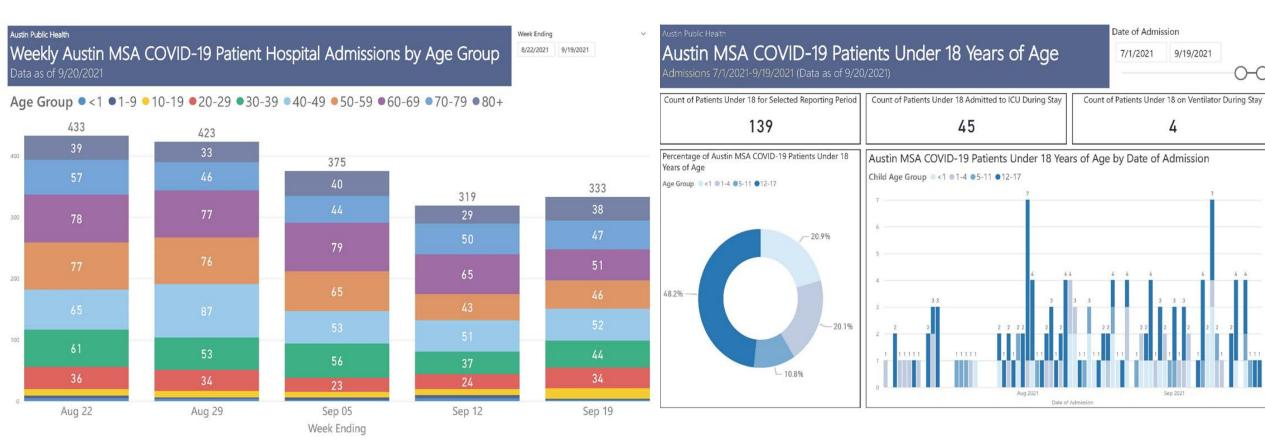
#### Use the controls to focus on a specific region and/or 1-week interval HHS Region Week Ending Nowcast On USA 9/11/2021 Ŧ Nowcast Off United States: 6/6/2021 - 9/11/2021 United States: 9/5/2021 - 9/11/2021 NOWCAST \*\* \*\* USA 90% WHO label Lineage # Type %Total 95%PI 0.0-0.2% Alpha B.1.1.7 VOC 0.0% 80% Beta B.1.351 VOC 0.0% 0.0-0.2% P.1 0.0-0.2% Gamma VOC 0.0% 70% Delta B.1.617.2 VOC 99.4% 98.6-100.0% 60% AY.1 VOC 0.2% 0.0-0.7% B.1.617.2 B.1.617.2 B.1.617.2 B.1.617.2 B.1.617.2 B.1.617.2 AY.2 VOC 0.1% 0.0-0.5% $\sim$ 617. B.1.617. $\sim$ 50% 617. B.1.617.2 ÷ Eta B.1.525 VOI 0.0% 0.0-0.2% $\sim$ сi Ш .1.617. ÷ сi lota B.1.526 VOI 0.0% 0.0-0.2% $\sim$ 40% 61 m Карра B.1.617.1 VOI 0.0% 0.0-0.2% 61 mi 30% Mu B.1.621 0.0-0.5% 617 0.1% m N/A B.1.617.3 VOI 0.0% 0.0-0.2% m 20% Other Other\* 0.2% 0.0-0.7% Enumerated lineages are VOI/VOC or are circulating >1% in at least 10% one HHS region during at least one two week period; remaining lineages are aggregated as "Other". \*\* These data include Nowcast estimates, which are modeled projections that may differ from weighted estimates generated at later 6/19/21 7/31/21 8/21/21 9/4/21 9/11/21 6/12/21 6/26/21 7/3/21 7/10/21 7/17/21 7/24/21 8/7/21 8/14/21 8/28/21 dates # Sublineages of P.1, B.1.351 and B.1.621 are aggregated with the parent lineage and included in parent lineage's proportion. Q.1-Q.8 are

aggregated with B.1.1.7. AY.3-AY.25 are aggregated with B.1.617.2.

#### Collection date, week ending





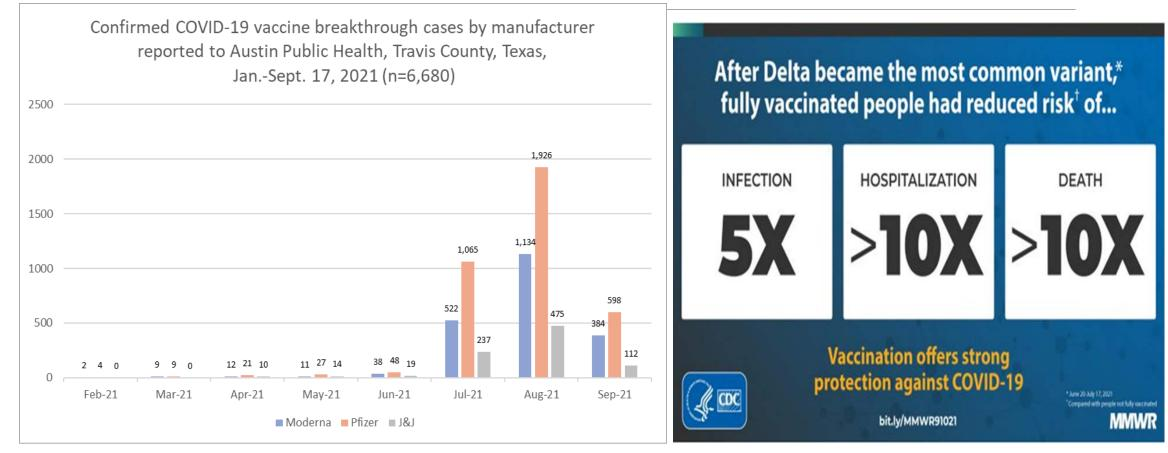


PREVENT. PROMOTE. PROTE

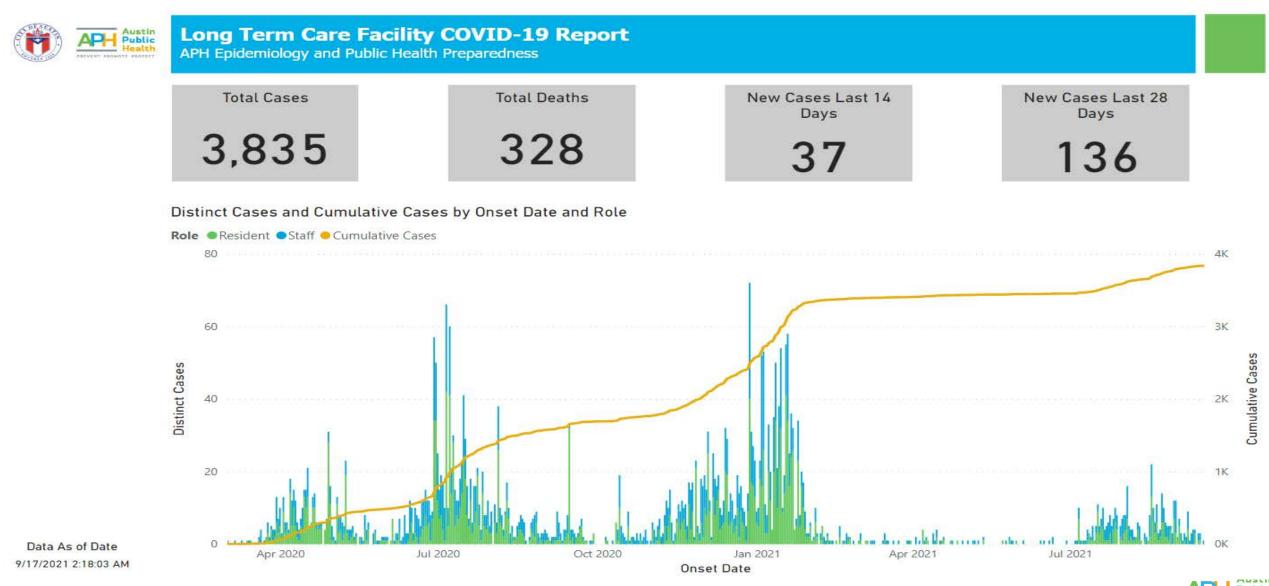
0-0



## 1% Vaccine Breakthrough Cases







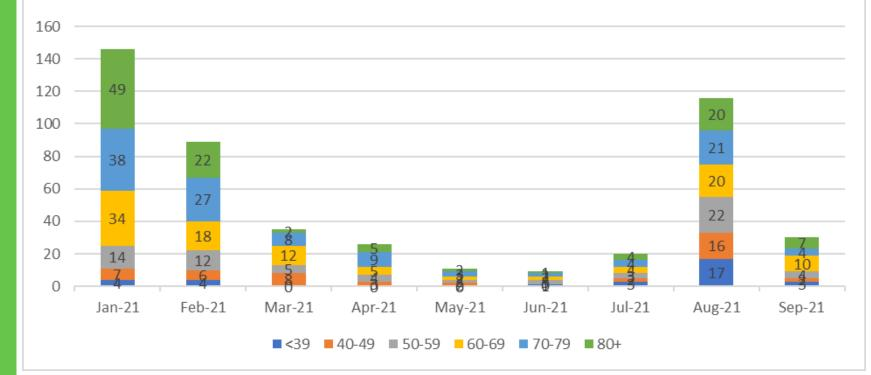
PREVENT, PROMOTE, PROTECT.

## Fatality Statistics

Total Deaths	1055		
Deaths since Jan 2021	482		
Fully Vaccinated	7.9%		
Race/Ethnicity Impact	50.5%		
Sex Impacted	58.5%		

\* No one who died received a third dose of vaccine

COVID-19 associated deaths by age group, Travis County, Texas, Jan. 1-Sept. 17, 2021 (laboratory confirmed cases, n=482)



#### Austin Public Health Austin MSA COVID-19 Travis County Resident Admissions Admissions 8/30/2021-9/12/2021 (Data as of 9/12/2021)



Date of Admission

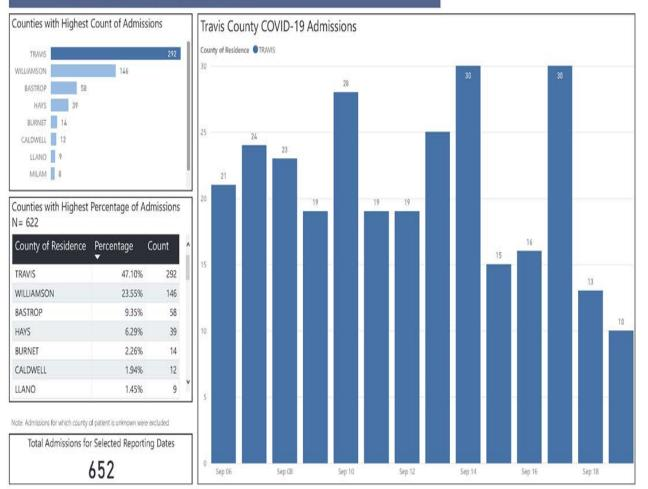
8/30/2021

9/12/2021

#### Austin Public Health Austin MSA COVID-19 Travis County Resident Admissions Admissions 9/6/2021-9/19/2021 (Data as of 9/20/2021)

Date of Admission

9/6/2021 9/19/2021





## Lower Vaccination Rates

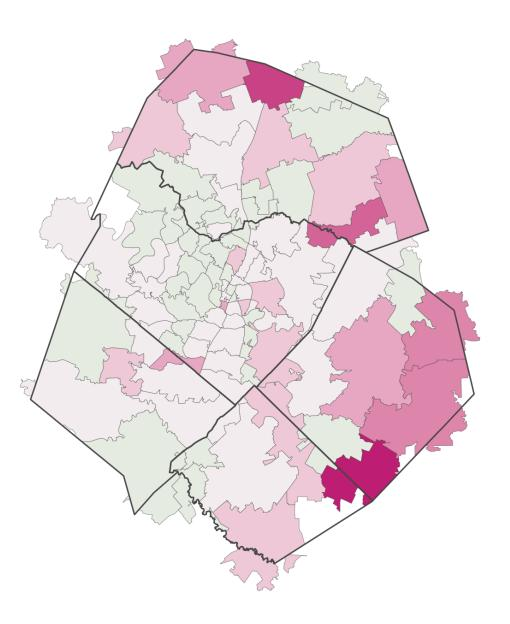
#### =

## Higher Covid-19 Death Rate

County	Deaths per 100k	Percent Fully Vaccinated >12y
Caldwell	245/100K	50.69%
Bastrop	126/100K	54.34%
Hays	106/100K	60.38%
Williams on	86/100K	67.32%
Travis	84/100K	68.7%

#### Four-week icu admissions per 100,000

10 30 50 70 90 110 130



# Thanks to Travis County Residents

- Travis County has 70% eligible people fully vaccinated
- Daily numbers of cases and hospitalizations are declining
- Positivity rate has dropped



# Call to Action to Protect Our Hospitals

> Help us get everyone else vaccinated – Covid-19 and Flu

>Support businesses that are helping us reach our goals

>Wear masks indoors and in places where you cannot safely social distance

>Stay home if you are sick

- Get tested
- See a healthcare provider
- If eligible get referred for Monoclonal Antibody Therapy





PREVENT. PROMOTE. PROTECT.

# Thank you



PREVENT. PROMOTE. PROTECT.

# COVID-19 Operations Update September 21, 2021

ADRIENNE STURRUP, INTERIM DIRECTOR





### **COVID-19 Testing Options**

#### **George Morales Dove Springs Rec Center**

5801 Ainez Dr, Austin, Texas 78744 Tuesday- Saturday

**St. Johns Testing Site** 7211 N Interstate 35 Frontage Rd, Austin, Texas 78752 Tuesday- Saturday

**In-Home Testing** Available Monday through Friday

#### **Facility Testing**

Testing offered to senior living facilities, homeless shelters, and other facilities that have identified one positive COVID-19 case

#### **Mobile Testing**

(Monday- Friday 8 am - 4 pm).

Mobile testing appointments can be made by calling 512-972-5560.

## APH Tests (9/13-9/18): 2,162





## Vaccine Operations State, Regional and Local

Texas: 70.83% first dose, 60.32% fully vaccinated

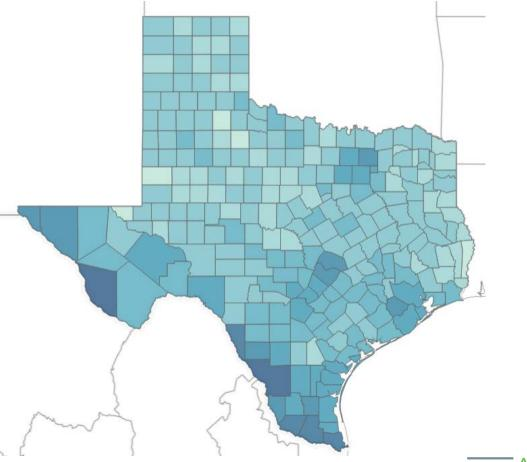
Travis County: 80.28% first dose, 70.03% fully vaccinated

#### Major Metros

- Tarrant: 65.81% first dose, 57.30% fully vaccinated
- Dallas: 70.41% first dose, 59.46% fully vaccinated
- Bexar: 76.12% first dose, 64.99% fully vaccinated
- Harris: 74.91% first dose, 63.30% fully vaccinated
- El Paso: 87.34% first dose, 75.15% fully vaccinated

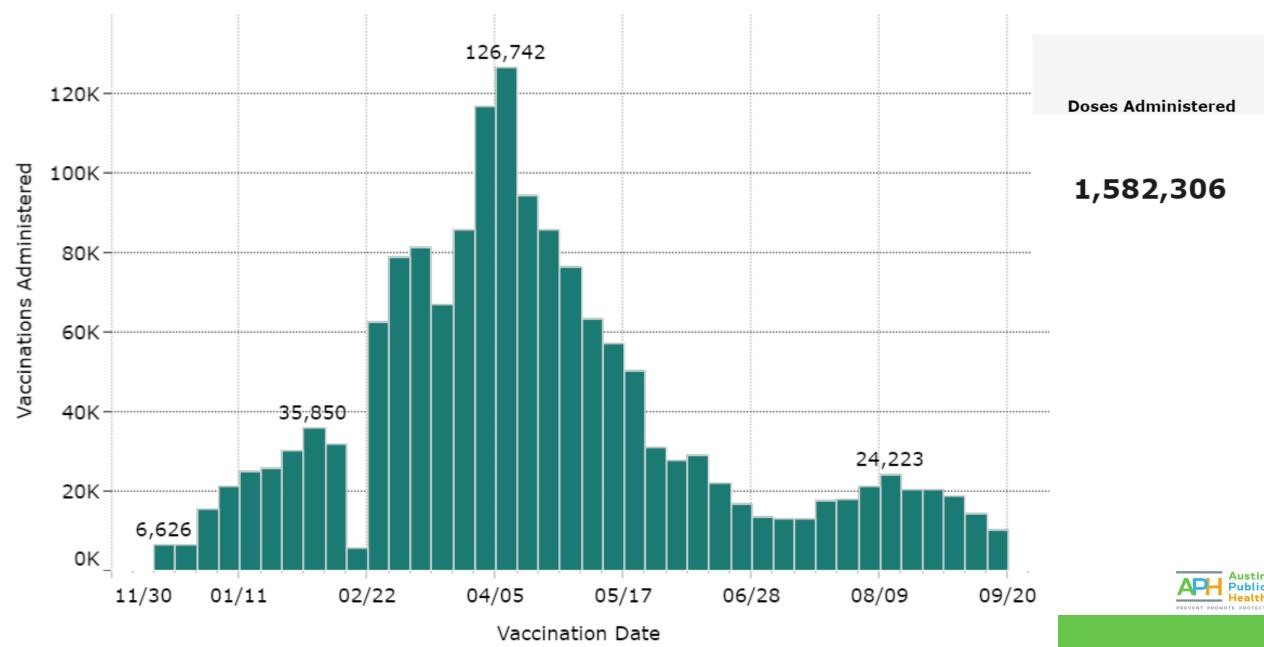
#### MSA and Travis County Bordering Counties

Bastrop:	69.54% first dose, 56.24% fully vaccinated
Blanco:	58.57% first dose, 52.31% fully vaccinated
Burnet:	59.45% first dose, 50.78% fully vaccinated
Caldwell:	63.74% first dose, 52.87% fully vaccinated
• Hays:	72.40% first dose, 61.72% fully vaccinated
<ul> <li>Williamson:</li> </ul>	78.07% first dose, 68.61% fully vaccinated





#### Vaccinations by Week in Travis County



## Travis County Residents Who Have Not Received Second Dose

Vaccinated Proportion of Eligible Population Total Eligible Population (12+): 1,092,827 Population Vaccinated With One Dose, 112,208, 10% Unvaccinated Population Fully Vaccinated, Population, 764,870, 70% 215,749, 20%

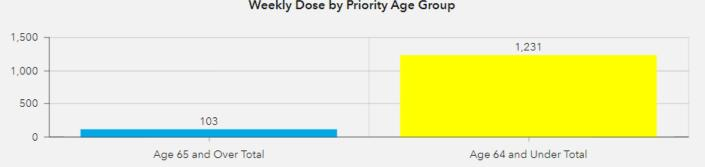


## Vaccine Dashboard Update

Total Administered by Austin Public Health and CommUnity Care

We have administered a total of 539 third doses as of 9/18/2021; detailed data will be updated on the dashboard soon.

Cumulative Doses AdministeredWeekly Doses Administered461,7151,334Cumulative Dose 1Weekly Dose 1248,716501Weekly Dose by Priority Age Group



Source: https://www.austintexas.gov/page/covid-19-dashboards

\*Data for week ending 09/18



## Travis County Vaccine Distribution by Provider



#### Doses Administered by Organization Type

Emergency Services	49,632		
Health Center (Community, Federally Qualified, Migrant, Rural)	56,591		
Hospital	265,537		
Long-Term Care	165		
Medical Clinic/Doctor's Office	151,776		
Public Health/Government	304,971		
Pharmacy	704,917		
Other	47,978		

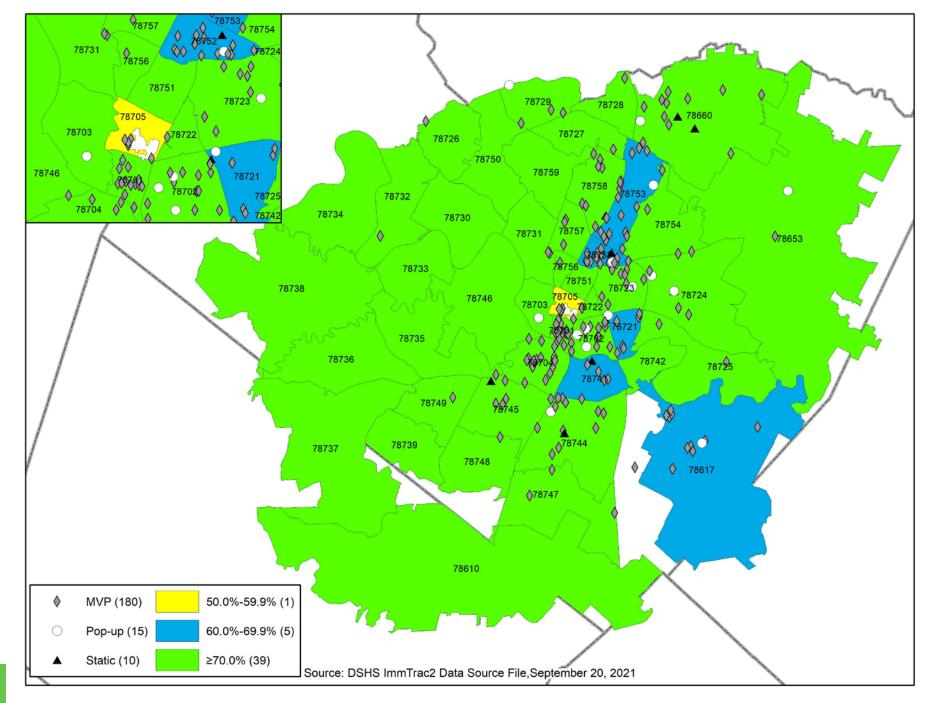


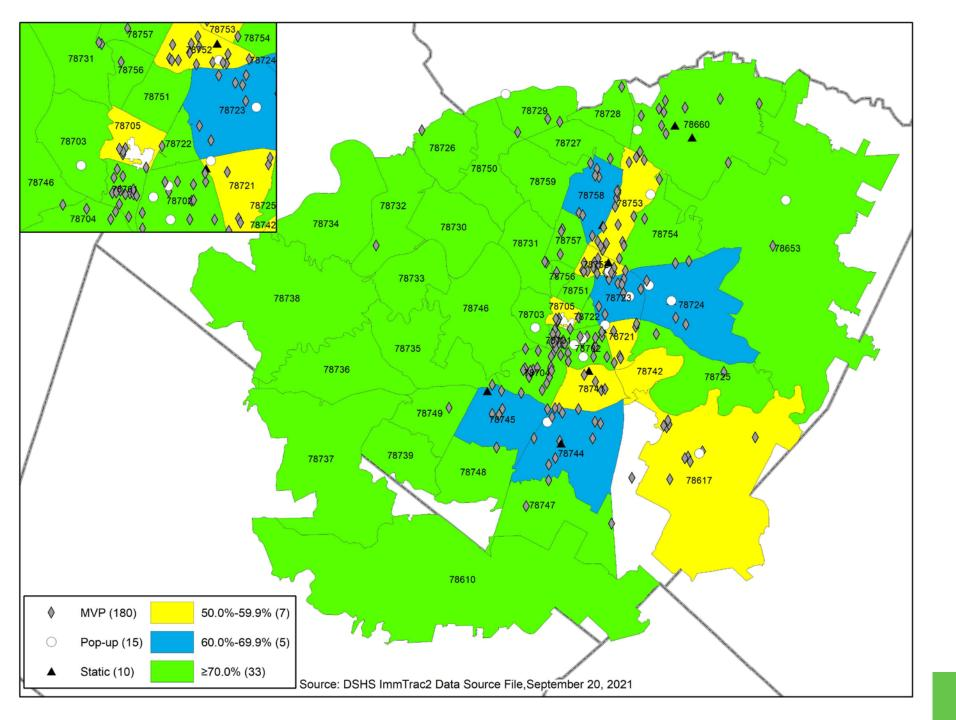
## TXDSHS Vaccine Data for Travis County by Race and Ethnicity

Race	Total Census Population	Estimated Eligible Population (12+)	People Vaccinated with at Least One Dose (Texas DSHS) as of 9/19/2021	People Vaccinated with at Least One Dose Percent		People Fully Vaccinated (Texas DSHS) of 9/19/2021	People Fully Vaccinated Percent	Percent Increase Since 9/12
Asian	83,467	71,782	63,276	88.15%	0.07% (47)	57,384	79.94%	0.35% (248)
Black or African American	104,003	88,403	35,870	40.58%	0.64% (567)	30,252	34.22%	1.04% (923)
Hispanic or Latino	442,687	349,723	198,890	56.87%	0.59% (2,059)	164,661	47.08%	0.87% (3,036)
White	608,874	541,898	374,561	69.12%	0.36% (1,935)	338,587	62.48%	0.74% (3,998)
Other	34,523	24,857	142,350	*		123,121	*	
Unknown			62,131			50,868		
Total	1,273,554	1,076,661	877,078	81.46%	0.90% (9,647)	764,873	71.04%	1.37% (14,794)



# First Dose Vaccinated Population





Second Dose/Fully Vaccinated Population



## Vaccine Operations

#### Walk-Up Clinics (No Appointment Needed)

#### Southeast Branch Library

(Moderna & Pfizer) 5803 Nuckols Crossing Rd Tuesday & Friday: 3PM - 8PM Saturday: 10AM - 2PM

#### Little Walnut Creek Branch Library

(Moderna & Pfizer) 835 W Rundberg Ln Tuesday & Friday: 3PM - 8PM Saturday: 10AM - 2PM For more vaccine event locations visit <u>https://www.austintexas.gov/covid19</u>

#### Ana Lark Center

**(Pfizer)** 1400 Tillery St Tuesday + Friday: 1PM - 7PM Wednesday, Thursday + Saturday: 9AM-4PM

Pflugerville Library (Moderna & Pfizer) 1008 W Pfluger St Wednesday: 2PM-7PM

#### **Delco Activity Center**

**(Moderna & Pfizer)** 4601 Pecan Brook Dr Tuesday-Friday: 9AM-12PM

#### Del Valle Opportunity Center (Pfizer) 5301 B Ross Rd

Saturday: 9AM-2PM

#### **Mobile Operations**

15 Events This Week Including:

•

- Circuit of The Americas
   Boys and Girls Club of Austin
  - North Austin Muslim Community Center Home Visits

ustin ublic ealth

# **Booster Emergency Use Authorization Status**

Advisors to the Food and Drug Administration (FDA) announced Pfizer COVID-19 booster shot is safe, effective and recommended for individuals who have been fully vaccinated at least six months and are:

- 65 years and older;
- At high risk of severe COVID-19; and,
- At high risk of occupational exposure

#### Next Steps:

- Centers for Disease Control and Prevention's (CDC) Advisory Committee on Immunizations Practices (ACIP) meets to further define these groups.
- Meeting will take place Wednesday, September 22.
- Upon CDC and ACIP, Texas Department of State Health Services will issue guidance.
- Local vaccine providers will update clinical protocol based on CDC and DSHS guidance.
- Booster vaccine distribution begins.

#### Evidence Based Recommendations Process





#### Lessons Learned, Community Engagement and Draft Plans



- Memo is being routed to meet 9/21 Resolution deadline
- Presentation for Council draft strategy will be on 9/28
- APH is assessing lessons learned from response operations
- Engaging community to reflect on overall vaccine response operations, advise on lessons learned, and inform plans
- Multiple events will be held to gather input
- Updating Capital Area Vaccine Distribution Plan to incorporate the booster and pediatric strategies.
- Updated draft plans will be posted for community feedback by 9/30.

# Updates on Community Outreach

Outreach goal: to create a safe, comfortable space through trusted community sources to discuss COVID-19 and encourage vaccines.

Efforts include conversations with the public about their knowledge and concerns regarding COVID-19 vaccine and provide information on how to access vaccines, testing and other COVID-19 resources.

The Health Equity Street Outreach Team and Immunizations Education Team conducts weekly outreach:

- local businesses
- churches
- schools

Outreach utilizes Community Health Workers/Promoters, Certified Health Education Specialist, and Public Health Educators.

**Examples of COVID-19** Vaccination Education at Worksites This Month: Four Hands LLC. **Capital Metro Dover Fueling Solutions** Fiesta Mart



#### Picture: 9/1 Fiesta Mart outreach event



#### PREVENT. PROMOTE. PROTECT.

austinpublichealth austinpublichealth Get vaccinated austintexas.gov/COVID19 lovefromatx 🗢 🗢 🖾 🖾 🗃 0 2d Reph View Insights WEVER OOV MASKS Liked by family eldercare and 341 others A REAL PROPERTY OF G Add a comment.

Austin Public Health 🤣 @AusPublicHealth · Sep 19 APH Public En la unión está la fuerza. Las vacunas contra el #COVID19 son seguras, eficaces y la mejor manera de seguir adelante.

Vacúnese 🔆 austintexas.gov/COVID19



Austin Public Health 🥺 @AusPublicHealth · Sep 15 APH Matt Si se vacuna contra el #COVID19 cuando está embarazada, esta protección se extiende a su bebé. La vacuna es segura y eficaz. Empiece su viaje de maternidad con la mejor protección ...

Si está embarazada y tiene preguntas: Llame al: 1-866-626-6847 mothertobaby.org/ask-an-expert



DOES NOT make you FACTS MAGNETIĆ

Austin Public Health 🥝 @AusPublicHealth · Sep 19

تعدادمان مان قدرتمان ميباشد. قهرمان باشيد + برای دريافت واکسن COVID19#

با جامعه خود تماس بگیرید. هر تزریق گامی به سوی آینده میباشد.

austintexas.gov/COVID19


APH Asstin Public Health

None of the ingredients in the vaccine will give you superpowers APH Austin Public Health 

#### Getting vaccinated while pregnant is SAFE!



**Difference between FDA Approval** VAXX FACTS and FDA Emergency Use Authorization (FDA EUA)





PREVENT. PROMOTE. PROTECT.







