## CITY OF AUSTIN



## 2019 CONSULTANT FORUM



## **CONSULTANT FORUM**

February 6, 2019

#### ROLE OF CAPITAL CONTRACTING OFFICE

Vision: To be valuable business partners in Capital Project Delivery.

**Mission:** To administer the procurement of professional and construction services and to execute and manage contracts essential for the delivery of efficient capital improvements resulting in improved quality of life for all City of Austin residents.

#### Goals:

- Provide Exceptional Customer Service;
- Provide Quality Contracting Services;
- Be Good Stewards of Tax Dollars; and
- Promote trust through communication and transparent performance and oversight of Capital Improvement Project contracting activities.

#### FOCUS AREAS

- Cradle to Grave –What that means to YOU
- ☐ Single Point of Contact for Procurement to Contracting process
- ☐ Single Point of Contact for Rotation List Management
- Stakeholder Meetings- Feedback on CCO Processes
- ■Expanded Upcoming Project List:

http://www.austintexas.gov/department/upcoming-projects

- Changes to Consultant Rate Review Process:
- Use of Excel format for rate review submittal
- □Certificate of Overhead Rate form aligned with TXDOT OH Rate process; accept TXDOT Email
- ■Expanded market research: Use of Payscale & Indeed

#### **FOCUS AREAS**

- Changes to Professional Services Rotation List
- ☐ Scope of Services: RL Background, Performance Expectation
- ■Evaluation Criteria: Team's Project Approach, revised Points, added point allocation
- CIP Partners Academy: <a href="http://www.austintexas.gov/department/cip-partners-academy">http://www.austintexas.gov/department/cip-partners-academy</a>
- Be in the know:
- □ Capital News Quarterly Vendor News Letter
- □CCO Mailing List
- Facebook
- Revision to City Code Chapter 2-7, Article 6 Anti-Lobbying and Procurement
- City's interest to provide the most fair, equitable, and competitive process for selection of potential vendors......



## Public Works Department

CAPITAL IMPROVEMENT CONSULTANT FORUM 2019



#### Proposition G: Transportation Infrastructure

Proposition G Total: \$160 million

If approved, this proposition would provide funding for the City to address issues with the City's existing transportation infrastructure, including, but not limited to, street and sidewalk reconstruction and rehabilitation; bridge and structure rehabilitation and replacement; traffic signal upgrades; pedestrian safety improvements; intersection safety projects; and improvement of public spaces through approved Neighborhood Partnering Program projects.

The types of projects and programs to be undertaken as part of this bond proposition, if approved, may include, but are not limited to, the following:

#### Street Reconstruction \$66.5 million

Funding to allow the City to rehabilitate and reconstruct existing streets that are in poor or failing condition, including associated sidewalks, curb ramps, and drainage.

#### Bridges and Structures \$50 million

Funding to allow the City to replace the Redbud Trail/ Emmet Shelton Bridge over Lady Bird Lake, which is beyond its functional design life. This bridge replacement will provide enhanced roadway/pedestrian safety and improved accessibility. Funding may allow for rehabilitation or replacement of Austin's other high-priority bridges and structures.

#### Sidewalk Rehabilitation \$20 million

Funding to allow the City to rehabilitate or replace existing sidewalk infrastructure, intended to enhance connectivity within Austin's sidewalk network. Projects will utilize the 2016 Sidewalk Master Plan/ADA (Americans with Disabilities Act) Transition Plan, with a focus on sidewalks rated as "very high" or "high" priorities.

#### **Vision Zero/Transportation Safety**

\$15 million

Funding for intersection and pedestrians a fety improvements.

#### Signals and Technology \$4.5 million

Funding for safety and mobility improvements; upgrades to signals, controllers, and firmware; expansion of communications systems; and new signal installations.

#### **Urban Trails \$3 million**

Funding to allow the City to enhance its current network of urban trails and their inclusion into the City's public mobility infrastructure system. Austin's existing network of urban trails feature multi-use pathways that provide accessible routes for transportation for all ages and abilities.

#### **Neighborhood Partnering Program**

\$1 million

Funding for the Neighborhood Partnering Program (NPP), which allows citizens to partner with the City to propose small-to medium-scale projects on City-owned property, the purpose of which is to improve the places in which citizens live, work, and play.

#### **Ballot Language:**

The issuance of \$160,000,000 in tax supported general obligation bonds and notes for planning, constructing, reconstructing, and improving roads, streets, intersections, sidewalks, bridges, urban trails and related utility and drainage infrastructure for the roads and streets; improving traffic signal synchronization and control systems; acquiring and installing traffic signals; and acquiring land and interests in land and property necessary to do so; and the levy of a tax sufficient to pay for the bonds and notes.





## Street Reconstruction

#### Street Reconstruction \$66.5 million

Funding to allow the City to rehabilitate and reconstruct existing streets that are in poor or failing condition, including associated sidewalks, curb ramps, and drainage.



## Sidewalk Rehab

#### Sidewalk Rehabilitation \$20 million

Funding to allow the City to rehabilitate or replace existing sidewalk infrastructure, intended to enhance connectivity within Austin's sidewalk network. Projects will utilize the 2016 Sidewalk Master Plan/ADA (Americans with Disabilities Act) Transition Plan, with a focus on sidewalks rated as "very high" or "high" priorities.



## Trails

Next 5 years

An additional 10 miles of trail will require design



#### Capital Improvement Consultant Forum 2019

# Parks and Recreation Department (PARD)

Reynaldo Hernandez, PLA, Project Management Supervisor, Parks and Recreation Department February 6, 2019







#### **2018 GO Bond**

#### **Project Categories**

Building Renovations

Aquatics \$40 M

Infrastructure \$17.5 M

Parkland Improvements \$25 M

\$21.5M

Cultural Centers

□ Total Funding Amount .... \$170.5 Million

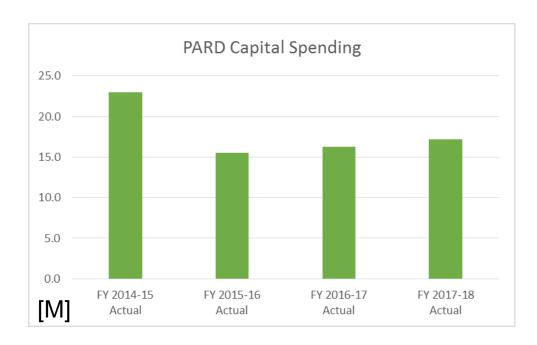




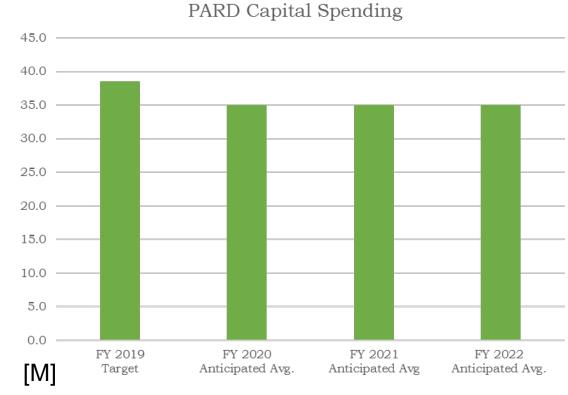




#### **Spending Plans**



**Historical Spending** 



**Current and Anticipated Spending** 







#### **Primary Projects and Scopes**

Aquatic

Colony Park Pool Givens Pool

Building Renovation

Pharr Tennis Center Seaholm Intake Facility Norwood House

Infrastructure

Playscapes
Trails
Parking Lots and Roadways
Athletics
Cemeteries

Parkland Improvements

Metro Parks
District Parks
Neighborhood and Pocket Parks
Greenbelts
Downtown Squares
Master Plans

Cultural Centers

Mexican American Cultural Center
Dougherty Arts Center
Carver Museum
Asian American Resource Center







#### **Other Funding Sources:**

- Hotel Occupancy Tax
- ☐ Parkland Dedication Fees
- Mitigation Fees
- Public/Private Partnerships



Waller Creek







#### **Project Procurement**

- Landscape Architecture Rotation List
- Architecture Rotation list
- Request for Qualifications
- Request for Proposals
- Design Build
- Contract Manager at Risk (CMA@R)











## **Thank You!**

Reynaldo. Hernandez, PLA, Project Management Supervisor Parks and Recreation Department















## Watershed Protection Department

# Austin-Area Capital Improvement Consultant Forum February 6, 2019



#### **WPD Capital Program Management**

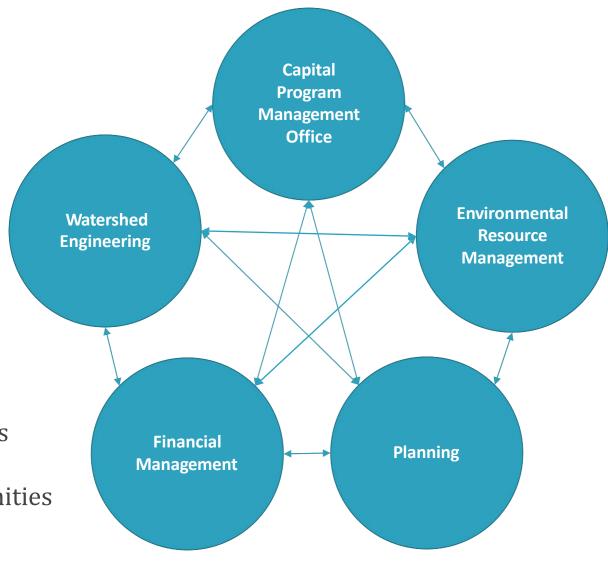
#### **Challenges**

- Legacy development
- Aging infrastructure
- Growth population, infill/re-development
- Public expectations re: level-of-service
- Atlas 14 new rainfall intensity standard
- External processes & timelines

#### **Objectives**

Improvements to:

- Project on-boarding (i.e. new starts)
- Capital project delivery processes
- Funding strategies
- Project tracking and reporting
- Coordinate directly with external support services
- Deploy Asset Management framework
- Identify cross-department coordination opportunities
  - (e.g. dig once with Austin Water, Public Works)





## **Typical Drainage Problems**











#### **Typical WPD Project Types**

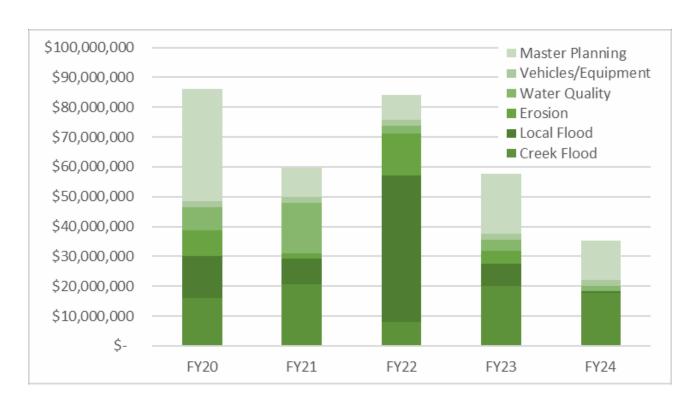
- Storm Drain Systems
- Drainage Channels (Natural and Constructed)
- Stormwater Control Structures (i.e. Ponds)
- Low Water Crossing Upgrades
- Floodplain Studies and Mapping
- Property Buyouts

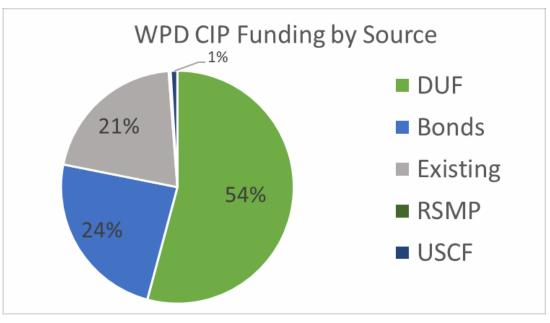






## **WPD 5-Year Funding Plan**







#### **Upcoming WPD Consultant Opportunities:** FY19-24

- Creek Flood Rotation List (02/18/19)
- Local Flood Rotation List (02/18/19)
- Floodplain Mapping Rotation List (04/19)



Stream Restoration and Stormwater Treatment Rotation List (2020)



#### **WPD Engineering Rotation List Disciplines**

#### **Major Scopes**

- Civil Engineering
- Environmental Engineering
- Structural Engineering
- Surveying
- Geotechnical Engineering

#### **Team Structure Experience**

- Hydraulics & Hydrology (1-D and 2-D modeling)
- Stream geomorphology/riparian restoration
- •Storm water quality treatment
- Asset management
- COA permitting
- Construction in the ROW
- Austin environmental & floodplain regulations
- Coordination with other COA departments







#### CAPITAL IMPROVEMENT PROGRAM

**CONSULTANT FORUM** 



## Capital Programs

- Bikeways
- Parking
- Streets- Capacity
  - Corridor Construction Program
  - Regional Projects (RM620 and FM 2222)
  - E 51<sup>st</sup> Street
  - Lakeline Blvd. and Braker Ln. Extensions
- Streets <u>Safety</u> (Intersection Safety, LATM)
- Traffic Signal and Systems
- Transit Enhancement Program



## 2016 Mobility Bond Funding



Total = \$720 million

- Corridor Improvements\$482 million
- Regional Mobility \$101 million
- □ Local Mobility \$137 million
  - Bikeways \$20 million
  - IntersectionSafety/Vision Zero \$15million







## 2018 Mobility Bond Funding

- □ Signals and Technology \$4.5 million
- Vision Zero/Transportation Safety \$15 million
  - □ Intersection Safety \$11 million
  - Pedestrian Safety \$4 million





#### Consultant Opportunities

- On-Call Transportation Engineering Services
  - Engineering Design
  - Engineering Studies
  - Speed Studies & Data Collection
- Roadway Design Services (CAMPO Grant Projects)
- Staff Augmentation (Hybrid) Contract
  - Development Review
  - ROW Services
  - Scoped Work
- Public Engagement Services (sub-opportunity)



## Consultant Opportunities (Contd.)

- Transportation Management Center Augmentation
   Contract expected start date Oct 2019
- Signals/Communication Plan RFQ expected Fall2019
- Emergency Vehicle Preemption RFQ expected Fall 2019
- Signal and PHB Warrant Studies (on-going need)
- Signal and PHB Design (on-going need)



#### Thank You!



Amica Bose, P.E., Supervising Engineer Amica.Bose@austintexas.gov







# **Capital Improvement Consultant Forum FY19-23 CIP Plan Highlights**

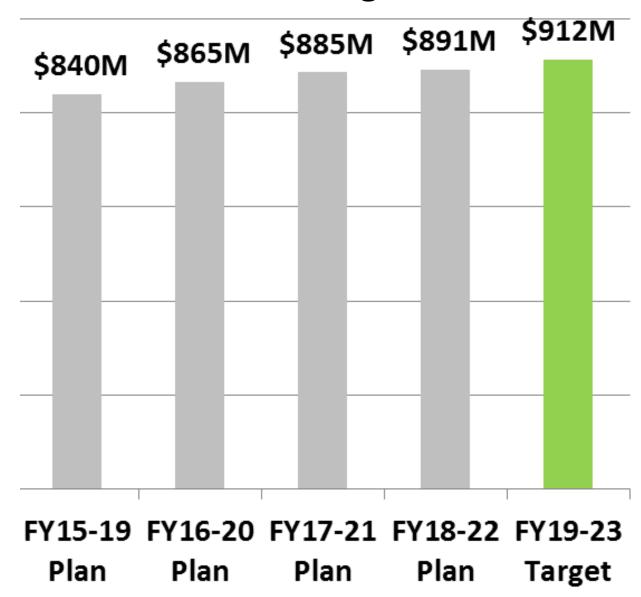
**February 6, 2019** 

#### **Martin Tower**

Managing Engineer
AW Infrastructure Management Division
O: 512-972-0144
martin.tower@austintexas.gov

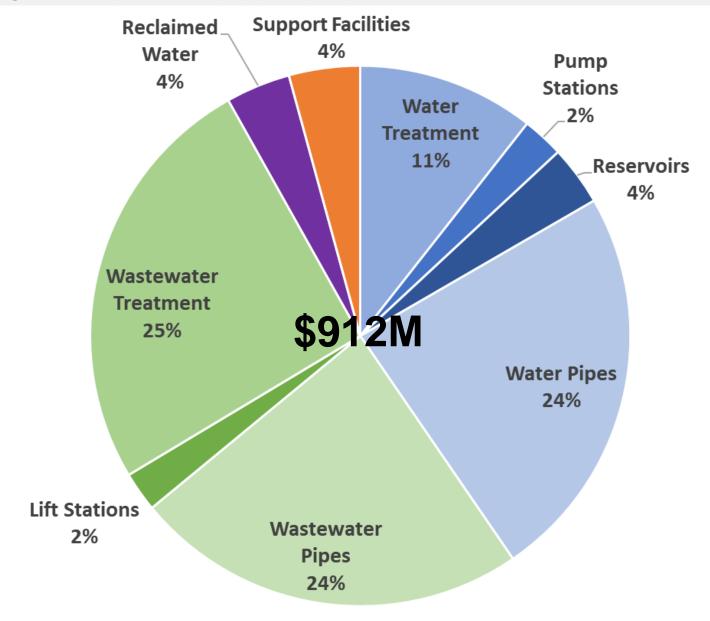


#### 5 Year CIP Plan Totals Through Time





#### 5 Year CIP Plan Allocations





## FY19-23 CIP Plan Major Projects

\$202M
\$78M
\$60M
\$41M
\$32M
\$29M
\$25M
\$20M



## **Upcoming Opportunities**

#### Oltorf Street Reclaimed Water Main Phases 1 & 2





- February 2019 RFQ
- 13,470 LF of 24" RW Pipe
- Subproject IDs 5267.041 & 5267.042



## **Upcoming Opportunities**

## Walnut Creek WWTP Headworks No.1 Replacement





- Early 2019 RFQ
- Mechanical, Electrical, I&C
- Minor Structural, Arch
- Subproject ID 3023.032



February 6, 2019

#### **Upcoming Opportunities**

#### **Advanced Metering Infrastructure**





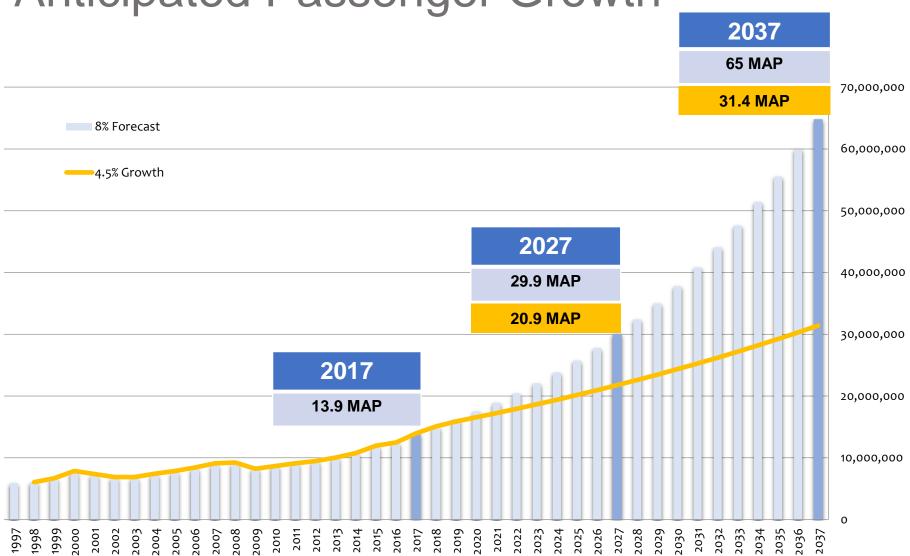
- Mid/Late 2019 RFQ
- Systems Integration
- Mechanical, Information Tech
- IT Network Hardware & Software
- Subproject ID 7265.014



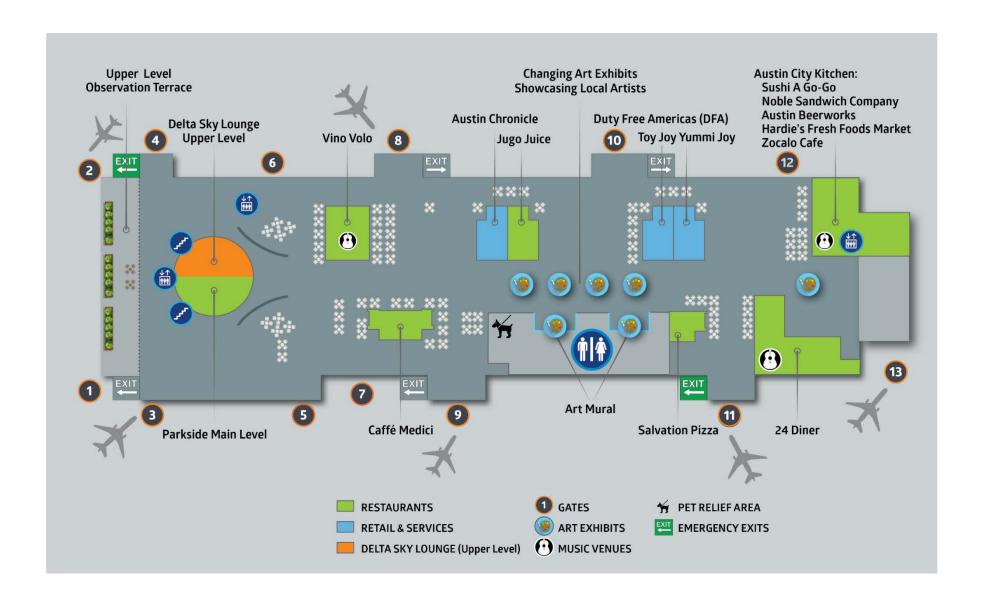




## ABIA FAA Approved Forecast & Anticipated Passenger Growth



## Terminal 9 Gate Expansion

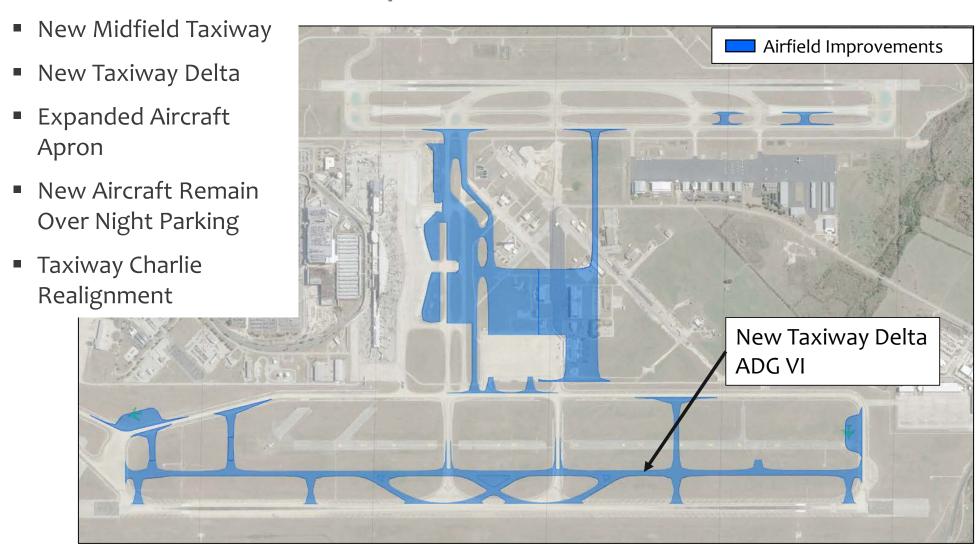


## ABIA Terminal Needs 2019-2029

- Additional ticketing space
- Additional baggage space
- Additional security space
- Upgrades to Barbara Jordan Terminal
- 20 new gates in the new midfield concourse
- 2 million square feet of new terminal and concourse space



## ABIA Airfield Improvements 2019-2029



# ABIA Landside Improvements

- 11,000 New Parking Spaces
- New Braided Interchange at Presidential Blvd/SH 71
- Provides Free Flow into and out of the airport
- Campus Roadway Improvements and Upgrades
- Expansion and Upgrades of Support Facilities
- Upgrade and Expand Electrical and Water Utilities



#### **MPD Delivery Concept/Option** MPD Plan: Time and Schedules 4-Feb-19 2021 2022 2025 Responsible 2018 2019 2020 2023 2024 Division Fiscal Year 201 Fiscal Year 2019 Fiscal Year 2020 Fiscal Year 2021 Fiscal Year 2022 Fiscal Year 2023 Fiscal Year 2024 Fiscal Year 2025 P&D **Executive Program Manager** Procurement Scope **Executive Program Management Service** Program Management P&D Program Manager Procurement Scope Scope Feasibility Schemati P&D Master Architect **Properties** Airline Technical Representative Procurement Scope T Airline Technical Advising P&D Architect and Engineer Project Teams Design Development Construction Docs P&D Construction Manager at Risk **Procurement CMR Preconstruction** Construction Airport & Airline Financial Management Consultant Procurement Scope **Financial Management** Finance Nesignates Decision Point



## OPEN FORUM



Q&A